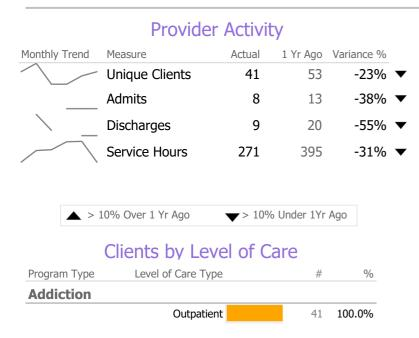
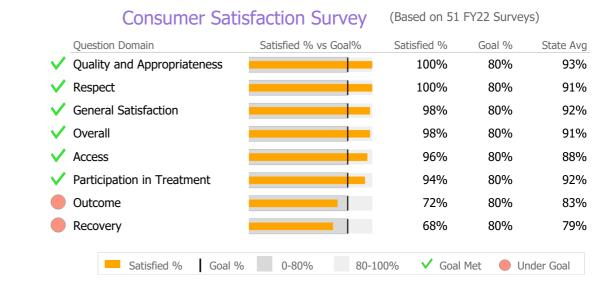
Reporting Period: July 2022 - December 2022 (Data as of Mar 20, 2023)





#### **Client Demographics** Gender Age # State Avg State Avg 10% 63% 42% 18-25 4 9% Female Male 15 38% 58% 26-34 28% 20% 11 Transgender 0% 35-44 11 28% 24% 45-54 6 15% 18% 55-64 5 13% 20% **Race** % State Avg 65+ 3 8% 9% 95% White/Caucasian 39 62% **Ethnicity** Other | 2 5% 13% % State Avg Am. Indian/Native Alaskan 1% Non-Hispanic 39 95% 69% Asian 1% Hispanic-Other 2% 8% Black/African American 17% Unknown 2% 11% Multiple Races 1% Hispanic-Cuban 0% Hawaiian/Other Pacific Islander 0% Hispanic-Mexican 1% Unknown 6% Hisp-Puerto Rican 11% Unique Clients | State Avg ▲ > 10% Over State Avg ▼ > 10% Under State Avg

#### **Substance Abuse Outpt. 947200**

Stafford Family Services

Addiction - Outpatient - Standard Outpatient

## Connecticut Dept of Mental Health and Addiction Services Program Quality Dashboard

Reporting Period: July 2022 - December 2022 (Data as of Mar 20, 2023)

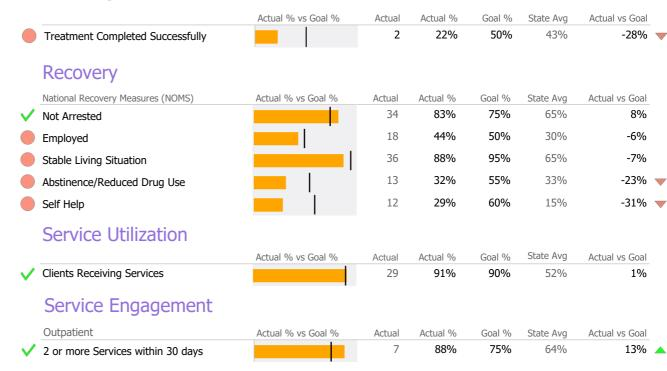
#### **Program Activity**

Measure	Actual	1 Yr Ago	Variance %	
Unique Clients	41	53	-23%	•
Admits	8	13	-38%	•
Discharges	9	20	-55%	•
Service Hours	271	395	-31%	•


# **Data Submission Quality**

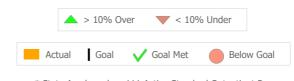
Data Entry		Actual	State Avg
✓ Valid NOMS Data		97%	90%
✓ Valid TEDS Data		96%	80%
	•		
On-Time Periodic		Actual	State Avg
✓ 6 Month Updates		38%	15%
Diagnosis		Actual	State Avg
Valid Axis I Diagnosis		100%	99%

## **Discharge Outcomes**



#### Data Submitted to DMHAS by Month





<sup>\*</sup> State Avg based on 111 Active Standard Outpatient Programs