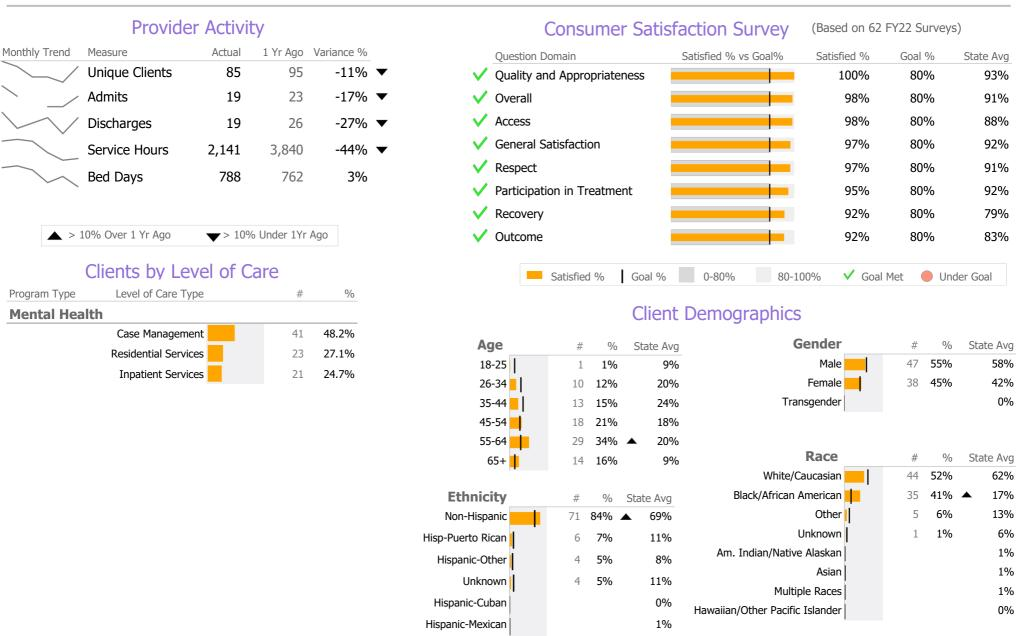
Reporting Period: July 2022 - December 2022 (Data as of Mar 20, 2023)

▲ > 10% Over State Avg

▼ > 10% Under State Avg



Unique Clients | State Avg

Homestead Apts. Residential Support

St. Vincent's Medical Center

Mental Health - Residential Services - Residential Support

Connecticut Dept of Mental Health and Addiction Services Program Quality Dashboard

Reporting Period: July 2022 - December 2022 (Data as of Mar 20, 2023)

Program Activity

Measure	Actual	1 Yr Ago	Variance %	
Unique Clients	23	26	-12%	lacktriangle
Admits	1	-		
Discharges	-	3	-100%	•
Service Hours	912	1,644	-44%	•

Data Submission Quality

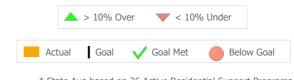
Data Entry	Actual	State Avg
✓ Valid NOMS Data	100%	100%
On-Time Periodic	Actual	State Avg
6 Month Updates	100%	96%

Discharge Outcomes

		Actual % vs Goal %	Actual	Actual %	Goal %	State Avg	Actual vs Goal
	Treatment Completed Successfully		N/A	N/A	50%	81%	N/A
	Recovery						
	National Recovery Measures (NOMS)	Actual % vs Goal %	Actual	Actual %	Goal %	State Avg	Actual vs Goal
/	Social Support		23	100%	60%	84%	40%
/	Stable Living Situation	·	23	100%	85%	95%	15% 🔺
	Employed	<u> </u>	1	4%	25%	15%	-21%
	Service Utilization						
		Actual % vs Goal %	Actual	Actual %	Goal %	State Avg	Actual vs Goal
/	Clients Receiving Services		23	100%	90%	97%	10%

Data Submitted to DMHAS by Month





^{*} State Avg based on 26 Active Residential Support Programs

Intermediate Inpatient Care Services

St. Vincent's Medical Center

Mental Health - Inpatient Services - Acute Pyschiatric - Intermediate

Connecticut Dept of Mental Health and Addiction Services Program Quality Dashboard

Reporting Period: July 2022 - December 2022 (Data as of Mar 20, 2023)

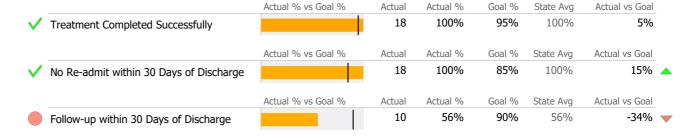
Program Activity

Measure	Actual	1 Yr Ago	Variance %	
Unique Clients	21	27	-22% ▼	,
Admits	17	23	-26% ▼	,
Discharges	18	22	-18% 🔻	,
Bed Days	788	762	3%	

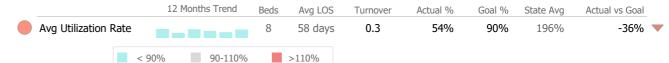
Data Submission Quality

Data Entry	Actual S	state Avg
Valid NOMS Data	N/A	NaN
On-Time Periodic	Actual	State Avg
6 Month Updates	N/A	0%
Diagnosis	Actual	State Avg
✓ Valid Axis I Diagnosis	100%	100%

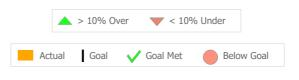
Discharge Outcomes



Bed Utilization







* State Avg based on 2 Active Acute Pyschiatric - Intermediate Programs

St. Vincent's Community Residential Support

St. Vincent's Medical Center

Mental Health - Case Management - Supportive Housing - Scattered Site

Connecticut Dept of Mental Health and Addiction Services
Program Quality Dashboard

Reporting Period: July 2022 - December 2022 (Data as of Mar 20, 2023)

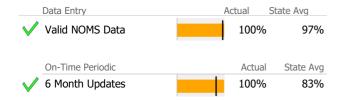
Program Activity

Measure	Actual	1 Yr Ago	Variance %
Unique Clients	41	42	-2%
Admits	1	-	
Discharges	1	1	0%
Service Hours	1,229	2,197	-44% v


Recovery

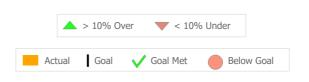
	National Recovery Measures (NOMS)	Actual % vs Goal %	Actual	Actual %	Goal %	State Avg	Actual vs Goal
V	Stable Living Situation		40	98%	85%	86%	13%
	Service Utilization						
		Actual % vs Goal %	Actual	Actual %	Goal %	State Avg	Actual vs Goal
V	Clients Receiving Services		40	100%	90%	95%	10%

Data Submission Quality



Data Submitted to DMHAS by Month





^{*} State Avg based on 110 Active Supportive Housing - Scattered Site Programs