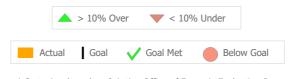


Survey Data Not Available

Program Activity

Measure	Actual	1 Yr Ago	Variance %	
Unique Clients	194	149	30%	•
Admits	127	106	20%	•
Discharges	54	91	-41%	•

	Jul	Aug	Sep	Oct	Nov	Dec	% Months Submitted
Admissions							100%
Discharges							100%
1 or more Records Submitted to DMHAS							



^{*} State Avg based on 9 Active Office of Forensic Evaluation Programs

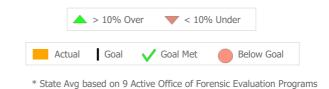
Connecticut Dept of Mental Health and Addiction Services
Program Quality Dashboard

Reporting Period: July 2022 - December 2022 (Data as of Mar 20, 2023)

Program Activity

Measure	Actual	1 Yr Ago	Variance %	
Unique Clients	8	9	-11%	•
Admits	6	9	-33%	•
Discharges	-	8	-100%	•

Date	a 30	Jul	Aug	Sep	Oct	Nov	Dy Iv	% Months Submitted
Admissions	5							67%
Discharges								0%
		1 or mo	ore Record	ls Sub	mitted to	DMHAS	5	



OFE - Bridgeport3

Office of Forensic Evaluation

Forensic MH - Forensics Community-based - Office of Forensic Evaluation

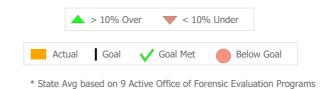
Connecticut Dept of Mental Health and Addiction Services
Program Quality Dashboard

Reporting Period: July 2022 - December 2022 (Data as of Mar 20, 2023)

Program Activity

Measure	Actual	1 Yr Ago	Variance %
Unique Clients	0		
Admits	-	-	
Discharges	-	-	

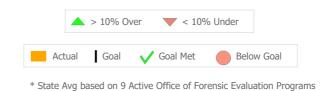
	a S	Jul			Oct	Nov	Dec	% Months Submitted
Admissions	5							0%
Discharges	6							0%
		1 or mo	ore Record	ds Sub	mitted to	DMHA	S	



Program Activity

Measure	Actual	1 Yr Ago	Variance %	
Unique Clients	288	273	5%	
Admits	105	81	30%	•
Discharges	80	77	4%	

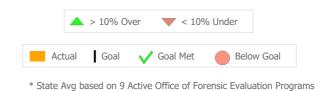
	Jul	Aug	Sep	Oct	Nov	Dec	% Months Submitted
Admissions							100%
Discharges							100%
	1 or mo						



Program Activity

Measure	Actual	1 Yr Ago	Variance %	
Unique Clients	9	12	-25%	\blacksquare
Admits	1	7	-86%	•
Discharges	4	1	300%	•





OFE - Hartford3

Office of Forensic Evaluation

Forensic MH - Forensics Community-based - Office of Forensic Evaluation


Connecticut Dept of Mental Health and Addiction Services Program Quality Dashboard

Reporting Period: July 2022 - December 2022 (Data as of Mar 20, 2023)

Program Activity

Measure	Actual	1 Yr Ago	Variance %
Unique Clients	2	2	0%
Admits	-	-	
Discharges	-	_	

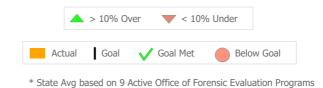
Data	Jul	Aug Sep	Oct	Nov	Dec	% Months Submitted
Admissions						0%
Discharges						0%
	1 or more	Records Sul	omitted to	DMHAS		



Program Activity

Measure	Actual	1 Yr Ago	Variance %	
Unique Clients	452	478	-5%	
Admits	38	81	-53%	•
Discharges	4	24	-83%	•

	Jul	Aug	Sep	Oct	Nov	Dec	% Months Submitted
Admissions							100%
Discharges							33%
	1 or mo	ore Record	ds Subn	nitted to	DMHAS		



Forensic MH - Forensics Community-based - Office of Forensic Evaluation


Connecticut Dept of Mental Health and Addiction Services Program Quality Dashboard

Reporting Period: July 2022 - December 2022 (Data as of Mar 20, 2023)

Program Activity

Measure	Actual	1 Yr Ago	Variance %
Unique Clients	1		
Admits	1	-	
Discharges	_	_	






Connecticut Dept of Mental Health and Addiction Services
Program Quality Dashboard

Reporting Period: July 2022 - December 2022 (Data as of Mar 20, 2023)

Program Activity

Measure	Actual	1 Yr Ago	Variance %	
Unique Clients	131	110	19%	•
Admits	99	86	15%	•
Discharges	97	81	20%	•


	Jul	Aug	Sep	Oct	Nov	Dec	% Months Submitted
Admissions							100%
Discharges							100%
	1 or mo	ore Recor	ds Subm	nitted to	DMHAS		



Program Activity

Measure	Actual	1 Yr Ago	Variance %	
Unique Clients	3	2	50%	•
Admits	3	2	50%	•
Discharges	3	1	200%	•

Dau	a	uuiii	itteu	ιU	וויוט		יו עט	IOHUH
		Jul	Aug	Sep	Oct	Nov	Dec	% Months Submitted
Admissions	5							50%
Discharges	6							50%
		1 or mo						



Forensic MH - Forensics Community-based - Office of Forensic Evaluation

Program Activity

Measure	Actual	1 Yr Ago	Variance %	
Unique Clients	0	1		lacktriangle
Admits	-	1	-100%	•
Discharges	_	_		

Date	a	Jul	Aug		Oct	Nov	Dy	% Months Submitted
Admissions	6							0%
Discharges								0%
		1 or mo	ore Record	ds Sub	omitted t	o DMHA	S	

