Satisfied %

100%

100%

(Based on 20 FY22 Surveys)

Goal %

80%

80%

State Ava

93%

92%

Reporting Period: July 2022 - December 2022 (Data as of Mar 20, 2023)

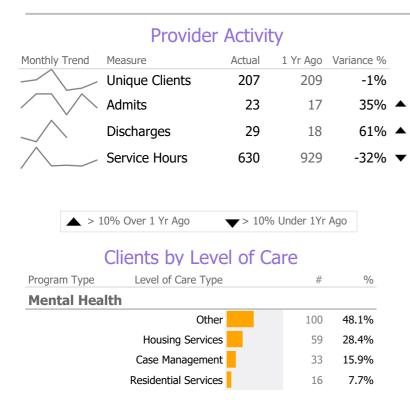
**Consumer Satisfaction Survey** 

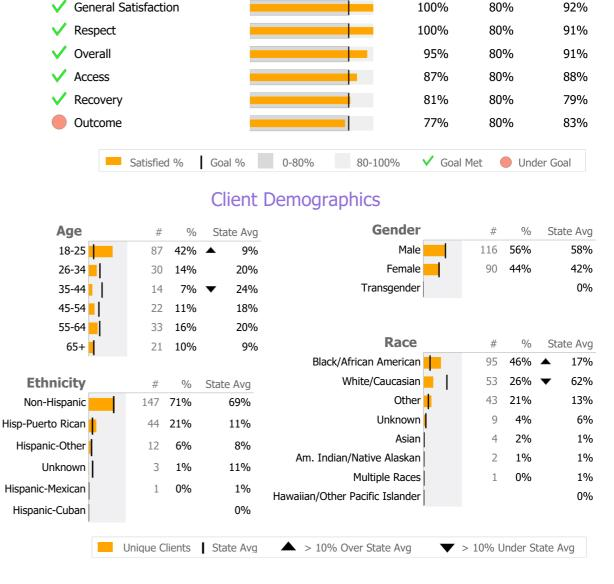
Satisfied % vs Goal%

**Ouestion Domain** 

Quality and Appropriateness

Participation in Treatment





#### **Housing Coordination 616266**

My Sisters' Place

Mental Health - Housing Services - Housing Coordination

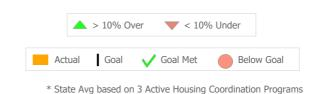
Connecticut Dept of Mental Health and Addiction Services Program Quality Dashboard

Reporting Period: July 2022 - December 2022 (Data as of Mar 20, 2023)

# **Program Activity**

Measure	Actual	1 Yr Ago	Variance %
Unique Clients	59	59	0%
Admits	-	-	
Discharges	-	-	

Data Submitted to DMHAS by Month
Jul Aug Sep Oct Nov Dec % Months Submitted Admissions 0% 0% Discharges 1 or more Records Submitted to DMHAS



#### **Mary Seymour Place 616290**

My Sisters' Place

Mental Health - Case Management - Supportive Housing - Development

# Connecticut Dept of Mental Health and Addiction Services Program Quality Dashboard

Reporting Period: July 2022 - December 2022 (Data as of Mar 20, 2023)

# **Program Activity**

Measure	Actual	1 Yr Ago	Variance %
Unique Clients	16	17	-6%
Admits	1	-	
Discharges	-	1	-100% 🔻
Service Hours	264	308	-14% 🔻

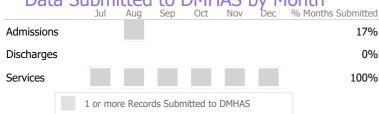
# Recovery

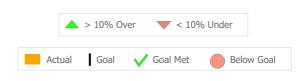


## **Data Submission Quality**

Data Entry	Actual	State Avg
✓ Valid NOMS Data	99%	99%
On-Time Periodic	Actual	State Avg
6 Month Updates	100%	84%

#### Data Submitted to DMHAS by Month





\* State Avg based on 64 Active Supportive Housing - Development Programs

Reporting Period: July 2022 - December 2022 (Data as of Mar 20, 2023)

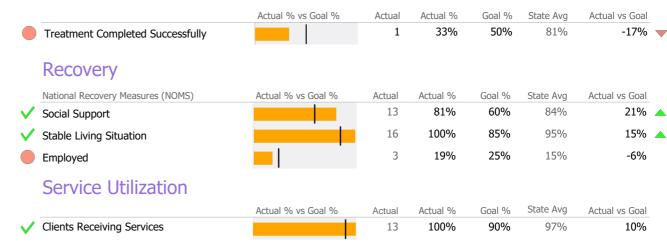
# **Program Activity**

Measure	Actual	1 Yr Ago	Variance %	
Unique Clients	16	18	-11%	lacktriangledown
Admits	1	2	-50%	•
Discharges	3	-		
Service Hours	196	309	-37%	•

# **Data Submission Quality**

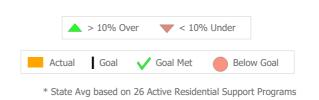
Data Entry	Actual	State Avg
Valid NOMS Data	98%	100%
On-Time Periodic	Actual	State Avg
6 Month Updates	100%	96%
Diagnosis	Actual	State Avg
✓ Valid Axis I Diagnosis	100%	94%

### Discharge Outcomes



#### Data Submitted to DMHAS by Month





#### **Shelter Project Outreach616294**

My Sisters' Place

Mental Health - Case Management - Outreach & Engagement

# Connecticut Dept of Mental Health and Addiction Services Program Quality Dashboard

Reporting Period: July 2022 - December 2022 (Data as of Mar 20, 2023)

# **Program Activity**

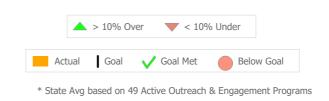
Measure	Actual	1 Yr Ago	Variance %	
Unique Clients	13	15	-13% 🔻	
Admits	-	2	-100% 🔻	
Discharges	-	2	-100% 🔻	
Service Hours	-	74	-100% 🔻	

#### Service Engagement

Homeless Outreach	Actual % vs Goal %	Actual	Actual %	Goal %	State Avg	Actual vs Goal
at least 1 Service within 180 days		0	0%	50%	93%	-50%

Data Submitted to DMHAS by Month





Reporting Period: July 2022 - December 2022 (Data as of Mar 20, 2023)

Mental Health - Case Management - Supportive Housing - Development

# **Program Activity**

Measure	Actual	1 Yr Ago	Variance %
Unique Clients	15	15	0%
Admits	2	2	0%
Discharges	2	3	-33% ▼
Service Hours	171	238	-28% 🔻

# Recovery

	National Recovery Measures (NOMS)	Actual % vs Goal %	Actual	Actual %	Goal %	State Avg	Actual vs Goal	
<b>V</b>	Stable Living Situation		15	100%	85%	96%	15%	•
	Service Utilization							
		Actual % vs Goal %	Actual	Actual %	Goal %	State Avg	Actual vs Goal	
	Clients Receiving Services		13	100%	90%	96%	10%	

#### **Data Submission Quality**

Data Entry	Actual	State Avg
✓ Valid NOMS Data	100%	6 99%
On-Time Periodic	Actua	al State Avg
6 Month Updates	100%	6 84%

#### Data Submitted to DMHAS by Month





\* State Avg based on 64 Active Supportive Housing – Development Programs

Reporting Period: July 2022 - December 2022 (Data as of Mar 20, 2023)

## **Program Activity**

Measure	Actual	1 Yr Ago	Variance %	
Unique Clients	100	100	0%	
Admits	19	11	73%	•
Discharges	24	12	100%	•
Service Hours	-	_		

Data Submitted to DMHAS by Month % Months Submitted Admissions 100% Discharges 67% Services 0%



