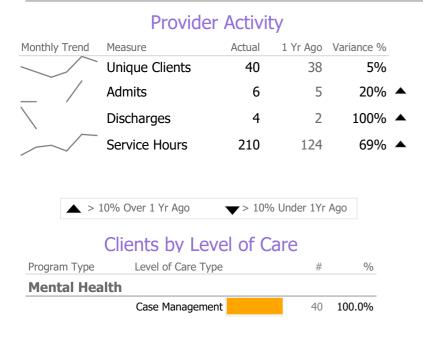
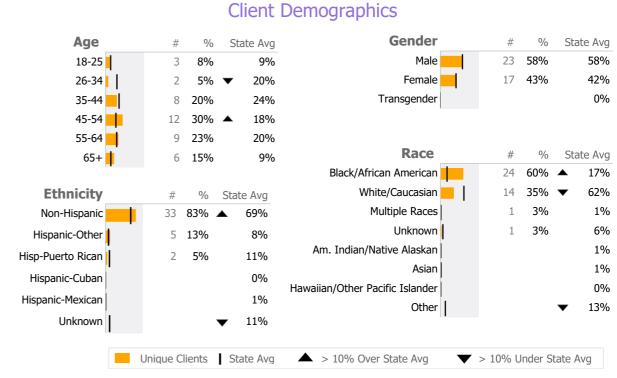
Reporting Period: July 2022 - December 2022 (Data as of Mar 20, 2023)





Survey Data Not Available

Leeway Canterbury Gardens

Leeway Inc.

Mental Health - Case Management - Supportive Housing - Development

Connecticut Dept of Mental Health and Addiction Services Program Quality Dashboard

Reporting Period: July 2022 - December 2022 (Data as of Mar 20, 2023)

Program Activity

Measure	Actual	1 Yr Ago	Variance %
Unique Clients	10	10	0%
Admits	1	-	
Discharges	-	-	
Service Hours	2	14	-85% ▼

Recovery

National Recovery Measures (NOMS)	Actual % vs Goal %	Actual	Actual %	Goal %	State Avg	Actual vs Goal
Stable Living Situation		2	20%	85%	96%	-65%

Service Utilization

	Actual % vs Goal %	Actual	Actual %	Goal %	State Avg	Actual vs Goal
Clients Receiving Services		4	40%	90%	96%	-50%

Data Submission Quality

Data Entry	Actual	State Avg
Valid NOMS Data	80%	99%
On-Time Periodic	Actual	State Avg
6 Month Updates	0%	84%





Leeway Putnam

Leeway Inc.

Mental Health - Case Management - Supportive Housing - Development

Connecticut Dept of Mental Health and Addiction Services Program Quality Dashboard

Reporting Period: July 2022 - December 2022 (Data as of Mar 20, 2023)

Program Activity

Measure	Actual	1 Yr Ago	Variance %	
Unique Clients	19	18	6%	
Admits	3	3	0%	
Discharges	2	1	100% 🔺	
Service Hours	180	79	127% 🔺	

Recovery

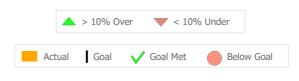
Clients Receiving Services		16	94%	90%	96%	4%
	Actual % vs Goal %	Actual	Actual %	Goal %	State Avg	Actual vs Goal
Service Utilization						
Stable Living Situation		16	84%	85%	96%	-1%
National Recovery Measures (NOMS)	Actual % vs Goal %	Actual	Actual %	Goal %	State Avg	Actual vs Goal

Data Submission Quality

Data Entry	Actual	State Avg
Valid NOMS Data	96%	99%
On-Time Periodic	Actua	I State Avg
6 Month Updates	29%	84%

Data Submitted to DMHAS by Month





* State Avg based on 64 Active Supportive Housing – Development Programs

Leeway Scattered Sites

Leeway Inc.

Mental Health - Case Management - Supportive Housing - Scattered Site

Connecticut Dept of Mental Health and Addiction Services
Program Quality Dashboard

Reporting Period: July 2022 - December 2022 (Data as of Mar 20, 2023)

Program Activity

Measure	Actual	1 Yr Ago	Variance %	
Unique Clients	5	5	0%	
Admits	-	1	-100%	•
Discharges	-	-		
Service Hours	3	10	-67%	•

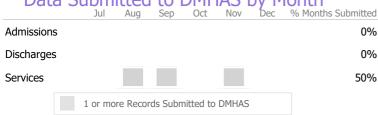
Recovery

National Recovery Measures (NOMS)	Actual % vs Goal %	Actual	Actual %	Goal %	State Avg	Actual vs Goal
Stable Living Situation		2	40%	85%	86%	-45%
Service Utilization						
	Actual % vs Goal %	Actual	Actual %	Goal %	State Avg	Actual vs Goal
Clients Receiving Services		4	80%	90%	95%	-10%

Data Submission Quality

Data Entry	Actual	State Avg
Valid NOMS Data	80	97%
On-Time Periodic	Act	tual State Avg
6 Month Updates	20	0% 83%

Data Submitted to DMHAS by Month





* State Avg based on 110 Active Supportive Housing - Scattered Site Programs

Leeway Welton 552

Leeway Inc.

Mental Health - Case Management - Supportive Housing - Development

Connecticut Dept of Mental Health and Addiction Services Program Quality Dashboard

Reporting Period: July 2022 - December 2022 (Data as of Mar 20, 2023)

Program Activity

Measure	Actual	1 Yr Ago	Variance %	
Unique Clients	6	6	0%	
Admits	2	1	100%	•
Discharges	2	1	100%	•
Service Hours	24	21	19%	•


Recovery

/	Clients Receiving Services		4	100%	90%	96%	10%	
		Actual % vs Goal %	Actual	Actual %	Goal %	State Avg	Actual vs Goal	
	Service Utilization							
V	Stable Living Situation		6	100%	85%	96%	15%	_
	National Recovery Measures (NOMS)	Actual % vs Goal %	Actual	Actual %	Goal %	State Avg	Actual vs Goal	

Data Submission Quality

Data Entry	Actual Stat	e Avg
✓ Valid NOMS Data	100%	99%
On-Time Periodic	Actual S	State Avg
6 Month Updates	100%	84%

Data Submitted to DMHAS by Month





* State Avg based on 64 Active Supportive Housing - Development Programs