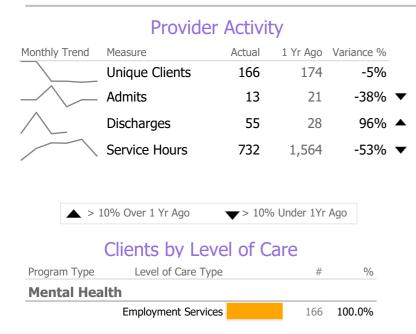
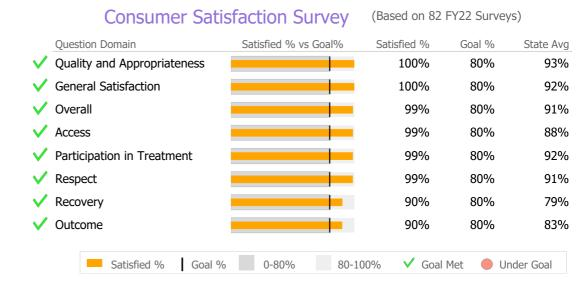
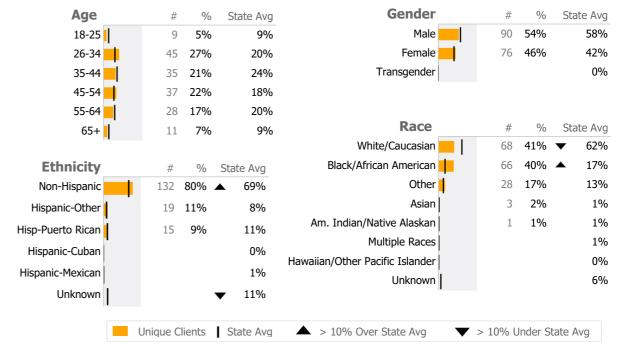
Reporting Period: July 2022 - December 2022 (Data as of Mar 20, 2023)





Client Demographics



Peer Mentor Program 111-280

Kennedy Collective Inc.

Mental Health - Employment Services - Employment Services

Connecticut Dept of Mental Health and Addiction Services Program Quality Dashboard

Reporting Period: July 2022 - December 2022 (Data as of Mar 20, 2023)

Program Activity

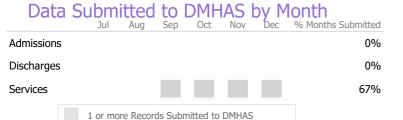
Measure	Actual	1 Yr Ago	Variance %
Unique Clients	16	17	-6%
Admits	-	-	
Discharges	-	1	-100% ▼
Service Hours	121	139	-13% 🔻

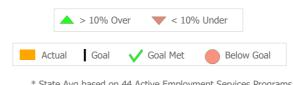
Recovery

	•							
	National Recovery Measures (NOMS)	Actual % vs Goal %	Actual	Actual %	Goal %	State Avg	Actual vs Goal	
/	Employed		9	56%	35%	48%	21%	_
	Service Utilization							
		Actual % vs Goal %	Actual	Actual %	Goal %	State Avg	Actual vs Goal	
	Clients Receiving Services		9	56%	90%	92%	-34%	

Data Submission Quality

Data Entry	Actual State Avg
Valid NOMS Data	N/A 92%
On-Time Periodic	Actual State Avg
6 Month Updates	0% 79%





Work Services - Bridgeport

Kennedy Collective Inc.

Mental Health - Employment Services - Employment Services

Connecticut Dept of Mental Health and Addiction Services Program Quality Dashboard

Reporting Period: July 2022 - December 2022 (Data as of Mar 20, 2023)

Program Activity

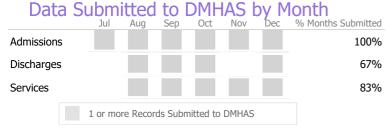
Measure	Actual	1 Yr Ago	Variance %	
Unique Clients	117	103	14%	•
Admits	13	15	-13%	•
Discharges	11	11	0%	
Service Hours	601	839	-28%	•

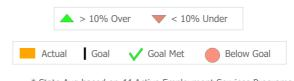
Recovery



Data Submission Quality

Data Entry	Actual State Avg		
✓ Valid NOMS Data	100%	92%	
On-Time Periodic	Actual	State Avg	
6 Month Updates	1%	79%	





* State Avg based on 44 Active Employment Services Programs