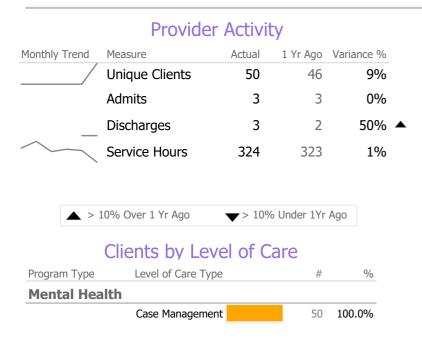
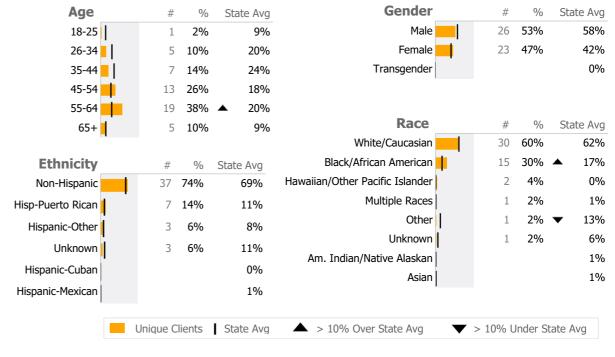
Connecticut Dept of Mental Health and Addiction Services
Provider Quality Dashboard

Reporting Period: July 2022 - December 2022 (Data as of Mar 20, 2023)





Client Demographics



Next Step Dev Fair St126550

Homes with Hope (formerly Interfaith Housing)

Mental Health - Case Management - Supportive Housing - Development

Connecticut Dept of Mental Health and Addiction Services Program Quality Dashboard

Reporting Period: July 2022 - December 2022 (Data as of Mar 20, 2023)

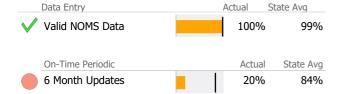
Program Activity

Measure	Actual	1 Yr Ago	Variance %	
Unique Clients	11	10	10%	
Admits	-	1	-100%	•
Discharges	1	1	0%	
Service Hours	6	57	-90%	•

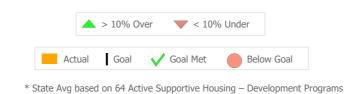
Recovery

	National Recovery Measures (NOMS)	Actual % vs Goal %	Actual	Actual %	Goal %	State Avg	Actual vs Goal
V	Stable Living Situation		11	100%	85%	96%	15%
	Service Utilization						
		Actual % vs Goal %	Actual	Actual %	Goal %	State Avg	Actual vs Goal
	Clients Receiving Services		8	80%	90%	96%	-10%

Data Submission Quality







Next Step Dev. Hales Court, Westport

Homes with Hope (formerly Interfaith Housing)

Mental Health - Case Management - Supportive Housing - Development

Connecticut Dept of Mental Health and Addiction Services
Program Quality Dashboard

Goal %

State Avg

Actual vs Goal

Reporting Period: July 2022 - December 2022 (Data as of Mar 20, 2023)

Actual %

Program Activity

Measure	Actual	1 Yr Ago	Variance %
Unique Clients	11	11	0%
Admits	-	-	
Discharges	-	-	
Service Hours	110	90	23% 🔺

Recovery

National Recovery Measures (NOMS)

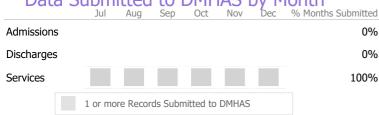
Stable Living Situation		11	100%	85%	96%	15%
Service Utilization						
	Actual % vs Goal %	Actual	Actual %	Goal %	State Avg	Actual vs Goal
✓ Clients Receiving Services		11	100%	90%	96%	10%

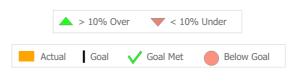
Actual % vs Goal %

Data Submission Quality

Data Entry	Actual	State Avg
✓ Valid NOMS Data	100%	% 99%
On-Time Periodic	Actua	al State Avg
6 Month Updates	91%	% 84%

Data Submitted to DMHAS by Month





* State Avg based on 64 Active Supportive Housing - Development Programs

Next Steps SupportiveHsg126551

Homes with Hope (formerly Interfaith Housing)

Mental Health - Case Management - Supportive Housing - Development

Connecticut Dept of Mental Health and Addiction Services Program Quality Dashboard

Reporting Period: July 2022 - December 2022 (Data as of Mar 20, 2023)

Program Activity

Measure	Actual	1 Yr Ago	Variance %
Unique Clients	6	6	0%
Admits	1	-	
Discharges	1	-	
Service Hours	25	32	-19% v

Recovery

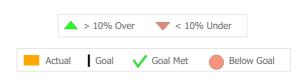
	National Recovery Measures (NOMS)	Actual % vs Goal %	Actual	Actual %	Goal %	State Avg	Actual vs Goal
V	Stable Living Situation		6	100%	85%	96%	15%
	Service Utilization						
		Actual % vs Goal %	Actual	Actual %	Goal %	State Avg	Actual vs Goal
/	Clients Receiving Services		5	100%	90%	96%	10%

Data Submission Quality

Data Entry	Actual	State Avg
✓ Valid NOMS Data	100%	6 99%
On-Time Periodic	Actua	al State Avg
6 Month Updates	100%	6 84%

Data Submitted to DMHAS by Month





* State Avg based on 64 Active Supportive Housing - Development Programs

ODFC 0285

Homes with Hope (formerly Interfaith Housing)

Mental Health - Case Management - Supportive Housing - Scattered Site

Connecticut Dept of Mental Health and Addiction Services
Program Quality Dashboard

Reporting Period: July 2022 - December 2022 (Data as of Mar 20, 2023)

Program Activity

Measure	Actual	1 Yr Ago	Variance %
Unique Clients	0		
Admits	-	-	
Discharges	-	-	
Service Hours	_	_	

Recovery

National Recovery Measures (NOMS)	Actual % vs Goal %	Actual	Actual %	Goal %	State Avg	Actual vs Goal	
Stable Living Situation		N/A	N/A	85%	86%	-85%	
Service Utilization							

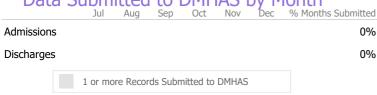
Service Utilization

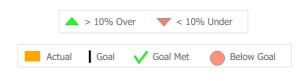
	Actual % vs Goal %	Actual	Actual %	Goal %	State Avg	Actual vs Goal
Clients Receiving Services		N/A	N/A	90%	95%	N/A

Data Submission Quality

Data Entry	Act	ual S	State Avg
Valid NOMS Data		N/A	97%
On-Time Periodic		Actual	State Avg
6 Month Updates		N/A	83%

Data Submitted to DMHAS by Month





^{*} State Avg based on 110 Active Supportive Housing – Scattered Site Programs

Permanent Supportive Housing

Homes with Hope (formerly Interfaith Housing)

Mental Health - Case Management - Supportive Housing - Scattered Site

Connecticut Dept of Mental Health and Addiction Services
Program Quality Dashboard

Goal %

State Ava

Actual vs Goal

Reporting Period: July 2022 - December 2022 (Data as of Mar 20, 2023)

Actual %

Program Activity

Measure	Actual	1 Yr Ago	Variance %	
Unique Clients	23	20	15% 🔺	
Admits	2	2	0%	
Discharges	1	1	0%	
Service Hours	183	145	26% 🔺	

R	Δ	_	\cap	۱/	۵	n	,
17	L	C	U	V	C	1)	1

National Recovery Measures (NOMS)


	11440141110001017 110404100 (110110)	7 totalai 70 10 00ai 70	, , , , , , , , , , , , , , , , , , , ,	7100001 70	000.70	014107119	7100001 10 0001
V	Stable Living Situation		21	91%	85%	86%	6%
	Service Utilization						
		Actual % vs Goal %	Actual	Actual %	Goal %	State Avg	Actual vs Goal
V	Clients Receiving Services		21	95%	90%	95%	5%

Actual % vs Goal %

Data Submission Quality

Data Entry	Actual	State Avg
✓ Valid NOMS Data	97%	97%
On-Time Periodic	Actua	l State Avg
6 Month Updates	95%	83%

Data Submitted to DMHAS by Month





* State Avg based on 110 Active Supportive Housing – Scattered Site Programs