Multiple Races

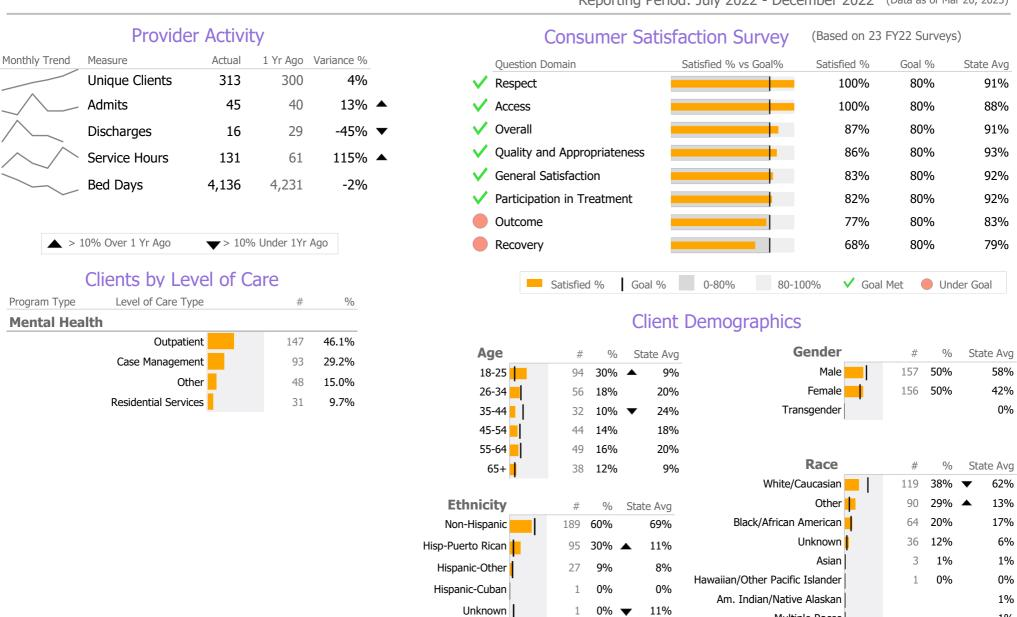
▲ > 10% Over State Avg

1%

Unique Clients State Avg

1%

▼ > 10% Under State Avg



Hispanic-Mexican

Eli's Retreat 610242

Hartford Hospital

Mental Health - Residential Services - MH Intensive Res. Rehabilitation

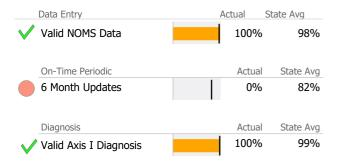
Connecticut Dept of Mental Health and Addiction Services Program Quality Dashboard

Reporting Period: July 2022 - December 2022 (Data as of Mar 20, 2023)

Program Activity

| Measure | Actual | 1 Yr Ago | Variance % | |
|----------------|--------|----------|------------|---|
| Unique Clients | 9 | 13 | -31% | • |
| Admits | 2 | 6 | -67% | • |
| Discharges | 5 | 7 | -29% | • |
| Bed Days | 897 | 1,032 | -13% | • |

Data Submission Quality



Discharge Outcomes



Bed Utilization



Data Submitted to DMHAS by Month



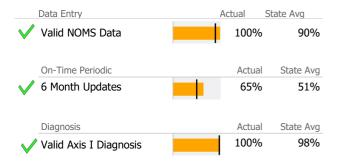


* State Avg based on 33 Active MH Intensive Res. Rehabilitation Programs

Program Activity

| Measure | Actual | 1 Yr Ago | Variance % | |
|----------------|--------|----------|------------|---|
| Unique Clients | 147 | 158 | -7% | |
| Admits | 7 | 5 | 40% | • |
| Discharges | 1 | 11 | -91% | • |
| Service Hours | _ | _ | | |

Data Submission Quality

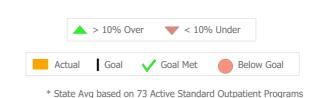


Discharge Outcomes



Data Submitted to DMHAS by Month





Program Activity

| Measure | Actual | 1 Yr Ago | variance % |
|----------------|--------|----------|------------|
| Unique Clients | 0 | | |
| Admits | - | - | |
| Discharges | - | - | |
| Service Hours | - | - | |

Data Submission Quality

| Data Entry | Actual | State Avg |
|------------------|--------|-------------|
| Valid NOMS Data | N/A | 90% |
| On-Time Periodic | Actua | l State Avg |
| 6 Month Updates | N/A | 51% |

Discharge Outcomes



Data Submitted to DMHAS by Month





^{*} State Avg based on 73 Active Standard Outpatient Programs

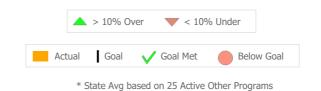
Connecticut Dept of Mental Health and Addiction Services Program Quality Dashboard

Reporting Period: July 2022 - December 2022 (Data as of Mar 20, 2023)

Program Activity

| Measure | Actual | 1 Yr Ago | Variance % | |
|----------------|--------|----------|------------|---|
| Unique Clients | 48 | 50 | -4% | |
| Admits | - | 1 | -100% | • |
| Discharges | 1 | 2 | -50% | • |





Mental Health - Residential Services - MH Intensive Res. Rehabilitation

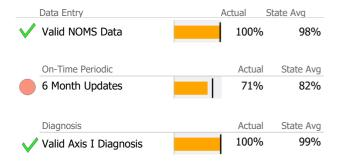
Connecticut Dept of Mental Health and Addiction Services Program Quality Dashboard

Reporting Period: July 2022 - December 2022 (Data as of Mar 20, 2023)

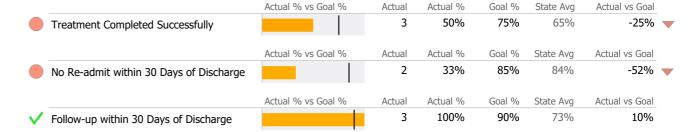
Program Activity

| Measure | Actual | 1 Yr Ago | Variance % | |
|----------------|--------|----------|------------|---|
| Unique Clients | 24 | 21 | 14% | • |
| Admits | 6 | 4 | 50% | • |
| Discharges | 6 | 5 | 20% | • |
| Bed Days | 3,239 | 3,199 | 1% | |

Data Submission Quality



Discharge Outcomes

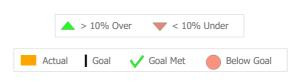


Bed Utilization









^{*} State Avg based on 33 Active MH Intensive Res. Rehabilitation Programs

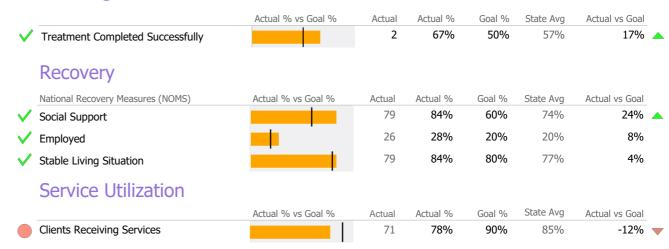
Program Activity

| Measure | Actual | 1 Yr Ago | Variance % | |
|----------------|--------|----------|------------|---|
| Unique Clients | 93 | 65 | 43% | • |
| Admits | 30 | 24 | 25% | • |
| Discharges | 3 | 4 | -25% | • |
| Service Hours | 131 | 61 | 115% | • |

Data Submission Quality

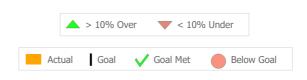
| Data Entry | Actual | State Avg |
|-------------------|--------|--------------|
| ✓ Valid NOMS Data | 99% | % 95% |
| On-Time Periodic | Actu | al State Avg |
| 6 Month Updates | 09 | 64% |

Discharge Outcomes



Data Submitted to DMHAS by Month





^{*} State Avg based on 31 Active Standard Case Management Programs