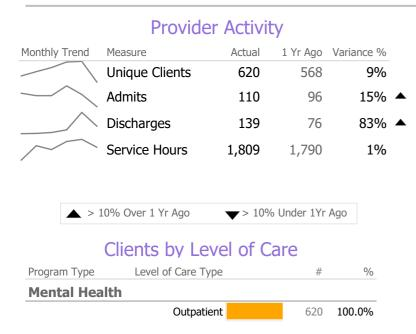
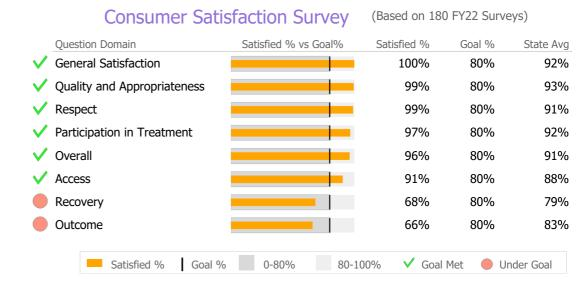
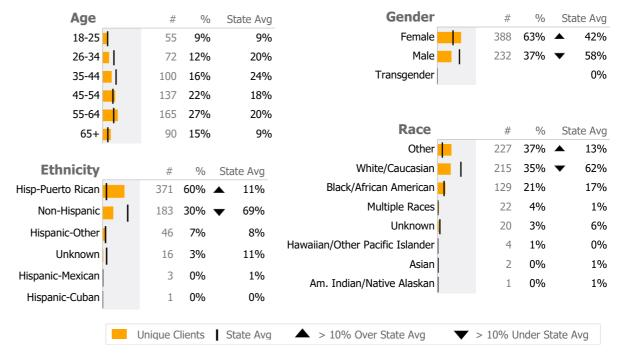
Reporting Period: July 2022 - December 2022 (Data as of Mar 20, 2023)





# Client Demographics



#### **Mental Health Outpatient608210**

Hartford Behavioral Health

Mental Health - Outpatient - Standard Outpatient

#### Connecticut Dept of Mental Health and Addiction Services Program Quality Dashboard

Reporting Period: July 2022 - December 2022 (Data as of Mar 20, 2023)

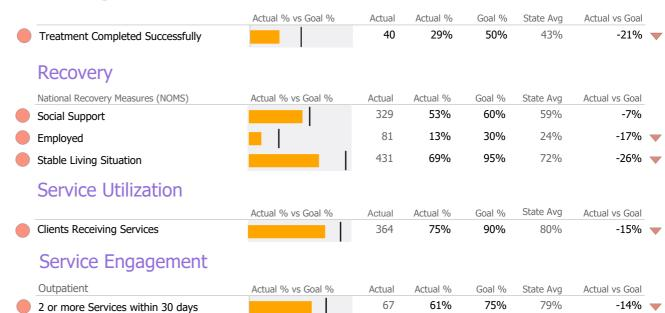
### **Program Activity**

Measure	Actual	1 Yr Ago	Variance %	
Unique Clients	620	568	9%	
Admits	110	96	15%	•
Discharges	139	76	83%	•
Service Hours	1 809	1 790	1%	


## **Data Submission Quality**

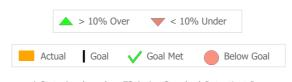
Data Entry	Actual	State Avg
Valid NOMS Data	76%	90%
On-Time Periodic	Actual	State Avg
6 Month Updates	46%	51%
Diagnosis	Actual	State Avg
✓ Valid Axis I Diagnosis	100%	98%

### **Discharge Outcomes**



Data Submitted to DMHAS by Month





<sup>\*</sup> State Avg based on 73 Active Standard Outpatient Programs