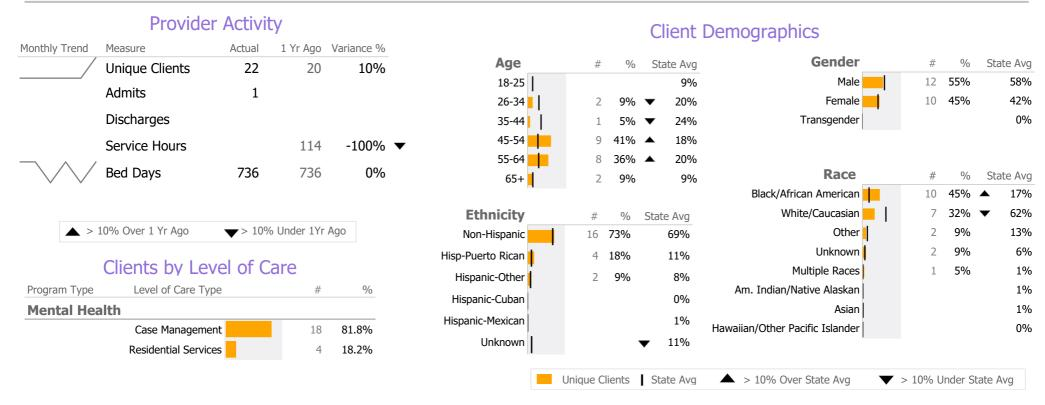
Reporting Period: July 2022 - December 2022 (Data as of Mar 20, 2023)



Survey Data Not Available

2022 PSH

Hands on Hartford

Mental Health - Case Management - Supportive Housing - Scattered Site

Connecticut Dept of Mental Health and Addiction Services Program Quality Dashboard

Reporting Period: July 2022 - December 2022 (Data as of Mar 20, 2023)

Program Activity

Measure	Actual	1 Yr Ago	Variance %
Unique Clients	2		
Admits	1	-	
Discharges	-	-	
Service Hours	_	_	

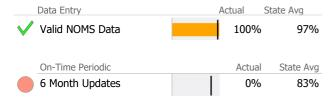
Recovery

	National Recovery Measures (NOMS)	Actual % vs Goal %	Actual	Actual %	Goal %	State Avg	Actual vs Goal	
/	Stable Living Situation		2	100%	85%	86%	15%	<u> </u>

Service Utilization

	Actual % vs Goal %	Actual	Actual %	Goal %	State Avg	Actual vs Goal	
Clients Receiving Services		0	0%	90%	95%	N/A	

Data Submission Quality







* State Avg based on 110 Active Supportive Housing - Scattered Site Programs

Next Step Supportive Hsg605551

Hands on Hartford

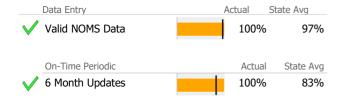
Mental Health - Case Management - Supportive Housing - Scattered Site

Connecticut Dept of Mental Health and Addiction Services
Program Quality Dashboard

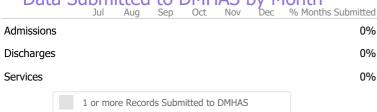
Reporting Period: July 2022 - December 2022 (Data as of Mar 20, 2023)

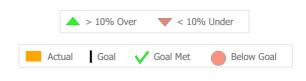
Program Activity Recovery National Recovery Measures (NOMS) Actual % vs Goal % Actual % Goal % State Avg Actual vs Goal Actual Measure 1 Yr Ago Variance % 5 100% 85% 86% 15% Stable Living Situation 5 **Unique Clients** 0% Service Utilization Admits Discharges State Ava Actual % vs Goal % Actual Actual % Goal % Actual vs Goal Clients Receiving Services 20% 90% 95% -70% 🔻 Service Hours 38 -100%

Data Submission Quality



Data Submitted to DMHAS by Month





^{*} State Avg based on 110 Active Supportive Housing – Scattered Site Programs

Reporting Period: July 2022 - December 2022 (Data as of Mar 20, 2023)

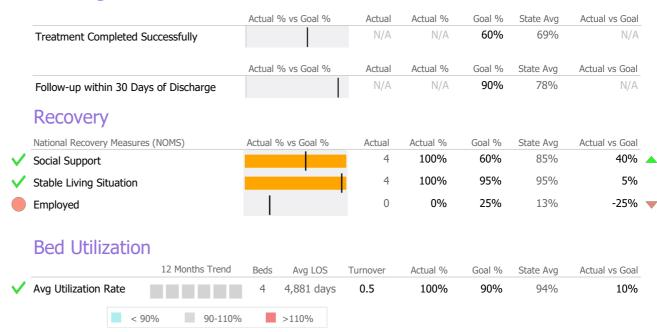
Program Activity

Measure	Actual	1 Yr Ago	Variance %
Unique Clients	4	4	0%
Admits	-	-	
Discharges	-	-	
Bed Days	736	736	0%

Data Submission Quality

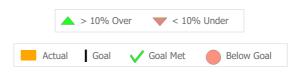


Discharge Outcomes



Data Submitted to DMHAS by Month





^{*} State Avg based on 82 Active Supervised Apartments Programs

Social Innovation Funded

Hands on Hartford

Mental Health - Case Management - Supportive Housing - Scattered Site

Connecticut Dept of Mental Health and Addiction Services
Program Quality Dashboard

Reporting Period: July 2022 - December 2022 (Data as of Mar 20, 2023)

0%

90%

95%

N/A 🔻

Program Activity

Measure	Actual	1 Yr Ago	Variance %
Unique Clients	11	11	0%
Admits	-	-	
Discharges	-	-	
Service Hours	-	76	-100% 🔻

Recovery

Clients Receiving Services

National Recovery Measures (NOMS)	Actual % vs Goal %	Actual	Actual %	Goal %	State Avg	Actual vs Goal
Stable Living Situation		8	73%	85%	86%	-12% 🔻
Service Utilization						
	Actual % vs Goal %	Actual	Actual %	Goal %	State Avg	Actual vs Goal

0

Data Submission Quality

Data Entry	Actual	State Avg
✓ Valid NOMS Data	1009	% 97%
On-Time Periodic	Actu	al State Avg
6 Month Updates	739	% 83%

Data Submitted to DMHAS by Month





^{*} State Avg based on 110 Active Supportive Housing – Scattered Site Programs