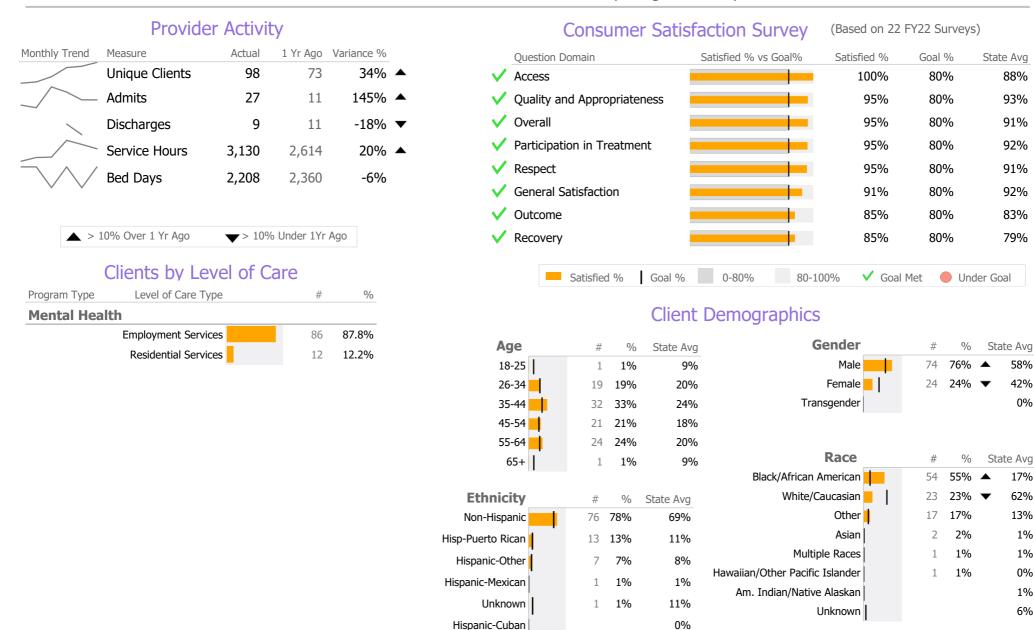
Reporting Period: July 2022 - December 2022 (Data as of Mar 20, 2023)

▲ > 10% Over State Avg

▼ > 10% Under State Avg



Unique Clients State Avg

165 Ocean Tr.SupvApts 109-250

Goodwill of Western and Northern CT Inc.

Mental Health - Residential Services - Supervised Apartments

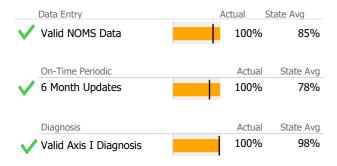
Connecticut Dept of Mental Health and Addiction Services Program Quality Dashboard

Reporting Period: July 2022 - December 2022 (Data as of Mar 20, 2023)

Program Activity

Measure	Actual	1 Yr Ago	Variance %	
Unique Clients	5	5	0%	
Admits	-	1	-100%	•
Discharges	-	-		
Bed Days	920	888	4%	

Data Submission Quality



Discharge Outcomes

		Actual % vs Goal %	Actual	Actual %	Goal %	State Avg	Actual vs Goal
	Treatment Completed Successfully		N/A	N/A	60%	69%	N/A
		Actual % vs Goal %	Actual	Actual %	Goal %	State Avg	Actual vs Goal
	Follow-up within 30 Days of Discharge		N/A	N/A	90%	78%	N/A
	Recovery						
	National Recovery Measures (NOMS)	Actual % vs Goal %	Actual	Actual %	Goal %	State Avg	Actual vs Goal
V	Stable Living Situation		5	100%	95%	95%	5%
V	Social Support		3	60%	60%	85%	0%
	Employed		0	0%	25%	13%	-25%
	Bed Utilization 12 Months Trend	Rodo Ava LOS	Turnovor	Actual 0/	Cool W	State Ava	Actual va Cool
. ,		Beds Avg LOS	Turnover	Actual %	Goal %	State Avg	Actual vs Goal
V	Avg Utilization Rate	5 2,887 days	0.5	100%	90%	94%	10%
	< 90% 90-110%	>110%					





^{*} State Avg based on 82 Active Supervised Apartments Programs

ABI/TBI Manchester House109165

Goodwill of Western and Northern CT Inc.

Mental Health - Residential Services - Group Home

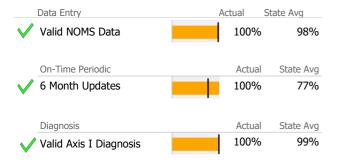
Connecticut Dept of Mental Health and Addiction Services Program Quality Dashboard

Reporting Period: July 2022 - December 2022 (Data as of Mar 20, 2023)

Program Activity

Measure	Actual	1 Yr Ago	Variance %
Unique Clients	2	2	0%
Admits	-	-	
Discharges	-	-	
Bed Days	368	368	0%

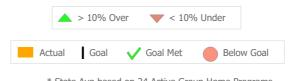
Data Submission Quality



Discharge Outcomes

		Actual % vs Goal %	Actual	Actual %	Goal %	State Avg	Actual vs Goal
	Treatment Completed Successfully		N/A	N/A	80%	62%	N/A
		Actual % vs Goal %	Actual	Actual %	Goal %	State Avg	Actual vs Goal
	No Re-admit within 30 Days of Discharge		N/A	N/A	85%	91%	N/A
		Actual % vs Goal %	Actual	Actual %	Goal %	State Avg	Actual vs Goal
	Follow-up within 30 Days of Discharge		N/A	N/A	90%	76%	N/A
	Recovery						
	National Recovery Measures (NOMS)	Actual % vs Goal %	Actual	Actual %	Goal %	State Avg	Actual vs Goal
/	Social Support		2	100%	60%	86%	40%
/	Stable Living Situation		2	100%	90%	98%	10%
	Bed Utilization						
	12 Months Trend	Beds Avg LOS	Turnover	Actual %	Goal %	State Avg	Actual vs Goal
/	Avg Utilization Rate	2 4,548 days	0.5	100%	90%	88%	10%
	< 90% 90-110%	√o >110%					





^{*} State Avg based on 24 Active Group Home Programs

Cheshire House-Marion Rd109165

Goodwill of Western and Northern CT Inc.

Mental Health - Residential Services - Group Home

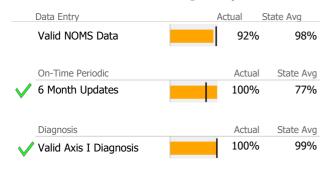
Connecticut Dept of Mental Health and Addiction Services Program Quality Dashboard

Reporting Period: July 2022 - December 2022 (Data as of Mar 20, 2023)

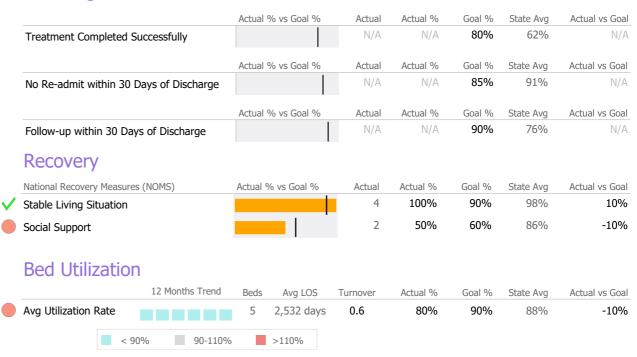
Program Activity

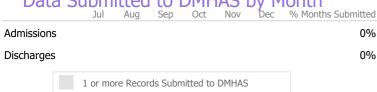
Measure	Actual	1 Yr Ago	Variance %	
Unique Clients	4	5	-20%	•
Admits	-	-		
Discharges	-	-		
Bed Days	736	920	-20%	•

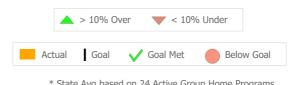
Data Submission Quality



Discharge Outcomes







^{*} State Avg based on 24 Active Group Home Programs

Employment Services Hartford

Goodwill of Western and Northern CT Inc.

Mental Health - Employment Services - Employment Services

Connecticut Dept of Mental Health and Addiction Services Program Quality Dashboard

Reporting Period: July 2022 - December 2022 (Data as of Mar 20, 2023)

Program Activity

Measure	Actual	1 Yr Ago	Variance %
Unique Clients	23		
Admits	23	-	
Discharges	-	-	
Service Hours	547	_	

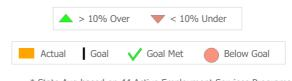
Re	eco	ve	ry
			•

1	Clients Receiving Services		22	96%	90%	92%	6%
		Actual % vs Goal %	Actual	Actual %	Goal %	State Avg	Actual vs Goal
	Service Utilization						
	Employed		7	30%	35%	48%	-5%
	National Recovery Measures (NOMS)	Actual % vs Goal %	Actual	Actual %	Goal %	State Avg	Actual vs Goal

Data Submission Quality

Data Entry	Actual	State Avg
Valid NOMS Data	89%	% 92%
On-Time Periodic	Actu	al State Avg
6 Month Updates	N/	A 79%





^{*} State Avg based on 44 Active Employment Services Programs

Goodwill Employment Services

Goodwill of Western and Northern CT Inc.

Mental Health - Employment Services - Employment Services

Connecticut Dept of Mental Health and Addiction Services Program Quality Dashboard

Reporting Period: July 2022 - December 2022 (Data as of Mar 20, 2023)

Program Activity

Measure	Actual	1 Yr Ago	Variance %	
Unique Clients	63	60	5%	
Admits	4	10	-60% 🔻	,
Discharges	9	11	-18% 🔻	,
Service Hours	2,583	2,614	-1%	

Recovery



Data Submission Quality

Data Entry	Actual	State Avg
✓ Valid NOMS Data	95%	92%
On-Time Periodic	Actua	l State Avg
6 Month Updates	100%	79%





^{*} State Avg based on 44 Active Employment Services Programs

The Wellness Program

Goodwill of Western and Northern CT Inc.

Mental Health - Residential Services - Supervised Apartments

Connecticut Dept of Mental Health and Addiction Services Program Quality Dashboard

Reporting Period: July 2022 - December 2022 (Data as of Mar 20, 2023)

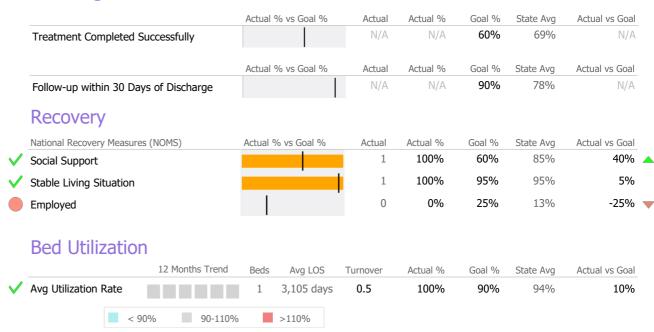
Program Activity


Measure	Actual	1 Yr Ago	Variance %
Unique Clients	1	1	0%
Admits	-	-	
Discharges	-	-	
Bed Days	184	184	0%

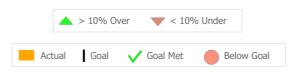
Data Submission Quality

Data Entry	Actual	State Avg
Valid NOMS Data	N,	/A 85%
On-Time Periodic	Acti	ual State Avg
6 Month Updates	0	% 78%
Diagnosis	Actı	ual State Avg
✓ Valid Axis I Diagnosis	100	% 98%

Discharge Outcomes







^{*} State Avg based on 82 Active Supervised Apartments Programs