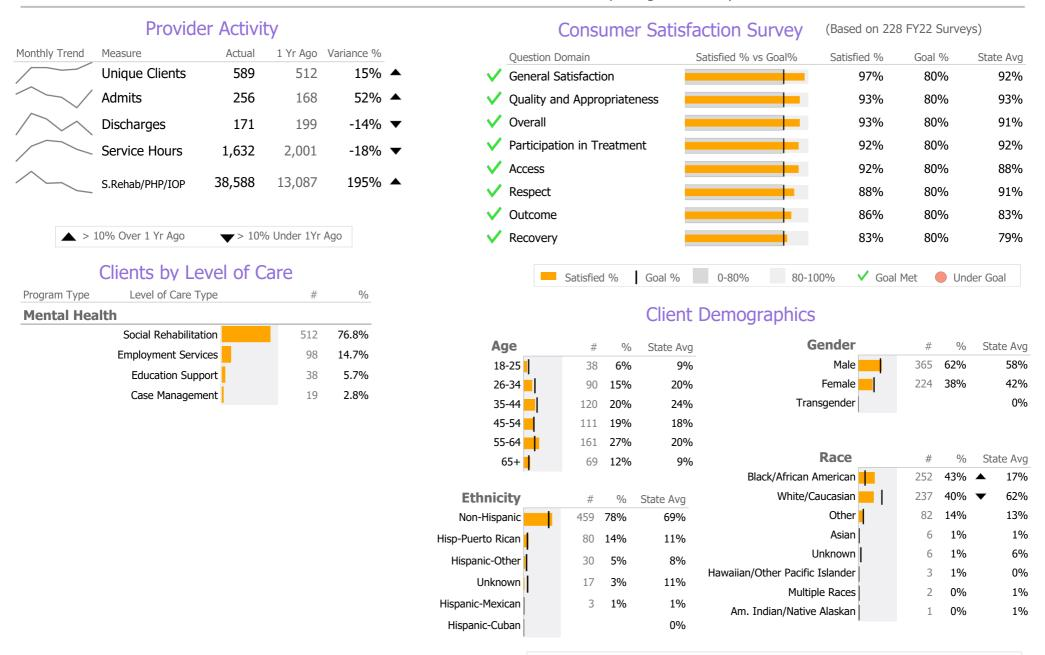
Reporting Period: July 2022 - December 2022 (Data as of Mar 20, 2023)

▲ > 10% Over State Avg

▼ > 10% Under State Avg



Unique Clients State Avg

Fellowship Inn Homeless Voc Srvs 907271

Fellowship Place Inc.

Services

Mental Health - Employment Services - Employment Services

Connecticut Dept of Mental Health and Addiction Services Program Quality Dashboard

Reporting Period: July 2022 - December 2022 (Data as of Mar 20, 2023)

Program Activity

Measure	Actual	1 Yr Ago	Variance %	
Unique Clients	14	17	-18%	•
Admits	8	8	0%	
Discharges	4	10	-60%	•
Service Hours	115	150	-23%	•

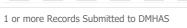
Recovery

	National Recovery Measures (NOMS)	Actual % vs Goal %	Actual	Actual %	Goal %	State Avg	Actual vs Goal
V	Employed		5	36%	35%	48%	1%
	Service Utilization						
		Actual % vs Goal %	Actual	Actual %	Goal %	State Avg	Actual vs Goal
/	Clients Receiving Services		10	100%	90%	92%	10%

Data Submission Quality

Data Entry	Actual	State Avg
✓ Valid NOMS Data	99%	92%
On-Time Periodic	Actual	State Avg
√ 6 Month Updates	100%	79%







* State Avg based on 44 Active Employment Services Programs

100%

Fellowship Inn Soc.Rehab907282

Fellowship Place Inc.

Mental Health - Social Rehabilitation - Social Rehabilitation

Connecticut Dept of Mental Health and Addiction Services
Program Quality Dashboard

Reporting Period: July 2022 - December 2022 (Data as of Mar 20, 2023)

Program Activity

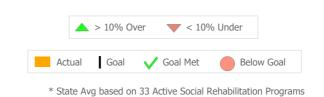
Measure	Actual	1 Yr Ago	Variance %	
Unique Clients	199	134	49% 🔺	
Admits	119	76	57% 🔺	
Discharges	101	78	29% 🔺	
Service Hours	-	-		
Social Rehab/PHP/IOP Days	13,834	3,071	350% 🔺	

Service Utilization



Data Submitted to DMHAS by Month





Fellowship Place Commons

Fellowship Place Inc.

Mental Health - Case Management - Supportive Housing - Scattered Site

Connecticut Dept of Mental Health and Addiction Services Program Quality Dashboard

Reporting Period: July 2022 - December 2022 (Data as of Mar 20, 2023)

Program Activity

Measure	Actual	1 Yr Ago	Variance %	
Unique Clients	10	9	11%	•
Admits	4	-		
Discharges	1	1	0%	
Service Hours	257	306	-16%	•

Recovery

✓	Clients Receiving Services		9	100%	90%	95%	10%	
		Actual % vs Goal %	Actual	Actual %	Goal %	State Avg	Actual vs Goal	
	Service Utilization							
/	Stable Living Situation		10	100%	85%	86%	15%	<u> </u>
	National Recovery Measures (NOMS)	Actual % vs Goal %	Actual	Actual %	Goal %	State Avg	Actual vs Goal	

Data Submission Quality

Data Entry	Actual	State Avg
✓ Valid NOMS Data	100%	97%
On-Time Periodic	Actua	al State Avg
6 Month Updates	100%	83%

Data Submitted to DMHAS by Month





* State Avg based on 110 Active Supportive Housing - Scattered Site Programs

Fellowship Place Westville

Fellowship Place Inc.

Mental Health - Case Management - Supportive Housing - Development

Connecticut Dept of Mental Health and Addiction Services Program Quality Dashboard

Reporting Period: July 2022 - December 2022 (Data as of Mar 20, 2023)

Program Activity

Measure	Actual	1 Yr Ago	Variance %	
Unique Clients	9	8	13% 🔺	
Admits	1	-		
Discharges	1	1	0%	
Service Hours	314	268	17% 🔺	

Recovery

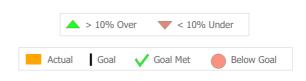


Data Submission Quality

Data Entry	Actual S	State Avg
Valid NOMS Data	93%	99%
On-Time Periodic	Actual	State Avg
6 Month Updates	86%	84%

Data Submitted to DMHAS by Month





* State Avg based on 64 Active Supportive Housing - Development Programs

Reporting Period: July 2022 - December 2022 (Data as of Mar 20, 2023)


Program Activity

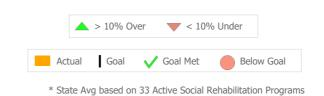
Measure	Actual	1 Yr Ago	Variance %
Unique Clients	322	290	11% 🔺
Admits	68	49	39% 🔺
Discharges	26	59	-56% ▼
Service Hours	2	-	
Social Rehab/PHP/IOP Days	24,754	10,016	147% 🔺

Service Utilization



Data Submitted to DMHAS by Month Sep % Months Submitted





Supported Educ - Reg 2 907276

Fellowship Place Inc.

Mental Health - Education Support - Education Support

Connecticut Dept of Mental Health and Addiction Services Program Quality Dashboard

Reporting Period: July 2022 - December 2022 (Data as of Mar 20, 2023)

Program Activity

Measure	Actual	1 Yr Ago	Variance %	
Unique Clients	38	44	-14%	▼
Admits	13	9	44%	•
Discharges	9	14	-36%	•
Service Hours	427	453	-6%	

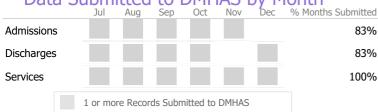
Recovery

V	Clients Receiving Services		29	100%	90%	94%	10%
		Actual % vs Goal %	Actual	Actual %	Goal %	State Avg	Actual vs Goal
	Service Utilization						
~	Enrolled in Educational Program		25	66%	35%	68%	31%
	National Recovery Measures (NOMS)	Actual % vs Goal %	Actual	Actual %	Goal %	State Avg	Actual vs Goal

Data Submission Quality

Data Entry	Actu	al S	tate Avg
Valid NOMS Data		99%	100%
On-Time Periodic		Actual	State Avg
6 Month Updates		76%	96%

Data Submitted to DMHAS by Month





^{*} State Avg based on 5 Active Education Support Programs

Vocational Services

Fellowship Place Inc.

Mental Health - Employment Services - Employment Services

Connecticut Dept of Mental Health and Addiction Services Program Quality Dashboard

Reporting Period: July 2022 - December 2022 (Data as of Mar 20, 2023)

Program Activity

Measure	Actual	1 Yr Ago	Variance %	
Unique Clients	85	80	6%	
Admits	43	26	65%	•
Discharges	29	36	-19%	•
Service Hours	517	824	-37%	•

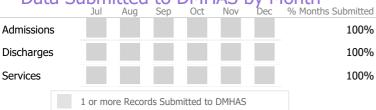
Recovery

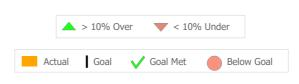


Data Submission Quality

Data Entry	Actual	State Avg	
✓ Valid NOMS Data	99%	92%	
On-Time Periodic	Actua	al State Avg	
6 Month Updates	68%	79%	

Data Submitted to DMHAS by Month





^{*} State Avg based on 44 Active Employment Services Programs