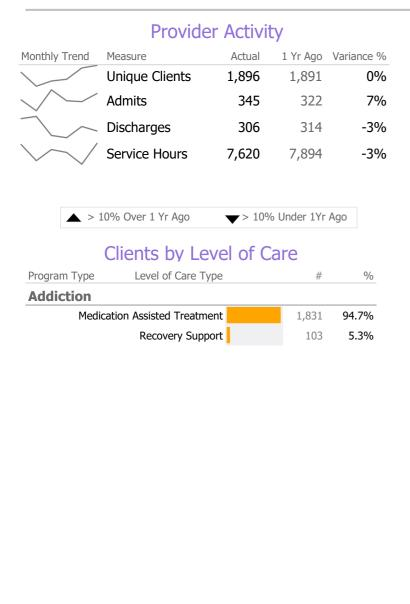
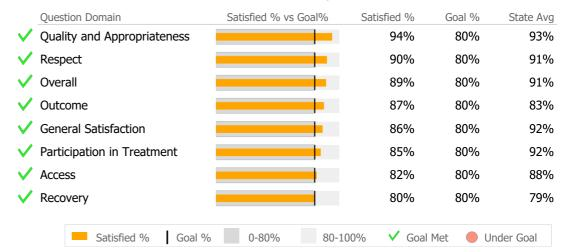
#### **Connecticut Counseling Centers Inc.** Waterbury, CT

Reporting Period: July 2022 - December 2022 (Data as of Mar 20, 2023)



#### Consumer Satisfaction Survey (Based on 683 FY22 Surveys)



#### **Client Demographics**

Age	#	%	State Avg	Gender	#	%	State Avg
18-25	27	1%	9%	Male Male	1,198	63%	58%
26-34	412	22%	20%	Female	691	37%	42%
35-44	624	33%	24%	Transgender			0%
45-54	397	21%	18%				
55-64	311	16%	20%				
65+	125	7%	9%	Race	#	%	State Avg
				White/Caucasian	1,621	85%	<b>▲</b> 62%
Ethnicity	#	%	State Avg	Black/African American	129	7%	17%
Non-Hispanic	1,440	76%	69%	Other <mark> </mark>	129	7%	13%
Hisp-Puerto Rican	195	10%	11%	Am. Indian/Native Alaskan	6	0%	1%
Hispanic-Other	140	7%	8%	Hawaiian/Other Pacific Islander	4	0%	0%
Unknown	120	6%	11%	Unknown	4	0%	6%
				Asian	3	0%	1%
Hispanic-Mexican	1	0%	1%	Multiple Races			1%
Hispanic-Cuban			0%				
	Unique C	lients	State Avg	▲ > 10% Over State Avg ▼	> 10% L	Inder S	tate Avg

Variances in data may be indicative of operational adjustments related to the pandemic.

#### Dnbry MM 1.3 051723

Connecticut Counseling Centers Inc. Addiction - Medication Assisted Treatment - Methadone Maintenance

#### Reporting Period: July 2022 - December 2022 (Data as of Mar 20, 2023)


### **Program Activity**

Measure	Actual	1 Yr Ago	Variance %
Unique Clients	731	778	-6%
Admits	105	128	-18% 🔻
Discharges	112	142	-21% 🔻
Service Hours	1,838	2,060	-11% 🔻

# Data Submission Quality

Data Entry	Actual	State Avg
Valid NOMS Data	100	% 98%
Valid TEDS Data	100	% 99%
On-Time Periodic	Actu	al State Avg
6 Month Updates	48	% 80%
Diagnosis	Actu	al State Avg
Valid Axis I Diagnosis	100	% 100%

		Actual % vs Goal %	Actual	Actual %	Goal %	State Avg	Actual vs Goal	
$\checkmark$	Treatment Completed Successfully		74	66%	50%	55%	16%	
	Recovery							
	National Recovery Measures (NOMS)	Actual % vs Goal %	Actual	Actual %	Goal %	State Avg	Actual vs Goal	
	Employed		223	30%	40%	41%	-10%	▼
	Abstinence/Reduced Drug Use		292	39%	50%	65%	-11%	
	Not Arrested		460	62%	75%	92%	-13%	
	Self Help		255	34%	60%	50%	-26%	
	Stable Living Situation		454	61%	90%	88%	-29%	▼
	Service Utilization							
		Actual % vs Goal %	Actual	Actual %	Goal %	State Avg	Actual vs Goal	
	Clients Receiving Services		315	50%	90%	86%	-40%	
	Service Engagement							
	Medication Assisted Treatment	Actual % vs Goal %	Actual	Actual %	Goal %	State Avg	Actual vs Goal	
$\checkmark$	Length of Stay over 1 Year		569	78%	50%	69%	28%	



4	> 10% C	over <b>v</b> < 10	% Under	
Actual	Goal	V Goal Met	Below	Goal

\* State Avg based on 36 Active Methadone Maintenance Programs

Variances in data may be indicative of operational adjustments related to the pandemic.

**Discharge Outcomes** 

Addiction - Medication Assisted Treatment - Methadone Maintenance

Reporting Period: July 2022 - December 2022 (Data as of Mar 20, 2023)

# **Program Activity**

Measure	Actual	1 Yr Ago	Variance %
Unique Clients	202	217	-7%
Admits	23	33	-30% 🔻
Discharges	27	26	4%
Service Hours	1,014	1,707	-41% 🔻

# Data Submission Quality

Actual S	tate Avg
100%	98%
100%	99%
Actual	State Avg
97%	80%
Actual	State Avg
100%	100%
	Actual

# Discharge Outcomes

~	Treatment Completed Successfully	Actual % vs Goal %	Actual	Actual % 67%	Goal %	State Avg 55%	Actual vs Goal	
	Recovery							
	National Recovery Measures (NOMS)	Actual % vs Goal %	Actual	Actual %	Goal %	State Avg	Actual vs Goal	
$\checkmark$	Employed		140	68%	40%	41%	28%	
$\checkmark$	Not Arrested		203	99%	75%	92%	24%	
$\checkmark$	Abstinence/Reduced Drug Use		142	69%	50%	65%	19%	
~	Stable Living Situation	_	204	100%	90%	88%	10%	
~	Self Help	<b></b>	142	69%	60%	50%	9%	
	Service Utilization							
		Actual % vs Goal %	Actual	Actual %	Goal %	State Avg	Actual vs Goal	
$\checkmark$	Clients Receiving Services		173	97%	90%	86%	7%	
	Service Engagement							
	Medication Assisted Treatment	Actual % vs Goal %	Actual	Actual %	Goal %	State Avg	Actual vs Goal	
$\checkmark$	Length of Stay over 1 Year		158	78%	50%	69%	28%	

#### Data Submitted to DMHAS by Month



	> 10% 0	ver 🔻 < 100	% Under
Actual	Goal	V Goal Met	Below Goal

\* State Avg based on 36 Active Methadone Maintenance Programs

#### **Program Activity**

Measure	Actual	1 Yr Ago	Variance %	
Unique Clients	103	2	5050%	
Admits	89	2	4350%	
Discharges	16	-		
Service Hours	-	-		

# Data Submitted to DMHAS by Month Jul Aug Sep Oct Nov Dec % Months Submitted Admissions Image: Constraints Image: Constraints</t

	> 10% 0	ver	<b>V</b> < 10	% Under	
Actual	Goal	$\checkmark$	Goal Met	Belo	w Goal

\* State Avg based on 9 Active Peer Based Mentoring Programs

Reporting Period: July 2022 - December 2022 (Data as of Mar 20, 2023)

# **Program Activity**

Measure	Actual	1 Yr Ago	Variance %
Unique Clients	904	900	0%
Admits	128	159	-19% 🔻
Discharges	150	146	3%
Service Hours	4,768	4,109	16% 🔺

# Data Submission Quality

Data Entry	Actual	State Avg
Valid NOMS Data	99%	6 98%
Valid TEDS Data	100%	% 99%
On-Time Periodic	Actua	al State Avg
6 Month Updates	619	% 80%
Diagnosis	Actua	al State Avg
Valid Axis I Diagnosis	100%	6 100%

# **Discharge Outcomes**

		Actual % vs Goal %	Actual	Actual %	Goal %	State Avg	Actual vs Goal	
	Treatment Completed Successfully		57	38%	50%	55%	-12%	
	2							
	Recovery							
	National Recovery Measures (NOMS)	Actual % vs Goal %	Actual	Actual %	Goal %	State Avg	Actual vs Goal	
$\checkmark$	Not Arrested		713	76%	75%	92%	1%	
	Abstinence/Reduced Drug Use		411	44%	50%	65%	-6%	
	Employed		270	29%	40%	41%	-11%	
	Stable Living Situation		698	75%	90%	88%	-15%	-
	Self Help	<b>—</b>   `	217	23%	60%	50%	-37%	
	Service Utilization							
	Service Othization	Actual % vs Goal %	Actual	Actual %	Goal %	State Avg	Actual vs Goal	
	Clients Receiving Services	Actual % VS Goal %	528	67%	90%	86%	-23%	_
	cherta Receiving Services		520	0, /0	5070	0070	2370	•
	Service Engagement							
	Medication Assisted Treatment	Actual % vs Goal %	Actual	Actual %	Goal %	State Avg	Actual vs Goal	
$\checkmark$	Length of Stay over 1 Year		679	75%	50%	69%	25%	

#### Data Submitted to DMHAS by Month



	▲ > 10% C	Over 🔻 < 10	% Under
Actua	al Goal	🗸 Goal Met	Below Goal

\* State Avg based on 36 Active Methadone Maintenance Programs