Reporting Period: July 2022 - December 2022 (Data as of Mar 20, 2023)

Multiple Races

Hawaiian/Other Pacific Islander

▲ > 10% Over State Avg

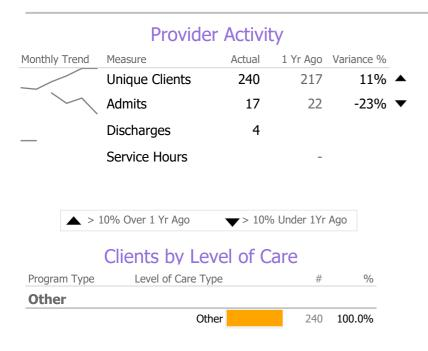
0%

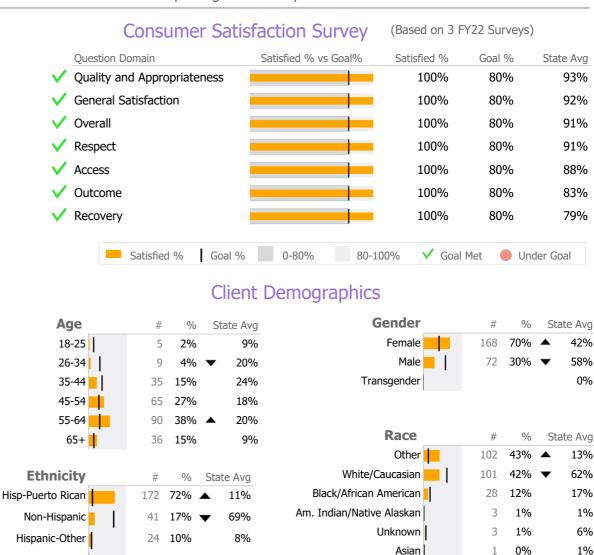
0%

▼ > 10% Under State Avg

1%

0%





Hispanic-Cuban

Hispanic-Mexican

Unknown

1%

0% 🔻

Unique Clients State Avg

0%

11%

1%

Integrated Primary & BH Care - PIC

Charter Oak Health Center

Other - Other - Integrated Primary Care

Connecticut Dept of Mental Health and Addiction Services Program Quality Dashboard

Reporting Period: July 2022 - December 2022 (Data as of Mar 20, 2023)

Program Activity

Measure	Actual	1 Yr Ago	Variance %	
Unique Clients	240	217	11%	•
Admits	17	22	-23%	•
Discharges	4	-		
Service Hours	_	_		

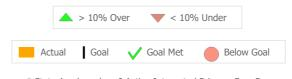
Data Submission Quality

Data Entry Actual State Avg



Data Submitted to DMHAS by Month





* State Avg based on 6 Active Integrated Primary Care Programs