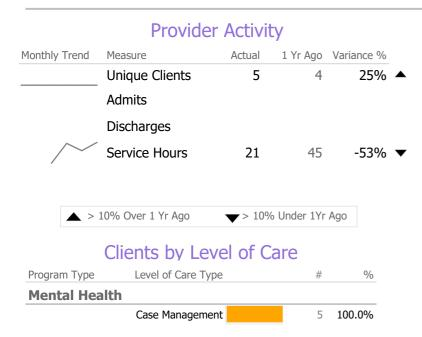
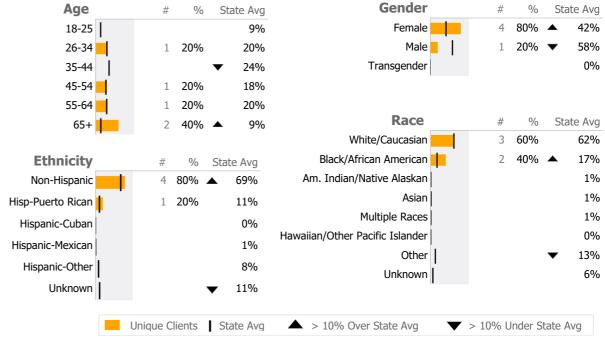
Reporting Period: July 2022 - December 2022 (Data as of Mar 20, 2023)





# Client Demographics



#### **Next Steps Supportive Housing - Pilots**

Beth El Center Inc.

Mental Health - Case Management - Supportive Housing - Development

Connecticut Dept of Mental Health and Addiction Services Program Quality Dashboard

Goal %

90%

State Avg

96%

Actual vs Goal

10%

Reporting Period: July 2022 - December 2022 (Data as of Mar 20, 2023)

Actual %

100%

## **Program Activity**

Measure	Actual	1 Yr Ago	Variance %	
Unique Clients	5	4	25% 🔺	
Admits	-	-		
Discharges	-	-		
Service Hours	21	45	-53% 🔻	

#### Recovery

Clients Receiving Services

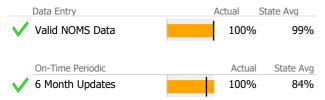
	National Recovery Measures (NOMS)	Actual % vs Goal %	Actual	Actual %	Goal %	State Avg	Actual vs Goal	
<b>V</b>	Stable Living Situation		5	100%	85%	96%	15%	4
	Service Utilization							

Actual

5

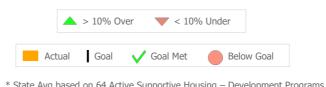
Actual % vs Goal %

### **Data Submission Quality**









\* State Avg based on 64 Active Supportive Housing – Development Programs