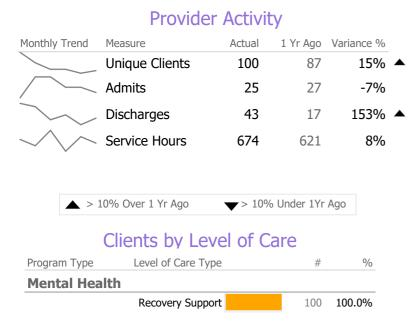
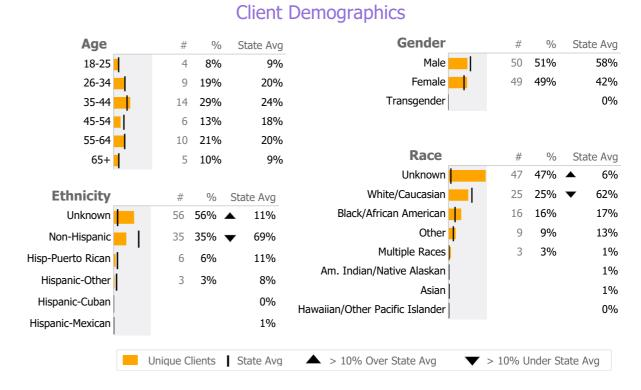
Reporting Period: July 2022 - December 2022 (Data as of Mar 20, 2023)





Survey Data Not Available

Olmstead Program

Advocacy Unlimited

Mental Health - Recovery Support - Other

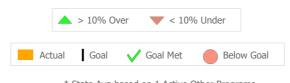
Connecticut Dept of Mental Health and Addiction Services Program Quality Dashboard

Reporting Period: July 2022 - December 2022 (Data as of Mar 20, 2023)

Program Activity

Measure	Actual	1 Yr Ago	Variance %	
Unique Clients	9	6	50%	•
Admits	2	-		
Discharges	5	3	67%	•
Service Hours	7	13	-45%	•





Reporting Period: July 2022 - December 2022 (Data as of Mar 20, 2023)

Program Activity

Measure	Actual	1 Yr Ago	Variance %	
Unique Clients	92	81	14%	•
Admits	23	27	-15%	•
Discharges	38	14	171%	•
Service Hours	667	608	10%	

Data Submitted to DMHAS by Month % Months Submitted Admissions 100% Discharges 100% Services 100%

1 or more Records Submitted to DMHAS

