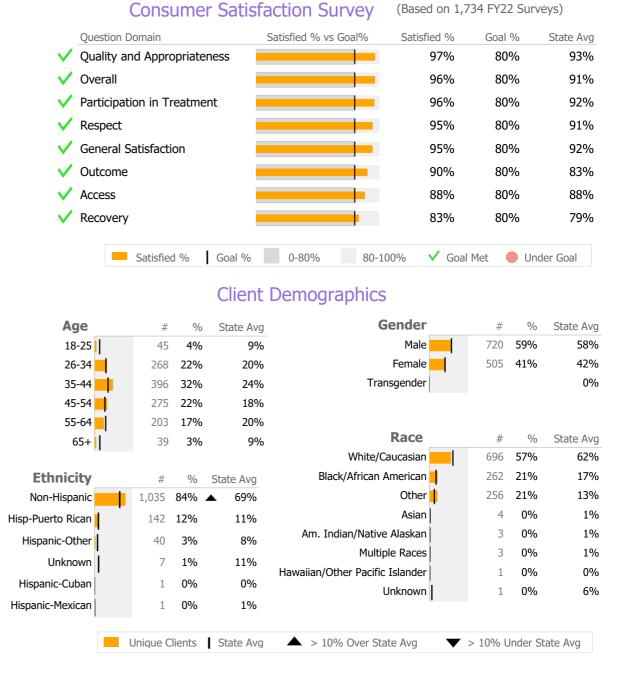
Provider Activity Monthly Trend Actual 1 Yr Ago Variance % Measure **Unique Clients** 1,226 **-14%** ▼ 1,424 544 513 6% Admits 474 471 1% Discharges 26% 🔺 Service Hours 2,420 1,924 **Bed Days** 14,197 16,187 **-12%** ▼ ▲ > 10% Over 1 Yr Ago > 10% Under 1Yr Ago Clients by Level of Care

	merico by Level		
Program Type	Level of Care Type	#	%
Addiction			
	Outpatient	675	51.6%
	Residential Services	315	24.1%
	Recovery Support	152	11.6%
	Employment Services	119	9.1%
Mental Healt	h		
	Case Management	37	2.8%
	Employment Services	11	0.8%



1 Long Wharf-Voc Rehab 780270

APT Foundation Inc

Addiction - Employment Services - Employment Services

Connecticut Dept of Mental Health and Addiction Services Program Quality Dashboard

Reporting Period: July 2022 - December 2022 (Data as of Mar 20, 2023)

Program Activity

Measure	Actual	1 Yr Ago	Variance %	
Unique Clients	119	67	78%	•
Admits	69	26	165%	•
Discharges	29	16	81%	•
Service Hours	461	306	51%	•

Recovery

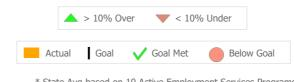
National Recovery Measures (NOMS)	Actual % vs Goal %	Actual	Actual %	Goal %	State Avg	Actual vs Goal
Employed		25	21%	35%	28%	-14%
Service Utilization						
	Actual % vs Goal %	Actual	Actual %	Goal %	State Avg	Actual vs Goal
Clients Receiving Services		78	87%	90%	85%	-3%

Data Submission Quality

Data Entry	Actual	State Avg
✓ Valid NOMS Data	1000	% 90%
On-Time Periodic	Actu	al State Avg
6 Month Updates	1000	% 46%

Data Submitted to DMHAS by Month



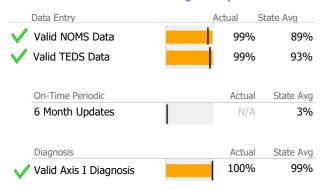


* State Avg based on 10 Active Employment Services Programs

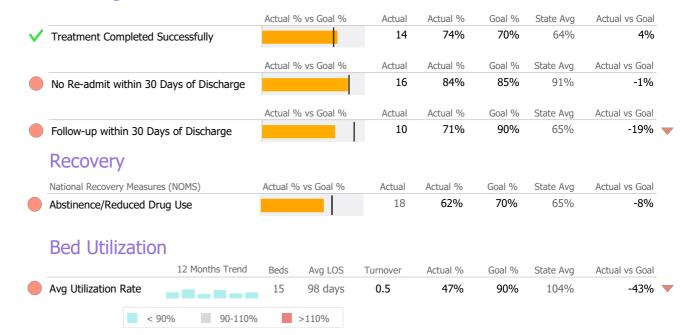
Program Activity

Measure	Actual	1 Yr Ago	Variance %	
Unique Clients	28	35	-20%	lacktriangle
Admits	23	22	5%	
Discharges	19	28	-32%	•
Bed Days	1,299	2,250	-42%	•

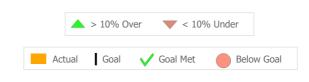
Data Submission Quality



Discharge Outcomes





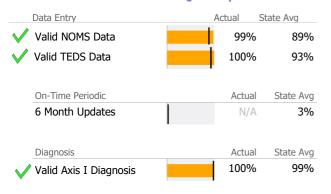


^{*} State Avg based on 24 Active Intermediate/Long Term Res.Tx 3.5 Programs

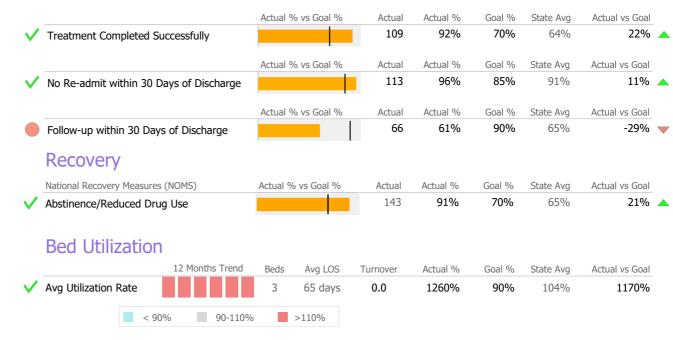
Program Activity

Measure	Actual	1 Yr Ago	Variance %	
Unique Clients	157	6	2517%	•
Admits	125	3	4067%	•
Discharges	118	4	2850%	•
Bed Days	6,955	327	2027%	•

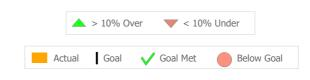
Data Submission Quality



Discharge Outcomes







^{*} State Avg based on 24 Active Intermediate/Long Term Res.Tx 3.5 Programs

Addiction - Residential Services - Intermediate/Long Term Res.Tx 3.5

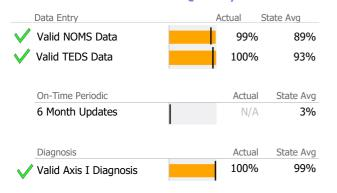
Connecticut Dept of Mental Health and Addiction Services Program Quality Dashboard

Reporting Period: July 2022 - December 2022 (Data as of Mar 20, 2023)

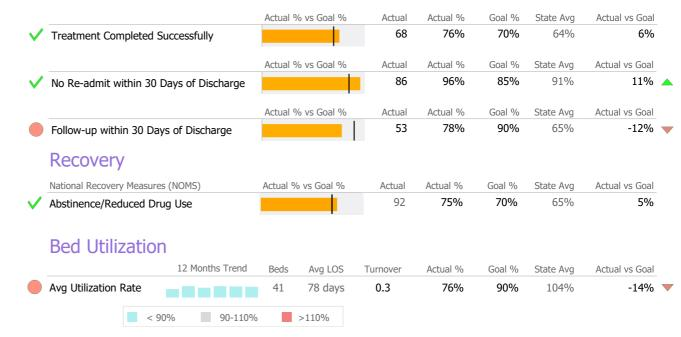
Program Activity

Measure	Actual	1 Yr Ago	Variance %	
Unique Clients	122	109	12%	•
Admits	91	86	6%	
Discharges	90	80	13%	•
Bed Days	5,700	5,867	-3%	

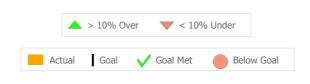
Data Submission Quality



Discharge Outcomes







^{*} State Avg based on 24 Active Intermediate/Long Term Res.Tx 3.5 Programs

Addiction - Residential Services - Intermediate/Long Term Res.Tx 3.5

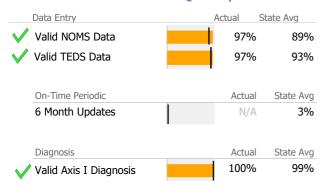
Connecticut Dept of Mental Health and Addiction Services
Program Quality Dashboard

Reporting Period: July 2022 - December 2022 (Data as of Mar 20, 2023)

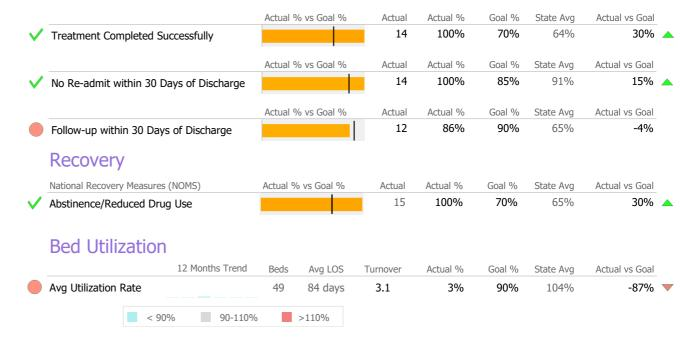
Program Activity

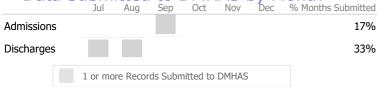
Measure	Actual	1 Yr Ago	Variance %	
Unique Clients	15	141	-89%	▼
Admits	1	110	-99%	•
Discharges	14	101	-86%	•
Bed Days	243	7,743	-97%	•

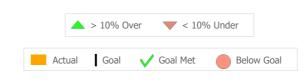
Data Submission Quality



Discharge Outcomes







^{*} State Avg based on 24 Active Intermediate/Long Term Res.Tx 3.5 Programs

Connecticut Dept of Mental Health and Addiction Services Program Quality Dashboard

Reporting Period: July 2022 - December 2022 (Data as of Mar 20, 2023)

Program Activity

Measure	Actual	1 Yr Ago	Variance %	
Unique Clients	675	678	0%	
Admits	220	223	-1%	
Discharges	192	219	-12%	•
Service Hours	1,892	1,401	35%	•

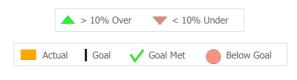
Data Submission Quality

Data Entry	Actual	State Avg
✓ Valid NOMS Data	99%	90%
✓ Valid TEDS Data	98%	80%
On-Time Periodic	Actual	State Avg
6 Month Updates	11%	15%
Diagnosis	Actual	State Avg
✓ Valid Axis I Diagnosis	100%	99%

Discharge Outcomes







^{*} State Avg based on 111 Active Standard Outpatient Programs

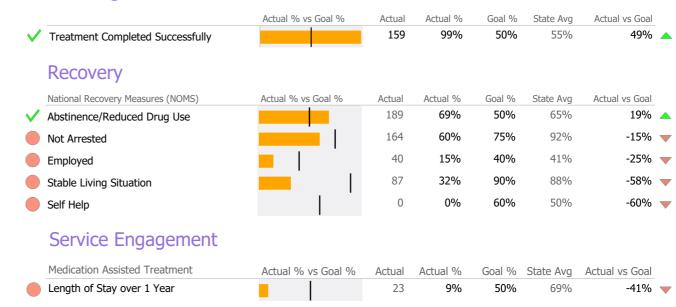
Program Activity

Measure	Actual	1 Yr Ago	Variance %	
Unique Clients	265	225	18%	•
Admits	166	149	11%	•
Discharges	161	131	23%	•

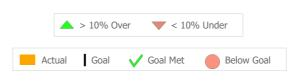
Data Submission Quality

Data Entry	А	ctual	State Avg
Valid NOMS Data		86%	98%
Valid TEDS Data		82%	99%
On-Time Periodic		Actual	State Avg
6 Month Updates		N/A	80%
Diagnosis		Actual	State Avg
✓ Valid Axis I Diagnosis		100%	100%

Discharge Outcomes







^{*} State Avg based on 36 Active Methadone Maintenance Programs

SHP Work Services New Haven

APT Foundation Inc

Mental Health - Employment Services - Employment Services

Connecticut Dept of Mental Health and Addiction Services Program Quality Dashboard

Reporting Period: July 2022 - December 2022 (Data as of Mar 20, 2023)

Program Activity

Measure	Actual	1 Yr Ago	Variance %	
Unique Clients	11	13	-15%	▼
Admits	4	8	-50%	•
Discharges	5	3	67%	•
Service Hours	68	72	-5%	

Recovery



Data Submission Quality

Data Entry	Actual	State Avg	
✓ Valid NOMS Data	100%	92%	
On-Time Periodic	Actua	l State Avg	
6 Month Updates	100%	79%	





^{*} State Avg based on 44 Active Employment Services Programs

Connecticut Dept of Mental Health and Addiction Services Program Quality Dashboard

Reporting Period: July 2022 - December 2022 (Data as of Mar 20, 2023)

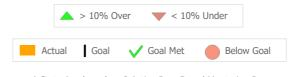
Program Activity

Measure	Actual	1 Yr Ago	Variance %	
Unique Clients	21	22	-5%	
Admits	-	2	-100%	•
Discharges	1	1	0%	

Data Submission Quality







^{*} State Avg based on 9 Active Peer Based Mentoring Programs

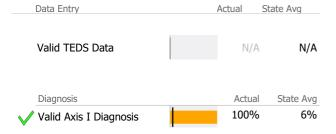
Connecticut Dept of Mental Health and Addiction Services Program Quality Dashboard

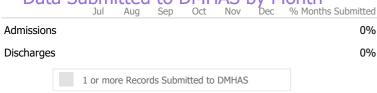
Reporting Period: July 2022 - December 2022 (Data as of Mar 20, 2023)

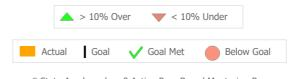
Program Activity

Measure	Actual	1 Yr Ago	Variance %	
Unique Clients	131	132	-1%	
Admits	-	21	-100%	•
Discharges	_	1	-100%	•

Data Submission Quality







Program Activity

Measure	Actual	1 Yr Ago	Variance %	
Unique Clients	37	49	-24%	•
Admits	11	9	22%	•
Discharges	6	9	-33%	•
Service Hours	_	_		

Service Engagement



Data Submitted to DMHAS by Month

Jul Aug Sep Oct Nov Dec % Months Submitted

Admissions 83%

Discharges 50%

Services 100%

