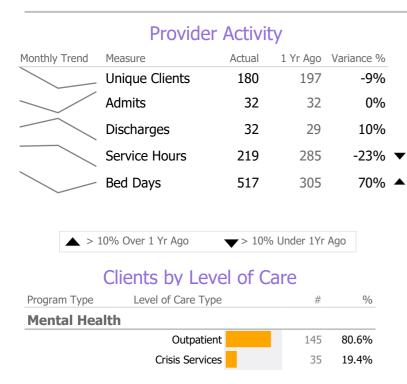
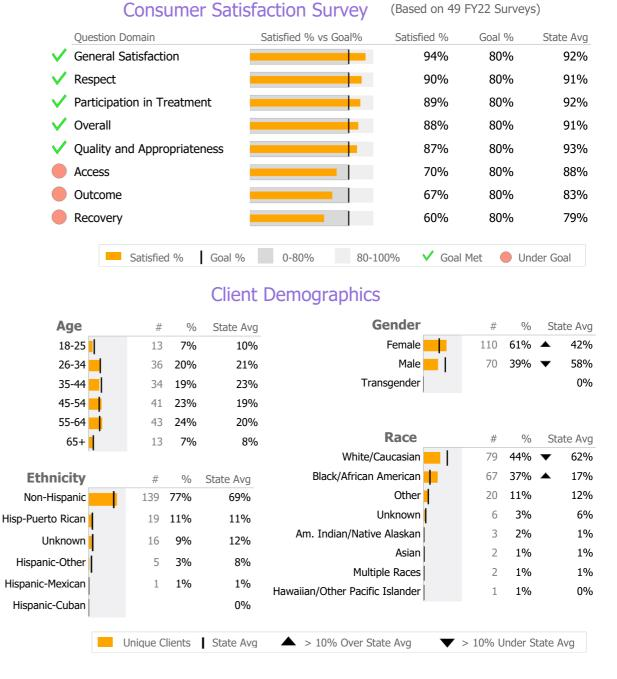
New Haven, CT

Connecticut Dept of Mental Health and Addiction Services
Provider Quality Dashboard

Reporting Period: July 2022 - September 2022 (Data as of Dec 16, 2022)





#### **Respite Bed Program**

Yale-New Haven Hospital

Mental Health - Crisis Services - Respite Bed

# Connecticut Dept of Mental Health and Addiction Services Program Quality Dashboard

Reporting Period: July 2022 - September 2022 (Data as of Dec 16, 2022)

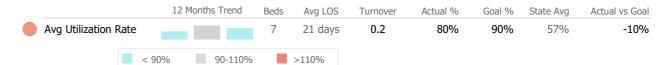
## **Program Activity**

Measure	Actual	1 Yr Ago	Variance %	
Unique Clients	35	29	21%	•
Admits	29	27	7%	
Discharges	26	24	8%	
Bed Days	517	305	70%	•

## **Discharge Outcomes**

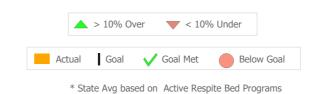


### **Bed Utilization**



# Data Submitted to DMHAS by Month Jul Aug Sep Month Months Submitted





Yale-New Haven Hospital

Reporting Period: July 2022 - September 2022 (Data as of Dec 16, 2022)

# **Program Activity**

Measure	Actual	1 Yr Ago	Variance %	
Unique Clients	145	168	-14%	▼
Admits	3	5	-40%	•
Discharges	6	5	20%	•
Service Hours	219	285	-23%	•

# **Data Submission Quality**

Data Entry	A	Actual	State Avg
✓ Valid NOMS Data		98%	90%
On-Time Periodic		Actual	State Avg
✓ 6 Month Updates		55%	52%
Diagnosis		Actual	State Avg
√ Valid Axis I Diagnosis		100%	98%

## Discharge Outcomes



## Data Submitted to DMHAS by Month



