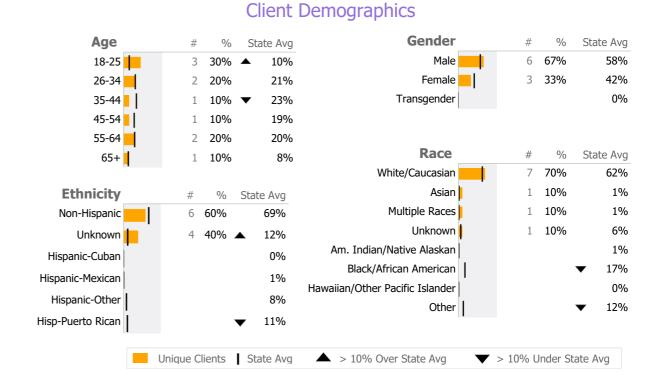
Reporting Period: July 2022 - September 2022 (Data as of Dec 16, 2022)

### **Provider Activity** Monthly Trend Measure Actual 1 Yr Ago Variance % **Unique Clients** 10 13 Admits Discharges Service Hours 40 ▲ > 10% Over 1 Yr Ago > 10% Under 1Yr Ago Clients by Level of Care Program Type Level of Care Type % **Mental Health Employment Services** 10 100.0%



## Survey Data Not Available

### **Employment Services Hartford**

Viability Inc.

Mental Health - Employment Services - Employment Services

Connecticut Dept of Mental Health and Addiction Services Program Quality Dashboard

90%

85%

10%

Reporting Period: July 2022 - September 2022 (Data as of Dec 16, 2022)

100%

## **Program Activity**

Measure	Actual	1 Yr Ago	Variance %
Unique Clients	8		
Admits	8	-	
Discharges	-	-	
Service Hours	19	_	

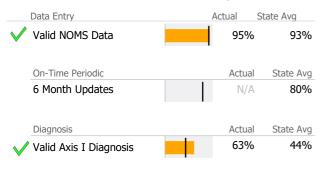
# Recovery

Clients Receiving Services

National Recovery Measures (NOMS)	Actual % vs Goal %	Actual	Actual %	Goal %	State Avg	Actual vs Goal
Employed		2	25%	35%	49%	-10%
Service Utilization						
	Actual 0/2 vs Coal 0/2	A otuol	Actual 0/-	Coal 0/-	State Avo	Actual vs Coal

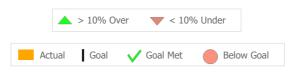
8

### **Data Submission Quality**









<sup>\*</sup> State Avg based on Active Employment Services Programs

### **Employment Services Southeast**

Viability Inc.

Mental Health - Employment Services - Employment Services

Connecticut Dept of Mental Health and Addiction Services
Program Quality Dashboard

Reporting Period: July 2022 - September 2022 (Data as of Dec 16, 2022)

# **Program Activity**

Measure	Actual	1 Yr Ago	Variance %
Unique Clients	5		
Admits	5	-	
Discharges	-	-	
Service Hours	22	_	

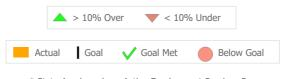
	Recovery							
	National Recovery Measures (NOMS)	Actual % vs Goal %	Actual	Actual %	Goal %	State Avg	Actual vs Goal	
	Employed		1	20%	35%	49%	-15%	
	Service Utilization							
		Actual % vs Goal %	Actual	Actual %	Goal %	State Avg	Actual vs Goal	
<b>/</b>	Clients Receiving Services		5	100%	90%	85%	10%	

## **Data Submission Quality**

Data Entry	Actual	State Avg
Valid NOMS Data	92%	6 93%
On-Time Periodic	Actua	al State Avg
6 Month Updates	N/	A 80%

### Data Submitted to DMHAS by Month





<sup>\*</sup> State Avg based on Active Employment Services Programs