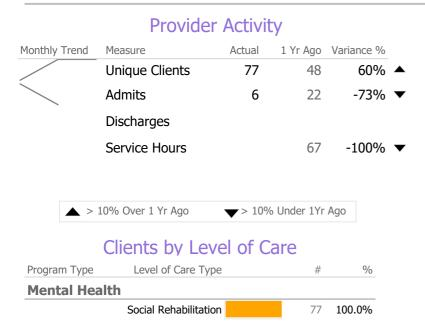
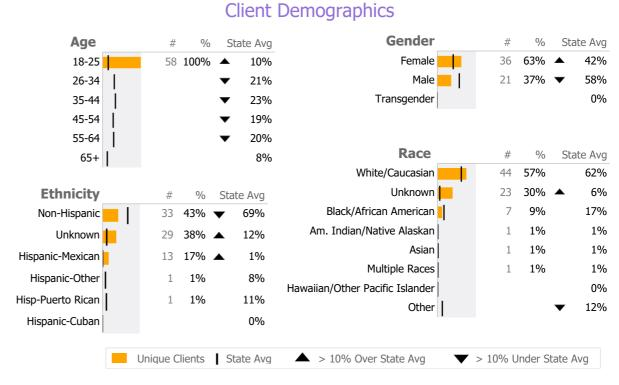
Reporting Period: July 2022 - September 2022 (Data as of Dec 16, 2022)





Survey Data Not Available

Triangle Community Center - Soc. Rehab

Triangle Community Center

Mental Health - Social Rehabilitation - Social Rehabilitation

Connecticut Dept of Mental Health and Addiction Services Program Quality Dashboard

Reporting Period: July 2022 - September 2022 (Data as of Dec 16, 2022)

Program Activity

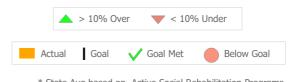
Measure	Actual	1 Yr Ago	Variance %	
Unique Clients	77	48	60%	•
Admits	6	22	-73%	•
Discharges	-	-		
Service Hours	-	67	-100%	•
Social Rehab/PHP/IOP Days	0	0		

Service Utilization

	Actual % vs Goal %	Actual	Actual %	Goal %	State Avg	Actual vs Goal	
Clients Receiving Services		0	0%	90%	64%	N/A	

Data Submitted to DMHAS by Month

	u	Jul	Aug	Sep	% Months Subr	nitted	10110
Admissions	5					67%	
Discharges	5					0%	
Services						0%	
	1 or more Records Submitted to DMHAS						



^{*} State Avg based on Active Social Rehabilitation Programs