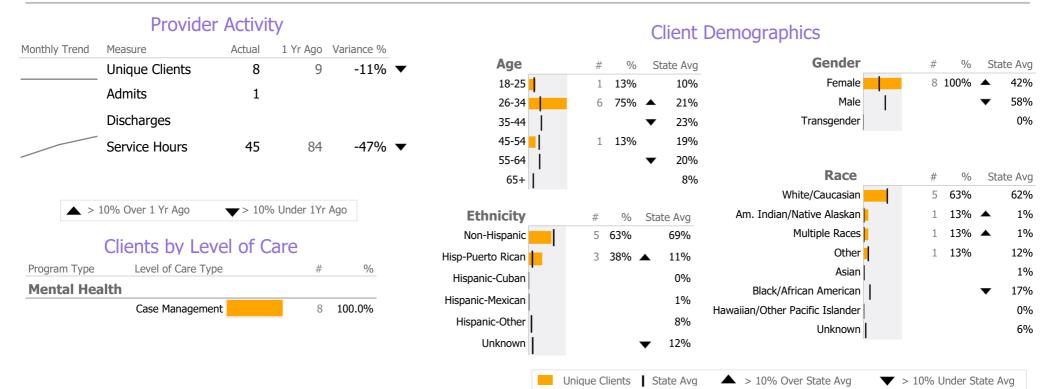
Reporting Period: July 2022 - September 2022 (Data as of Dec 16, 2022)



Survey Data Not Available

#### **Next Step Scattered Site Program**

Thames River Community Services

Mental Health - Case Management - Supportive Housing - Scattered Site

Connecticut Dept of Mental Health and Addiction Services Program Quality Dashboard

Goal %

90%

State Avg

91%

Actual vs Goal

10%

Reporting Period: July 2022 - September 2022 (Data as of Dec 16, 2022)

Actual %

100%

## **Program Activity**

| Measure        | Actual | 1 Yr Ago | Variance %    |
|----------------|--------|----------|---------------|
| Unique Clients | 8      | 9        | -11% 🔻        |
| Admits         | 1      | -        |               |
| Discharges     | -      | -        |               |
| Service Hours  | 45     | 84       | -47% <b>▼</b> |

## Recovery

Clients Receiving Services

|          | National Recovery Measures (NOMS) | Actual % vs Goal % | Actual | Actual % | Goal % | State Avg | Actual vs Goal |   |
|----------|-----------------------------------|--------------------|--------|----------|--------|-----------|----------------|---|
| <b>/</b> | Stable Living Situation           |                    | 8      | 100%     | 85%    | 88%       | 15%            | _ |
|          | Service Utilization               |                    |        |          |        |           |                |   |

Actual

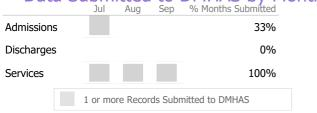
8

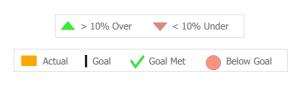
Actual % vs Goal %

#### **Data Submission Quality**

| Data Entry        | Actual | State Avg    |
|-------------------|--------|--------------|
| ✓ Valid NOMS Data | 100%   | % 97%        |
| On-Time Periodic  | Actua  | al State Avg |
| 6 Month Updates   | 100%   | % 84%        |

# Data Submitted to DMHAS by Month Jul Aug Sep Month Months Submitted





\* State Avg based on Active Supportive Housing – Scattered Site Programs