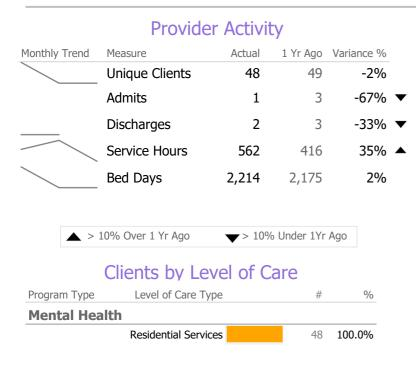
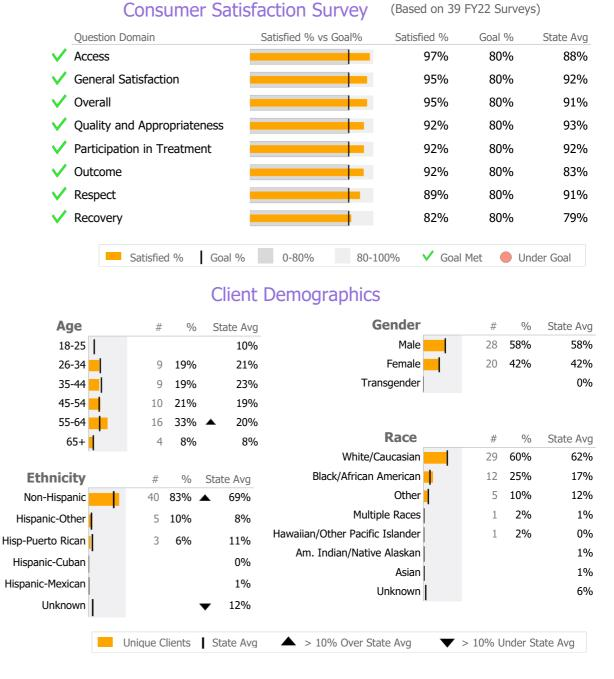
Connecticut Dept of Mental Health and Addiction Services
Provider Quality Dashboard

Reporting Period: July 2022 - September 2022 (Data as of Dec 16, 2022)





19 Fourth St.ResSup 518-260

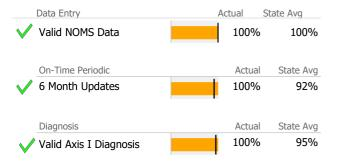
Supportive Environmental Living Facility Inc-SELF Mental Health - Residential Services - Residential Support Connecticut Dept of Mental Health and Addiction Services Program Quality Dashboard

Reporting Period: July 2022 - September 2022 (Data as of Dec 16, 2022)

Program Activity

Measure	Actual	1 Yr Ago	Variance %	
Unique Clients	22	25	-12%	•
Admits	-	2	-100%	•
Discharges	-	2	-100%	•
Service Hours	562	416	35%	•

Data Submission Quality

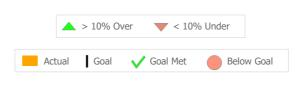


Discharge Outcomes

		Actual % vs Goal %	Actual	Actual %	Goal %	State Avg	Actual vs Goal
	Treatment Completed Successfully		N/A	N/A	50%	77%	N/A
	Recovery						
	National Recovery Measures (NOMS)	Actual % vs Goal %	Actual	Actual %	Goal %	State Avg	Actual vs Goal
/	Social Support		18	82%	60%	83%	22% 🔺
V	Stable Living Situation		22	100%	85%	95%	15% 🔺
	Employed		1	5%	25%	16%	-20%
	Service Utilization						
		Actual % vs Goal %	Actual	Actual %	Goal %	State Avg	Actual vs Goal
✓	Clients Receiving Services		22	100%	90%	97%	10%

Data Submitted to DMHAS by Month

	Jul Aug	Sep % Months Submitted	Orici		
Admissions		0%			
Discharges		0%			
Services		100%			
	1 or more Records Submitted to DMHAS				



^{*} State Avg based on Active Residential Support Programs

19 Fourth St.SupRes 518-251

Supportive Environmental Living Facility Inc-SELF

Program Quality Dashboard Reporting Period: July 2022 - September 2022 (Data as of Dec 16, 2022)

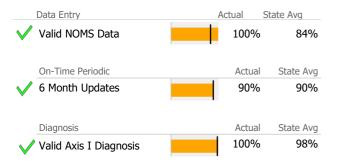
Connecticut Dept of Mental Health and Addiction Services

Mental Health - Residential Services - Supervised Apartments

Program Activity

Measure	Actual	1 Yr Ago	Variance %	
Unique Clients	14	12	17%	•
Admits	1	1	0%	
Discharges	1	1	0%	
Bed Days	1,172	1,071	9%	

Data Submission Quality

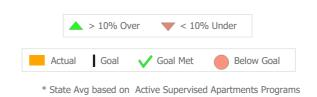


Discharge Outcomes



Data Submitted to DMHAS by Month





47 PierpontStGeriSupRes518-252

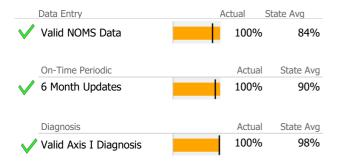
Supportive Environmental Living Facility Inc-SELF Mental Health - Residential Services - Supervised Apartments Connecticut Dept of Mental Health and Addiction Services Program Quality Dashboard

Reporting Period: July 2022 - September 2022 (Data as of Dec 16, 2022)

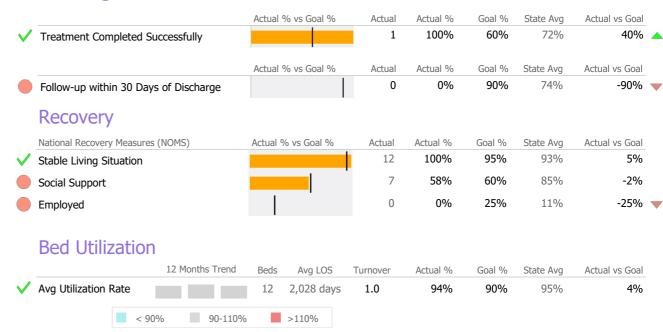
Program Activity

Measure	Actual	1 Yr Ago	Variance %
Unique Clients	12	12	0%
Admits	-	-	
Discharges	1	-	
Bed Days	1,042	1,104	-6%

Data Submission Quality



Discharge Outcomes



Data Submitted to DMHAS by Month



