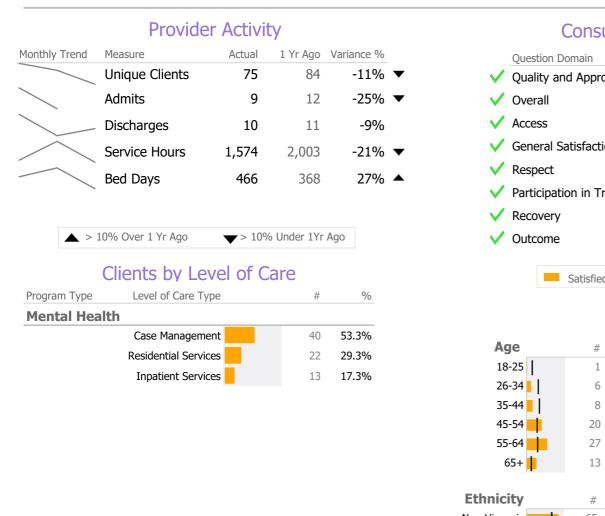
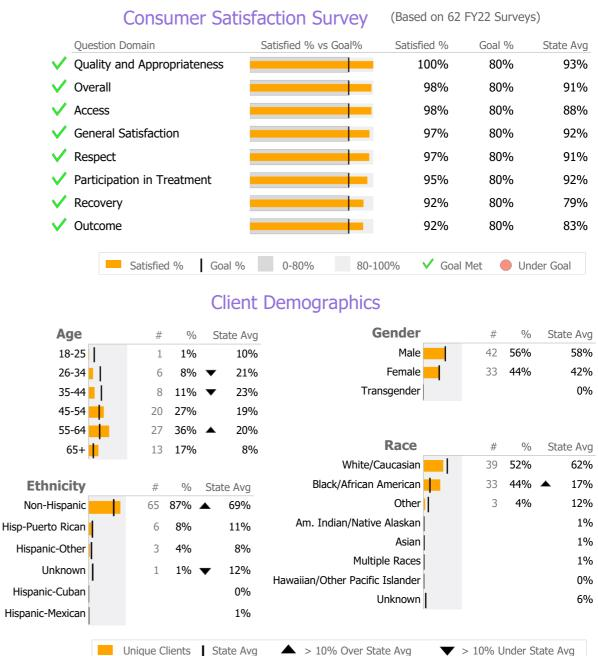
Bridgeport, CT

Reporting Period: July 2022 - September 2022 (Data as of Dec 16, 2022)





Homestead Apts. Residential Support

St. Vincent's Medical Center

Mental Health - Residential Services - Residential Support

Connecticut Dept of Mental Health and Addiction Services Program Quality Dashboard

Reporting Period: July 2022 - September 2022 (Data as of Dec 16, 2022)

Program Activity

Measure	Actual	1 Yr Ago	Variance %	
Unique Clients	22	26	-15%	•
Admits	-	-		
Discharges	-	1	-100%	•
Service Hours	668	869	-23%	•

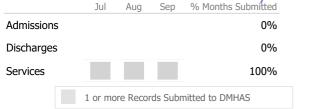
Data Submission Quality

Data Entry	Actual	State Avg
✓ Valid NOMS Data	100%	100%
On-Time Periodic	Actual	State Avg
6 Month Updates	100%	92%

Discharge Outcomes

		Actual % vs Goal %	Actual	Actual %	Goal %	State Avg	Actual vs Goal
	Treatment Completed Successfully		N/A	N/A	50%	77%	N/A
	Recovery						
	National Recovery Measures (NOMS)	Actual % vs Goal %	Actual	Actual %	Goal %	State Avg	Actual vs Goal
/	Social Support		22	100%	60%	83%	40%
/	Stable Living Situation		22	100%	85%	95%	15% 🗸
	Employed	<u> </u>	1	5%	25%	16%	-20%
	Service Utilization						
		Actual % vs Goal %	Actual	Actual %	Goal %	State Avg	Actual vs Goal
/	Clients Receiving Services		22	100%	90%	97%	10%

Data Submitted to DMHAS by Month Jul Aug Sep Month Months Submitted





Intermediate Inpatient Care Services

St. Vincent's Medical Center

Mental Health - Inpatient Services - Acute Pyschiatric - Intermediate

Connecticut Dept of Mental Health and Addiction Services Program Quality Dashboard

Reporting Period: July 2022 - September 2022 (Data as of Dec 16, 2022)

Actual %

63%

Goal %

90%

State Avg

194%

Actual vs Goal

-27% **T**

Program Activity

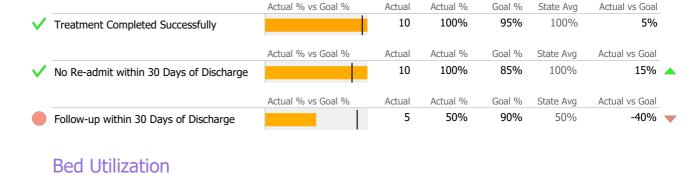
Measure	Actual	1 Yr Ago	Variance %	
Unique Clients	13	16	-19%	\blacksquare
Admits	9	12	-25%	•
Discharges	10	10	0%	
Bed Days	466	368	27%	•

Data Submission Quality

Data Entry	Actual	State Avg
Valid NOMS Data	N/A	NaN
On-Time Periodic	Actual	State Avg
6 Month Updates	N/A	0%
Diagnosis	Actual	State Avg
✓ Valid Axis I Diagnosis	100%	100%

Discharge Outcomes

Avg Utilization Rate



Avg LOS

61 days

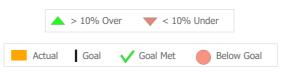
>110%

Turnover

0.6

Data Submitted to DMHAS by Month





12 Months Trend

90-110%

* State Avg based on Active Acute Pyschiatric - Intermediate Programs

St. Vincent's Community Residential Support

St. Vincent's Medical Center

Mental Health - Case Management - Supportive Housing - Scattered Site

Connecticut Dept of Mental Health and Addiction Services
Program Quality Dashboard

Reporting Period: July 2022 - September 2022 (Data as of Dec 16, 2022)

Program Activity

Measure	Actual	1 Yr Ago	Variance %
Unique Clients	40	42	-5%
Admits	-	-	
Discharges	-	-	
Service Hours	907	1,134	-20% 🔻

Recovery



Data Submission Quality

Data Entry	Actual	State Avg
✓ Valid NOMS Data	100%	97%
On-Time Periodic	Actua	l State Avg
√ 6 Month Updates	100%	84%

Data Submitted to DMHAS by Month





* State Avg based on Active Supportive Housing - Scattered Site Programs