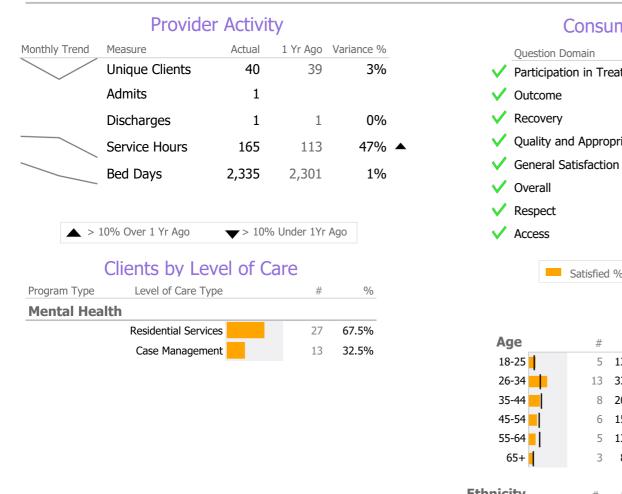
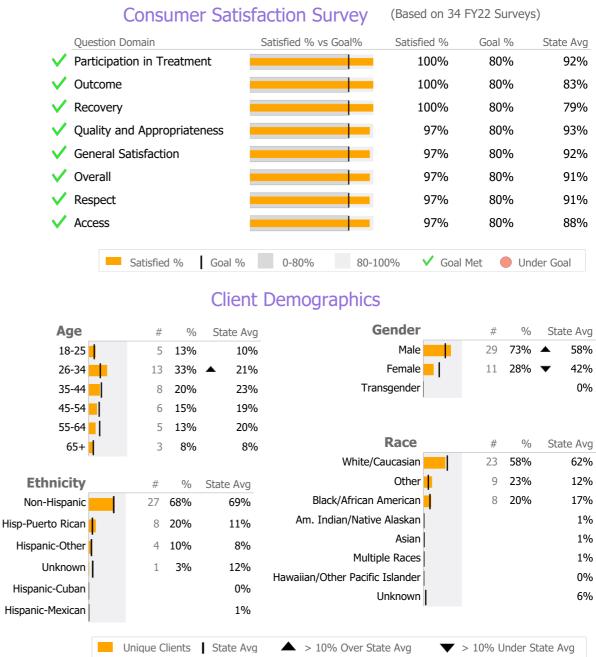
St. Vincent DePaul Mission of Waterbury Inc.

Waterbury, CT

Connecticut Dept of Mental Health and Addiction Services
Provider Quality Dashboard

Reporting Period: July 2022 - September 2022 (Data as of Dec 16, 2022)





Casa De Rosa 519240

St. Vincent DePaul Mission of Waterbury Inc.
Mental Health - Residential Services - Group Home

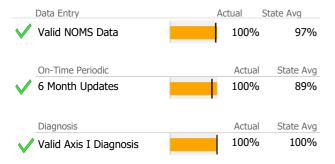
Connecticut Dept of Mental Health and Addiction Services Program Quality Dashboard

Reporting Period: July 2022 - September 2022 (Data as of Dec 16, 2022)

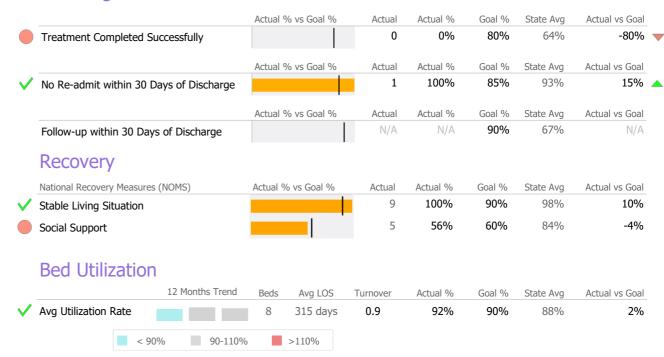
Program Activity

Measure	Actual	1 Yr Ago	Variance %
Unique Clients	9	8	13% 🔺
Admits	1	-	
Discharges	1	-	
Bed Days	679	736	-8%

Data Submission Quality

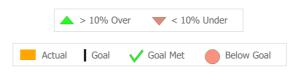


Discharge Outcomes



Data Submitted to DMHAS by Month





^{*} State Avg based on Active Group Home Programs

Connecticut Dept of Mental Health and Addiction Services Program Quality Dashboard

St. Vincent DePaul Mission of Waterbury Inc.

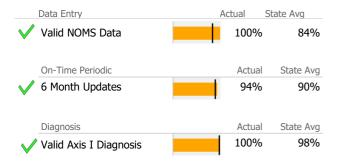
Mental Health - Residential Services - Supervised Apartments

Reporting Period: July 2022 - September 2022 (Data as of Dec 16, 2022)

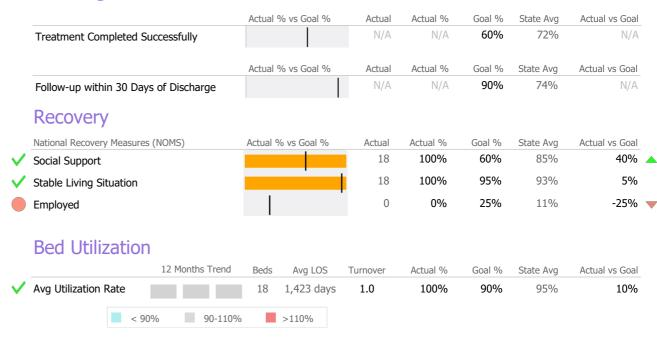
Program Activity

Measure	Actual	1 Yr Ago	Variance %	
Unique Clients	18	18	0%	
Admits	-	-		
Discharges	-	1	-100%	•
Bed Days	1,656	1,565	6%	

Data Submission Quality

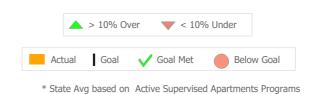


Discharge Outcomes



Data Submitted to DMHAS by Month





Society of Support 519551

St. Vincent DePaul Mission of Waterbury Inc.

Mental Health - Case Management - Supportive Housing - Scattered Site

Connecticut Dept of Mental Health and Addiction Services Program Quality Dashboard

Reporting Period: July 2022 - September 2022 (Data as of Dec 16, 2022)

Program Activity

Measure	Actual	1 Yr Ago	Variance %
Unique Clients	13	13	0%
Admits	-	-	
Discharges	-	-	
Service Hours	165	113	47%

Recovery

V	Clients Receiving Services		13	100%	90%	91%	10%	
		Actual % vs Goal %	Actual	Actual %	Goal %	State Avg	Actual vs Goal	
	Service Utilization							
/	Stable Living Situation		13	100%	85%	88%	15%	_
	National Recovery Measures (NOMS)	Actual % vs Goal %	Actual	Actual %	Goal %	State Avg	Actual vs Goal	

Data Submission Quality

Data Entry	Actual State Avg
✓ Valid NOMS Data	100% 97%
On-Time Periodic	Actual State Avg
6 Month Updates	100% 84%

Data Submitted to DMHAS by Month





* State Avg based on Active Supportive Housing - Scattered Site Programs