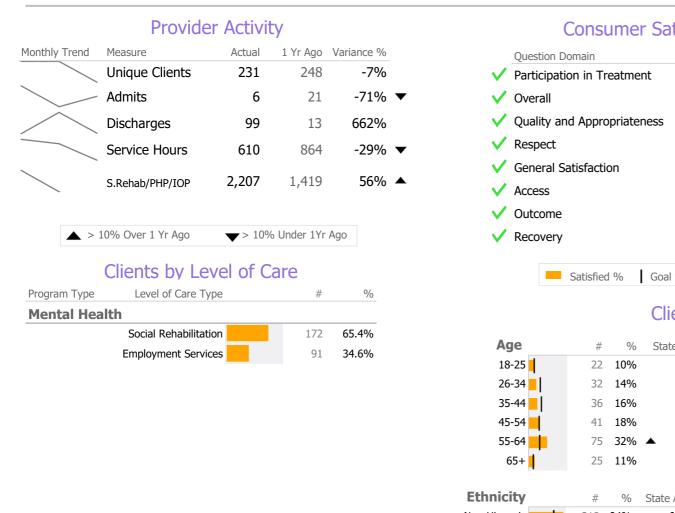
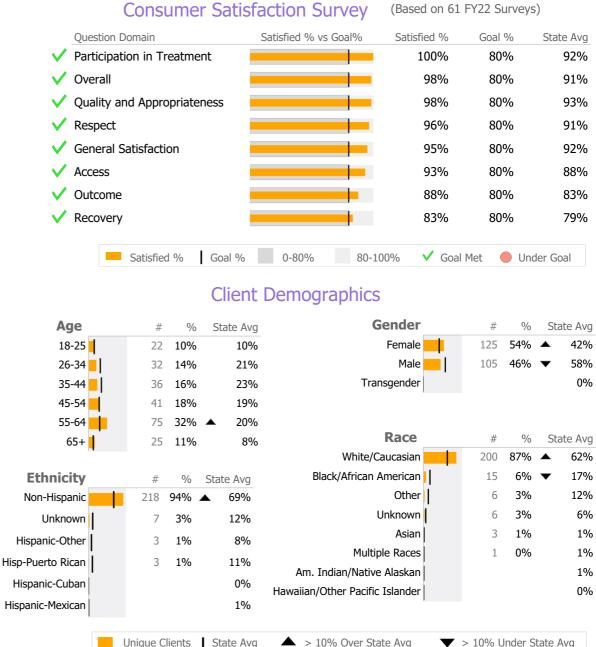
Reporting Period: July 2022 - September 2022 (Data as of Dec 16, 2022)





#### 810 Main St. Soc Re 504-281

Prime Time House Inc.

Mental Health - Social Rehabilitation - Social Rehabilitation

Connecticut Dept of Mental Health and Addiction Services Program Quality Dashboard

Reporting Period: July 2022 - September 2022 (Data as of Dec 16, 2022)

# **Program Activity**

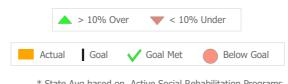
Measure	Actual	1 Yr Ago	Variance %	
Unique Clients	172	183	-6%	
Admits	5	10	-50%	•
Discharges	8	2	300%	•
Service Hours	467	497	-6%	
Social Rehab/PHP/IOP Davs	2,207	1,419	56%	•

#### Service Utilization



# Data Submitted to DMHAS by Month

Dala	Submitted	Sep % Months Submitted	IOHU	
	Jul Aug	Sep % Months Submitted		
Admissions		100%		
Discharges		67%		
Services		100%		
1 or more Records Submitted to DMHAS				



<sup>\*</sup> State Avg based on Active Social Rehabilitation Programs

Mental Health - Employment Services - Employment Services

Connecticut Dept of Mental Health and Addiction Services
Program Quality Dashboard

Reporting Period: July 2022 - September 2022 (Data as of Dec 16, 2022)

N/A

90%

85%

N/A 🔻

# **Program Activity**

Measure	Actual	1 Yr Ago	Variance %	
Unique Clients	91	95	-4%	
Admits	1	11	-91%	•
Discharges	91	11	727%	•
Service Hours	143	366	-61%	•

#### Recovery National Recovery Measures (NOMS) Actual % vs Goal % Actual % Goal % State Avg Actual vs Goal Actual **Employed** 44 48% 35% 49% 13% Service Utilization State Avg Actual % vs Goal % Actual Actual % Goal % Actual vs Goal

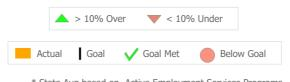
N/A

## **Data Submission Quality**

Data Entry	Actual	State Avg
✓ Valid NOMS Data	95%	93%
On-Time Periodic	Actua	l State Avg
6 Month Updates	N/A	80%

## Data Submitted to DMHAS by Month





<sup>\*</sup> State Avg based on Active Employment Services Programs

Clients Receiving Services