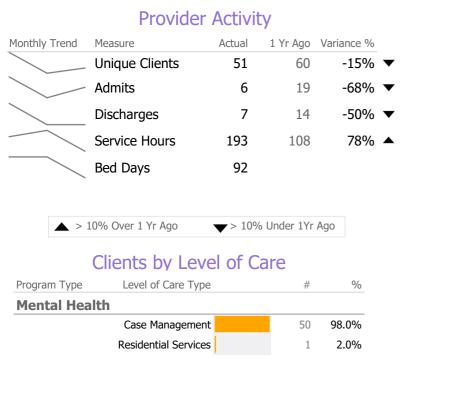
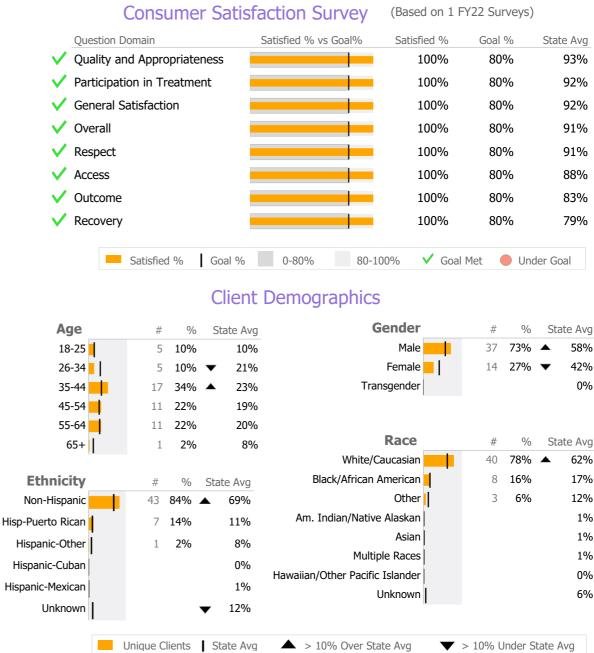
Connecticut Dept of Mental Health and Addiction Services
Provider Quality Dashboard

Reporting Period: July 2022 - September 2022 (Data as of Dec 16, 2022)





BOS 193 Units New London

New London Homeless Hospitality Center

Mental Health - Case Management - Supportive Housing - Scattered Site

Connecticut Dept of Mental Health and Addiction Services Program Quality Dashboard

Reporting Period: July 2022 - September 2022 (Data as of Dec 16, 2022)

Program Activity

Measure	Actual	1 Yr Ago	Variance %
Unique Clients	10	10	0%
Admits	-	-	
Discharges	-	-	
Service Hours	51	19	161%

Recovery

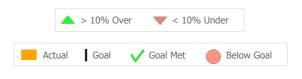
	National Recovery Measures (NOMS)	Actual % vs Goal %	Actual	Actual %	Goal %	State Avg	Actual vs Goal
V	Stable Living Situation		9	90%	85%	88%	5%
	Service Utilization						
		Actual % vs Goal %	Actual	Actual %	Goal %	State Avg	Actual vs Goal
/	Clients Receiving Services		10	100%	90%	91%	10%

Data Submission Quality

Data Entry	Actual	State Avg
✓ Valid NOMS Data	98%	6 97%
On-Time Periodic	Actua	al State Avg
6 Month Updates	90%	6 84%

Data Submitted to DMHAS by Month

	Jul	Aug	Sep	% Months Submitted
Admissions				0%
Discharges				0%
Services				33%
	1 or n	nore Reco	rds Sub	mitted to DMHAS



* State Avg based on Active Supportive Housing – Scattered Site Programs

FUSE - 19 Jay St

New London Homeless Hospitality Center

Mental Health - Case Management - Supportive Housing - Scattered Site

Connecticut Dept of Mental Health and Addiction Services Program Quality Dashboard

Reporting Period: July 2022 - September 2022 (Data as of Dec 16, 2022)

Program Activity

Measure	Actual	1 Yr Ago	Variance %	
Unique Clients	12	12	0%	
Admits	-	2	-100%	•
Discharges	1	1	0%	
Service Hours	61	52	18%	•

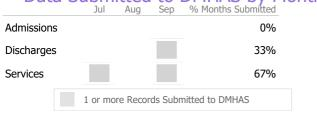
Recovery

	National Recovery Measures (NOMS)	Actual % vs Goal %	Actual	Actual %	Goal %	State Avg	Actual vs Goal
	Stable Living Situation		10	83%	85%	88%	-2%
	Service Utilization						
		Actual % vs Goal %	Actual	Actual %	Goal %	State Avg	Actual vs Goal
./	Clients Receiving Services		11	100%	90%	91%	10%

Data Submission Quality

Data Entry	Actual	State Avg
✓ Valid NOMS Data	98%	97%
On-Time Periodic	Actua	al State Avg
6 Month Updates	100%	84%

Data Submitted to DMHAS by Month





* State Avg based on Active Supportive Housing - Scattered Site Programs

Reporting Period: July 2022 - September 2022 (Data as of Dec 16, 2022)

Program Activity

Measure	Actual	1 Yr Ago	Variance %
Unique Clients	1		
Admits	-	-	
Discharges	-	-	
Service Hours	-	-	
Bed Days	92	-	

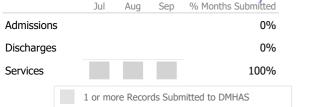
Data Submission Quality

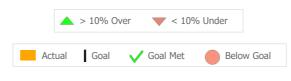
Data Entry	Actual S	State Avg
Valid NOMS Data	N/A	100%
On-Time Periodic	Actual	State Avg
6 Month Updates	0%	92%
Diagnosis	Actual	State Avg
✓ Valid Axis I Diagnosis	100%	95%

Discharge Outcomes



Data Submitted to DMHAS by Month





^{*} State Avg based on Active Residential Support Programs

Reporting Period: July 2022 - September 2022 (Data as of Dec 16, 2022)

Program Activity

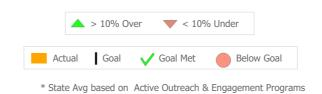
Measure	Actual	1 Yr Ago	Variance %
Unique Clients	16	27	-41% ▼
Admits	6	16	-63% ▼
Discharges	6	13	-54% ▼
Service Hours	4	5	-22% ▼

Service Engagement



Data Submitted to DMHAS by Month Jul Aug Sep Month Months Submitted





Social Innovation Fund

New London Homeless Hospitality Center

Mental Health - Case Management - Supportive Housing - Scattered Site

Connecticut Dept of Mental Health and Addiction Services Program Quality Dashboard

Reporting Period: July 2022 - September 2022 (Data as of Dec 16, 2022)

Program Activity

Measure	Actual	1 Yr Ago	Variance %	
Unique Clients	12	11	9%	
Admits	-	1	-100%	•
Discharges	-	-		
Service Hours	78	33	138%	•

Recovery

Clients Receiving Services		12	100%	90%	91%	10%
	Actual % vs Goal %	Actual	Actual %	Goal %	State Avg	Actual vs Goal
Service Utilization						
Stable Living Situation		10	83%	85%	88%	-2%
National Recovery Measures (NOMS)	Actual % Vs Goal %	Actual	Actual %	Goal %	State Avg	Actual vs Goal

Data Submission Quality

Data Entry	Actual 9	State Avg
✓ Valid NOMS Data	100%	97%
On-Time Periodic	Actual	State Avg
6 Month Updates	100%	84%

Data Submitted to DMHAS by Month





* State Avg based on Active Supportive Housing - Scattered Site Programs