Addiction

Reporting Period: July 2022 - September 2022 (Data as of Dec 16, 2022)

Provider Activity Monthly Trend Actual 1 Yr Ago Variance % Measure **Unique Clients** 187 181 3% 69 34 103% Admits 31 -52% ▼ Discharges 64 Service Hours 155 -58% ▼ 366 **Bed Days** 3,966 3,250 22% ▲ > 10% Over 1 Yr Ago > 10% Under 1Yr Ago Clients by Level of Care Program Type Level of Care Type % **Mental Health** Case Management 96 50.8% Residential Services 17 9.0%

Crisis Services

Residential Services

Case Management

11

49

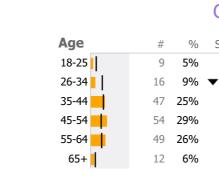
16


5.8%

25.9%

8.5%







%

State Avg

Gender

State Avg

10%

21%

23%

BOS 193 Units Middletown

Mercy Housing and Shelter Corporation

Mental Health - Case Management - Supportive Housing - Scattered Site

Connecticut Dept of Mental Health and Addiction Services Program Quality Dashboard

Reporting Period: July 2022 - September 2022 (Data as of Dec 16, 2022)

Program Activity

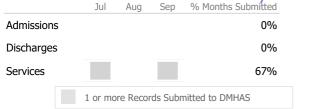
Measure	Actual	1 Yr Ago	Variance %	
Unique Clients	14	17	-18%	•
Admits	-	1	-100%	•
Discharges	-	2	-100%	•
Service Hours	32	60	-47%	•

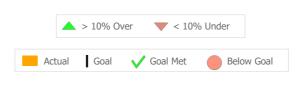
Recovery

	National Recovery Measures (NOMS)	Actual % vs Goal %	Actual	Actual %	Goal %	State Avg	Actual vs Goal
V	Stable Living Situation		12	86%	85%	88%	1%
	Service Utilization						
		Actual % vs Goal %	Actual	Actual %	Goal %	State Avg	Actual vs Goal
V	Clients Receiving Services		14	100%	90%	91%	10%

Data Submission Quality

Data Entry	Actual	State Avg
Valid NOMS Data	879	% 97%
On-Time Periodic	Actu	al State Avg
6 Month Updates	799	% 84%





^{*} State Avg based on Active Supportive Housing – Scattered Site Programs

Community Respite 615201

Mercy Housing and Shelter Corporation Mental Health - Crisis Services - Respite Bed Connecticut Dept of Mental Health and Addiction Services Program Quality Dashboard

Reporting Period: July 2022 - September 2022 (Data as of Dec 16, 2022)

Program Activity

Measure	Actual	1 Yr Ago	Variance %
Unique Clients	11	14	-21% ▼
Admits	7	6	17% 🔺
Discharges	3	7	-57% ▼
Bed Days	639	755	-15% 🔻

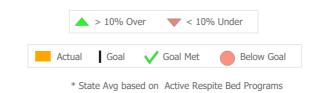
Discharge Outcomes



Bed Utilization







Friendship Day Center

Mercy Housing and Shelter Corporation

Addiction - Case Management - Outreach & Engagement

Connecticut Dept of Mental Health and Addiction Services Program Quality Dashboard

Reporting Period: July 2022 - September 2022 (Data as of Dec 16, 2022)

Program Activity

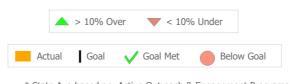
Measure	Actual	1 Yr Ago	Variance %
Unique Clients	16		
Admits	16	-	
Discharges	1	-	
Service Hours	3	-	

Service Engagement



Data Submitted to DMHAS by Month Admissions 100% Discharges 33% Services 0%

1 or more Records Submitted to DMHAS



^{*} State Avg based on Active Outreach & Engagement Programs

Hartford Supportive Housing 9 203

Mercy Housing and Shelter Corporation

Mental Health - Case Management - Supportive Housing - Scattered Site

Connecticut Dept of Mental Health and Addiction Services Program Quality Dashboard

Reporting Period: July 2022 - September 2022 (Data as of Dec 16, 2022)

Program Activity

Measure	Actual	1 Yr Ago	Variance %	
Unique Clients	8	9	-11%	•
Admits	-	-		
Discharges	-	-		
Service Hours	6	38	-84%	•

Recovery

V	Clients Receiving Services		8	100%	90%	91%	10%	
		Actual % vs Goal %	Actual	Actual %	Goal %	State Avg	Actual vs Goal	
	Service Utilization							
V	Stable Living Situation		8	100%	85%	88%	15%	•
	National Recovery Measures (NOMS)	Actual % vs Goal %	Actual	Actual %	Goal %	State Avg	Actual vs Goal	

Data Submission Quality

Data Entry	Actual State Avg	
✓ Valid NOMS Data	100% 979	%
On-Time Periodic	Actual State Av	/g
6 Month Updates	75% 849	%

Data Submitted to DMHAS by Month





* State Avg based on Active Supportive Housing – Scattered Site Programs

Homeless Outreach 615294

Mercy Housing and Shelter Corporation

Mental Health - Case Management - Outreach & Engagement

Connecticut Dept of Mental Health and Addiction Services Program Quality Dashboard

Reporting Period: July 2022 - September 2022 (Data as of Dec 16, 2022)

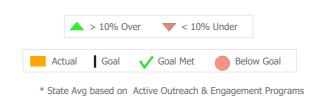
Program Activity

Measure	Actual	1 Yr Ago	Variance %	
Unique Clients	27	17	59% ▲	
Admits	11	-		
Discharges	-	-		
Service Hours	18	-		

Service Engagement







Reporting Period: July 2022 - September 2022 (Data as of Dec 16, 2022)

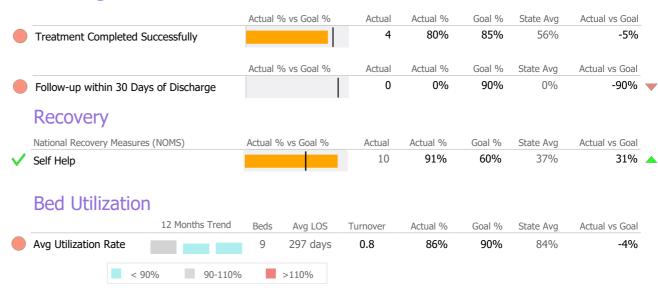
Program Activity

Measure	Actual	1 Yr Ago	Variance %
Unique Clients	11	11	0%
Admits	3	2	50% 🔺
Discharges	5	4	25% 🔺
Bed Days	711	682	4%

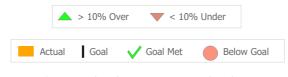
Data Submission Quality



Discharge Outcomes







^{*} State Avg based on Active AIDS Residential Programs

Middletown Supportive Housing HUD 22

Mercy Housing and Shelter Corporation

Mental Health - Case Management - Supportive Housing - Scattered Site

Connecticut Dept of Mental Health and Addiction Services Program Quality Dashboard

Reporting Period: July 2022 - September 2022 (Data as of Dec 16, 2022)

Program Activity

Measure	Actual	1 Yr Ago	Variance %	
Unique Clients	22	23	-4%	
Admits	-	1	-100%	•
Discharges	2	2	0%	
Service Hours	42	87	-52%	•

Recovery

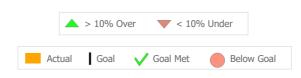
/	Clients Receiving Services		21	100%	90%	91%	10%
		Actual % vs Goal %	Actual	Actual %	Goal %	State Avg	Actual vs Goal
	Service Utilization						
V	Stable Living Situation		19	86%	85%	88%	1%
	National Recovery Measures (NOMS)	Actual % vs Goal %	Actual	Actual %	Goal %	State Avg	Actual vs Goal

Data Submission Quality

Data Entry	Actual	State Avg
✓ Valid NOMS Data	98%	97%
On-Time Periodic	Actual	State Avg
6 Month Updates	90%	84%

Data Submitted to DMHAS by Month





* State Avg based on Active Supportive Housing - Scattered Site Programs

Next Step Supportive Hsg615551

Mercy Housing and Shelter Corporation

Mental Health - Case Management - Supportive Housing - Scattered Site

Connecticut Dept of Mental Health and Addiction Services Program Quality Dashboard

Reporting Period: July 2022 - September 2022 (Data as of Dec 16, 2022)

Program Activity

Measure	Actual	1 Yr Ago	Variance %	
Unique Clients	18	20	-10%	
Admits	-	-		
Discharges	-	2	-100% 🔻	
Service Hours	36	81	-56% 🔻	

Recovery

V	Clients Receiving Services		18	100%	90%	91%	10%
		Actual % vs Goal %	Actual	Actual %	Goal %	State Avg	Actual vs Goal
	Service Utilization						
	Stable Living Situation		15	83%	85%	88%	-2%
	National Recovery Measures (NOMS)	Actual % vs Goal %	Actual	Actual %	Goal %	State Avg	Actual vs Goal

Data Submission Quality

Data Entry	Actual	State Avg
Valid NOMS Data	95%	97%
On-Time Periodic	Actual	State Avg
6 Month Updates	78%	84%

Data Submitted to DMHAS by Month





* State Avg based on Active Supportive Housing - Scattered Site Programs

Next Step Supportive Hsg615553

Mercy Housing and Shelter Corporation

Mental Health - Case Management - Supportive Housing - Scattered Site

Connecticut Dept of Mental Health and Addiction Services
Program Quality Dashboard

Reporting Period: July 2022 - September 2022 (Data as of Dec 16, 2022)

Program Activity

Measure	Actual	1 Yr Ago	Variance %	
Unique Clients	7	9	-22%	•
Admits	-	1	-100%	•
Discharges	-	2	-100%	•
Service Hours	19	23	-18%	•

Recovery

1	Clients Receiving Services		7	100%	90%	91%	10%	
		Actual % vs Goal %	Actual	Actual %	Goal %	State Avg	Actual vs Goal	
	Service Utilization							
	Stable Living Situation		5	71%	85%	88%	-14%	_
	National Recovery Measures (NOMS)	Actual % vs Goal %	Actual	Actual %	Goal %	State Avg	Actual vs Goal	

Data Submission Quality

Data Entry	Actual	State Avg
Valid NOMS Data	N/	A 97%
On-Time Periodic	Actu	al State Avg
6 Month Updates	579	6 84%

Data Submitted to DMHAS by Month





* State Avg based on Active Supportive Housing - Scattered Site Programs

Recovery House 903737

Mercy Housing and Shelter Corporation Addiction - Residential Services - Recovery House Connecticut Dept of Mental Health and Addiction Services Program Quality Dashboard

Reporting Period: July 2022 - September 2022 (Data as of Dec 16, 2022)

Program Activity

Measure	Actual	1 Yr Ago	Variance %	
Unique Clients	38	36	6%	
Admits	25	21	19%	•
Discharges	19	25	-24%	•
Bed Days	1,430	1,102	30%	•

Discharge Outcomes







The Haven at Charter Oak

Mercy Housing and Shelter Corporation

Mental Health - Residential Services - MH Intensive Res. Rehabilitation

Connecticut Dept of Mental Health and Addiction Services Program Quality Dashboard

Reporting Period: July 2022 - September 2022 (Data as of Dec 16, 2022)

Program Activity

Measure	Actual	1 Yr Ago	Variance %
Unique Clients	6		
Admits	6	-	
Discharges	-	-	
Bed Days	285	_	

Data Submission Quality

Data Entry	Actual	State Avg
Valid NOMS Data	96%	98%
On-Time Periodic	Actual	State Avg
6 Month Updates	N/A	91%
Diagnosis	Actual	State Avg
✓ Valid Axis I Diagnosis	100%	99%

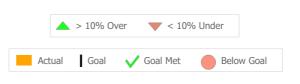
Discharge Outcomes

	Actual % vs Goal %	Actual	Actual %	Goal %	State Avg	Actual vs Goal
Treatment Completed Successfully		N/A	N/A	75%	64%	N/A
	Actual % vs Goal %	Actual	Actual %	Goal %	State Avg	Actual vs Goal
No Re-admit within 30 Days of Discharge		N/A	N/A	85%	81%	N/A
	Actual % vs Goal %	Actual	Actual %	Goal %	State Avg	Actual vs Goal
Follow-up within 30 Days of Discharge		N/A	N/A	90%	64%	N/A

Bed Utilization







^{*} State Avg based on Active MH Intensive Res. Rehabilitation Programs

Connecticut Dept of Mental Health and Addiction Services
Program Quality Dashboard

Mercy Housing and Shelter Corporation

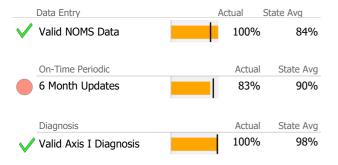
Mental Health - Residential Services - Supervised Apartments

Reporting Period: July 2022 - September 2022 (Data as of Dec 16, 2022)

Program Activity

Measure	Actual	1 Yr Ago	Variance %	
Unique Clients	11	10	10%	
Admits	1	1	0%	
Discharges	1	2	-50%	•
Bed Days	901	711	27%	•

Data Submission Quality



Discharge Outcomes

