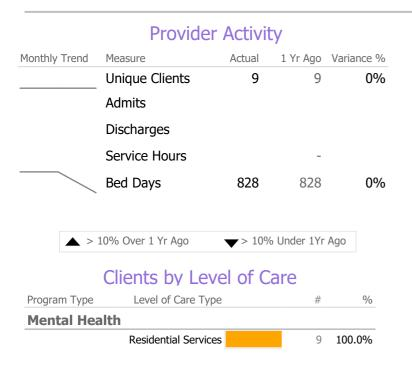
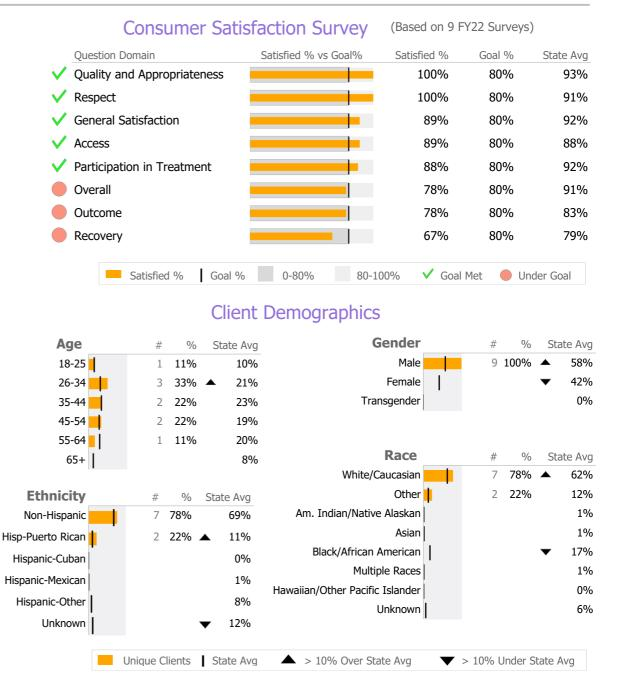
Reporting Period: July 2022 - September 2022 (Data as of Dec 16, 2022)





#### **Martin House - Recovery for Life - 255**

Martin House

Mental Health - Residential Services - Supervised Apartments

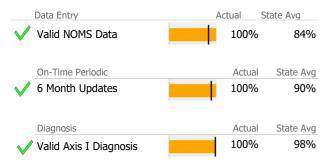
# Connecticut Dept of Mental Health and Addiction Services Program Quality Dashboard

Reporting Period: July 2022 - September 2022 (Data as of Dec 16, 2022)

## **Program Activity**

Measure	Actual	1 Yr Ago	Variance %	
Unique Clients	9	9	0%	
Admits	-	-		
Discharges	-	-		
Bed Days	828	828	0%	

# **Data Submission Quality**



## **Discharge Outcomes**

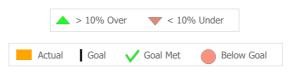
		Actual % vs Goal %	Actual	Actual %	Goal %	State Avg	Actual vs Goal
	Treatment Completed Successfully		N/A	N/A	60%	72%	N/A
		Actual % vs Goal %	Actual	Actual %	Goal %	State Avg	Actual vs Goal
	Follow-up within 30 Days of Discharge		N/A	N/A	90%	74%	N/A
	Recovery						
	National Recovery Measures (NOMS)	Actual % vs Goal %	Actual	Actual %	Goal %	State Avg	Actual vs Goal
<b>V</b>	Social Support		9	100%	60%	85%	40%
<b>\</b>	Stable Living Situation		9	100%	95%	93%	5%
	Employed		0	0%	25%	11%	-25%
	Bed Utilization  12 Months Trend	Beds Avg LOS	Turnover	Actual %	Goal %	State Avg	Actual vs Goal
<b>V</b>	Avg Utilization Rate	9 1,435 days	1.0	100%	90%	95%	10%
	< 90% 90-110%	>110%					

# Data Submitted to DMHAS by Month Jul Aug Sep Month Months Submitted

Admissions 0%

Discharges 0%

1 or more Records Submitted to DMHAS



<sup>\*</sup> State Avg based on Active Supervised Apartments Programs