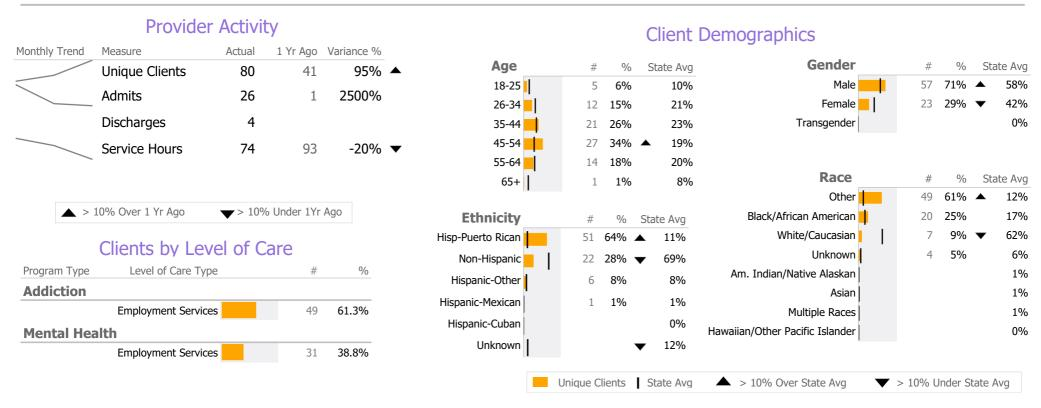
Hartford, CT

Reporting Period: July 2022 - September 2022 (Data as of Dec 16, 2022)



Survey Data Not Available

SOR-Employment

Hispanic Health Council

Addiction - Employment Services - Employment Services

Connecticut Dept of Mental Health and Addiction Services Program Quality Dashboard

Reporting Period: July 2022 - September 2022 (Data as of Dec 16, 2022)

Program Activity

Measure	Actual	1 Yr Ago	Variance %	
Unique Clients	49	41	20%	•
Admits	6	1	500%	•
Discharges	4	-		
Service Hours	72	93	-22%	•

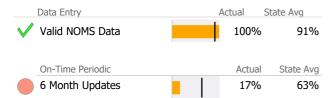
Recovery

	National Recovery Measures (NOMS)	Actual % vs Goal %	Actual	Actual %	Goal %	State Avg	Actual vs Goal
V	Employed		23	47%	35%	31%	12%

Service Utilization

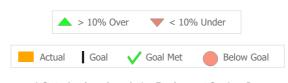


Data Submission Quality



Data Submitted to DMHAS by Month Jul Aug Sep % Months Submitted





* State Avg based on Active Employment Services Programs

Supported Employment

Hispanic Health Council

Mental Health - Employment Services - Employment Services

Connecticut Dept of Mental Health and Addiction Services Program Quality Dashboard

Reporting Period: July 2022 - September 2022 (Data as of Dec 16, 2022)

Program Activity

Measure	Actual	1 Yr Ago	Variance %
Unique Clients	31		
Admits	20	-	
Discharges	-	-	
Service Hours	2	_	

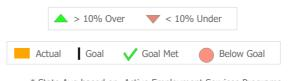
Recovery National Recovery Measures (NOMS) Actual % vs Goal % Actual % Goal % State Avg Actual vs Goal Actual **Employed** 16 52% 35% 49% 17% Service Utilization Actual % State Avg Actual % vs Goal % Actual Goal % Actual vs Goal Clients Receiving Services 3% 90% 85% -87%

Data Submission Quality

Data Entry	Actual	State Avg
✓ Valid NOMS Data	97%	93%
On-Time Periodic	Actual	State Avg
6 Month Updates	0%	80%

Data Submitted to DMHAS by Month





* State Avg based on Active Employment Services Programs