
Reporting Period: July 2022 - September 2022 (Data as of Dec 16, 2022)



Survey Data Not Available

2022 PSH

Hands on Hartford

Mental Health - Case Management - Supportive Housing - Scattered Site

Connecticut Dept of Mental Health and Addiction Services Program Quality Dashboard

Reporting Period: July 2022 - September 2022 (Data as of Dec 16, 2022)

Program Activity

Measure	Actual	1 Yr Ago	Variance %
Unique Clients	0		
Admits	-	-	
Discharges	-	-	
Service Hours	_	_	

Recovery

National Recovery Measures (NOMS)	Actual % vs Goal %	Actual	Actual %	Goal %	State Avg	Actual vs Goal	
Stable Living Situation		N/A	N/A	85%	88%	-85%	
Comica Utilization							

Service Utilization

	Actual % vs Goal %	Actual	Actual %	Goal %	State Avg	Actual vs Goal
Clients Receiving Services		N/A	N/A	90%	91%	N/A

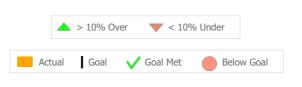
Data Submission Quality

Data Entry	Actual	State Avg
Valid NOMS Data	N/A	97%
On-Time Periodic	Actual	State Avg
6 Month Updates	N/A	84%

pata papinibolon quanty

Data Submitted to DMHAS by Month





^{*} State Avg based on Active Supportive Housing – Scattered Site Programs

Next Step Supportive Hsg605551

Hands on Hartford

Mental Health - Case Management - Supportive Housing - Scattered Site

Connecticut Dept of Mental Health and Addiction Services
Program Quality Dashboard

Reporting Period: July 2022 - September 2022 (Data as of Dec 16, 2022)

Program Activity

Measure	Actual	1 Yr Ago	Variance %
Unique Clients	5	5	0%
Admits	-	-	
Discharges	-	-	
Service Hours	-	29	-100%

Recovery

	National Recovery Measures (NOMS)	Actual % vs Goal %	Actual	Actual %	Goal %	State Avg	Actual vs Goal
V	Stable Living Situation		5	100%	85%	88%	15% 🔺
	Service Utilization						
		Actual % vs Goal %	Actual	Actual %	Goal %	State Avg	Actual vs Goal
	Clients Receiving Services		0	0%	90%	91%	N/A

Data Submission Quality

Data Entry	Actual	State Avg
Valid NOMS Data	N//	97%
On-Time Periodic	Actua	al State Avg
6 Month Updates	0%	84%

Data Submitted to DMHAS by Month

	Jul Aug	Sep % Months Submitted	
Admissions	i	0%	
Discharges		0%	
Services		0%	
	1 or more Record	ds Submitted to DMHAS	



* State Avg based on Active Supportive Housing – Scattered Site Programs

Reporting Period: July 2022 - September 2022 (Data as of Dec 16, 2022)

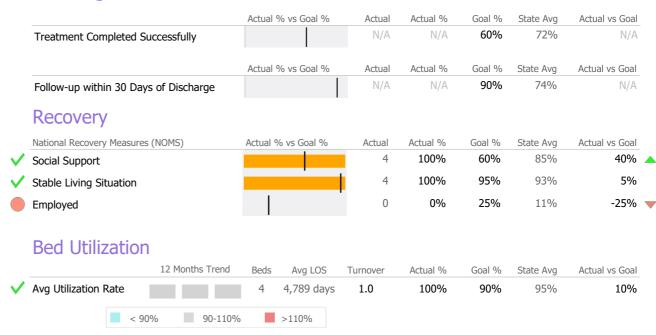
Program Activity

Measure	Actual	1 Yr Ago	Variance %
Unique Clients	4	4	0%
Admits	-	-	
Discharges	-	-	
Bed Days	368	368	0%

Data Submission Quality

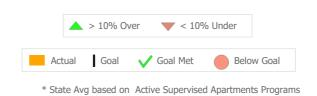
Data Entry	Actual S	State Avg
Valid NOMS Data	N/A	84%
On-Time Periodic	Actual	State Avg
6 Month Updates	0%	90%
Diagnosis	Actual	State Avg
√ Valid Axis I Diagnosis	100%	98%

Discharge Outcomes



Data Submitted to DMHAS by Month





Social Innovation Funded

Hands on Hartford

Mental Health - Case Management - Supportive Housing - Scattered Site

Connecticut Dept of Mental Health and Addiction Services
Program Quality Dashboard

Reporting Period: July 2022 - September 2022 (Data as of Dec 16, 2022)

Program Activity

Measure	Actual	1 Yr Ago	Variance %
Unique Clients	11	11	0%
Admits	-	-	
Discharges	-	-	
Service Hours	-	57	-100% 🔻

Recovery

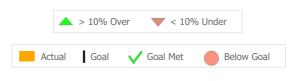
National Recovery Measures (NOMS	6) Actual % vs Goal %	Actual	Actual %	Goal %	State Avg	Actual vs Goal
Stable Living Situation		9	82%	85%	88%	-3%
Service Utilization						
	Actual % vs Goal %	Actual	Actual %	Goal %	State Avg	Actual vs Goal
Clients Receiving Services		0	0%	90%	91%	N/A

Data Submission Quality

Data Entry	Actual State Avg
Valid NOMS Data	N/A 97%
On-Time Periodic	Actual State Avg
6 Month Updates	0% 84%

Data Submitted to DMHAS by Month

	Jul Aug	Sep % Months Submitted			
Admissions	i	0%			
Discharges		0%			
Services		0%			
	1 or more Records Submitted to DMHAS				



* State Avg based on Active Supportive Housing – Scattered Site Programs