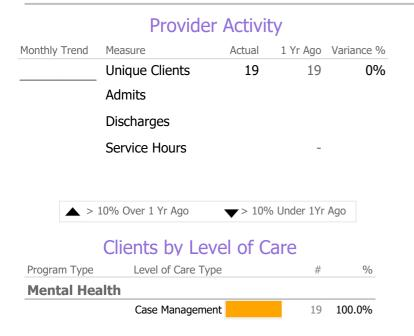
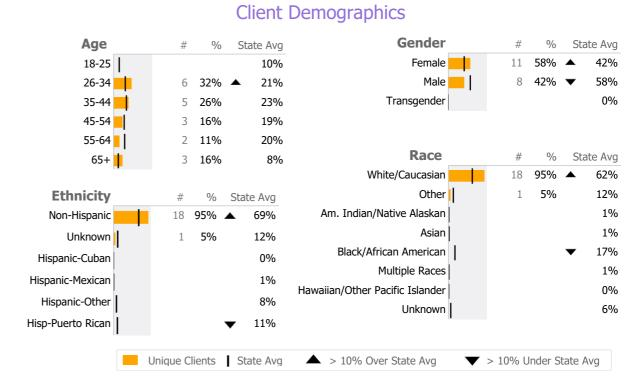
Reporting Period: July 2022 - September 2022 (Data as of Dec 16, 2022)





### Survey Data Not Available

#### **Clinical Case Management**

Day Kimball Hospital

Mental Health - Case Management - Standard Case Management

## Connecticut Dept of Mental Health and Addiction Services Program Quality Dashboard

Reporting Period: July 2022 - September 2022 (Data as of Dec 16, 2022)

# **Program Activity**

Measure	Actual	1 Yr Ago	Variance %
Unique Clients	19	19	0%
Admits	-	-	
Discharges	-	-	
Service Hours	-	-	

## **Data Submission Quality**

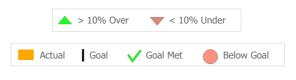
Data Entry	Actual	State Avg
Valid NOMS Data	N/A	95%
On Time Postedie	A -1	Charles Asses
On-Time Periodic	 Actua	al State Avg
6 Month Updates	0%	68%
Diagnosis	Actua	al State Avg

#### Discharge Outcomes

	Actual % vs Goal %	Actual	Actual %	Goal %	State Avg	Actual vs Goal	
Treatment Completed Successfully		N/A	N/A	50%	53%	N/A	
Recovery							
National Recovery Measures (NOMS)	Actual % vs Goal %	Actual	Actual %	Goal %	State Avg	Actual vs Goal	
Employed		0	0%	20%	20%	-20%	
Social Support		0	0%	60%	72%	-60%	_
Stable Living Situation	· 1	0	0%	80%	77%	-80%	
Service Utilization							
	Actual % vs Goal %	Actual	Actual %	Goal %	State Avg	Actual vs Goal	
Clients Receiving Services		0	0%	90%	75%	N/A	

#### Data Submitted to DMHAS by Month

	Jul	Aug	Sep	% Months Submitted
Admissions				0%
Discharges				0%
Services				0%
	1 or m	ore Recor	ds Subr	nitted to DMHAS



<sup>\*</sup> State Avg based on Active Standard Case Management Programs