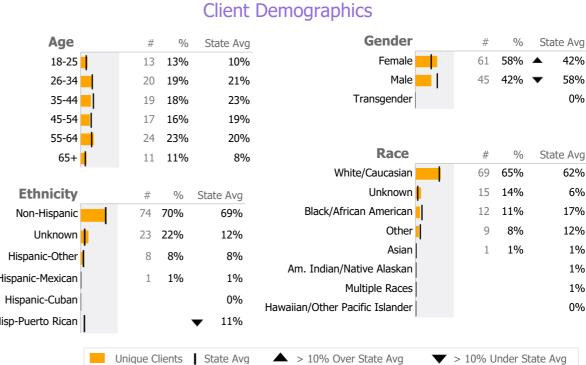
Reporting Period: July 2022 - September 2022 (Data as of Dec 16, 2022)

Provider Activity Actual 1 Yr Ago Variance % Monthly Trend Measure Age # **Unique Clients** 106 75 41% 🔺 18-25 13 13% 64% 🔺 Admits 90 55 26-34 20 19% Discharges 87% 🔺 88 47 35-44 19 18% 45-54 17 16% Service Hours 55-64 24 23% 65+ 11 11% ▲ > 10% Over 1 Yr Ago > 10% Under 1Yr Ago **Ethnicity** % 70% Non-Hispanic 74 Clients by Level of Care Unknown | 23 22% Program Type Level of Care Type % Hispanic-Other 8 8% **Mental Health** Hispanic-Mexican 1% Crisis Services 99 92.5% Hispanic-Cuban IOP 8 7.5% Hisp-Puerto Rican



Survey Data Not Available

152 West St. IOP 506-220

Danbury Hospital

Mental Health - IOP - Standard IOP

Connecticut Dept of Mental Health and Addiction Services Program Quality Dashboard

Reporting Period: July 2022 - September 2022 (Data as of Dec 16, 2022)

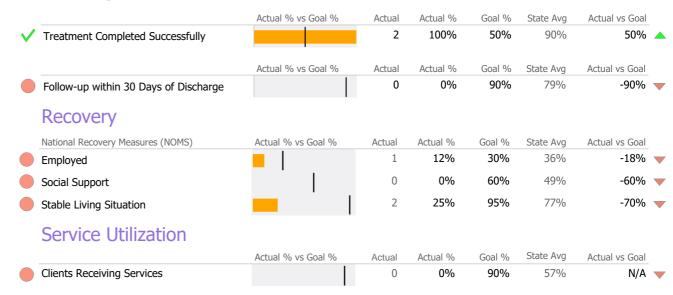
Program Activity

Measure	Actual	1 Yr Ago	Variance %	
Unique Clients	8	13	-38%	\blacksquare
Admits	2	6	-67%	•
Discharges	2	3	-33%	•
Service Hours	-	-		
Social Rehab/PHP/IOP Days	0	0		

Data Submission Quality

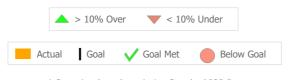
Data Entry	Actual S	tate Avg
Valid NOMS Data	80%	92%
On-Time Periodic	Actual	State Avg
6 Month Updates	0%	22%
Diagnosis	Actual	State Avg
✓ Valid Axis I Diagnosis	100%	100%

Discharge Outcomes



Data Submitted to DMHAS by Month





^{*} State Avg based on Active Standard IOP Programs

Program Activity

Measure	Actual	1 Yr Ago	Variance %	
Unique Clients	99	62	60%	•
Admits	88	49	80%	•
Discharges	86	44	95%	•

Crisis

		Actual % vs Goal %	Actual	Actual %	Goal %	State Avg	Actual vs Goal	
/	Evaluation within 1.5 hours of Request		15	88%	75%	65%	13%	_
/	Community Location Evaluation		17	100%	80%	73%	20%	
	Follow-up Service within 48 hours		3	21%	90%	64%	-69%	

Data Submitted to DMHAS by Month Admissions Discharges 100% 1 or more Records Submitted to DMHAS

