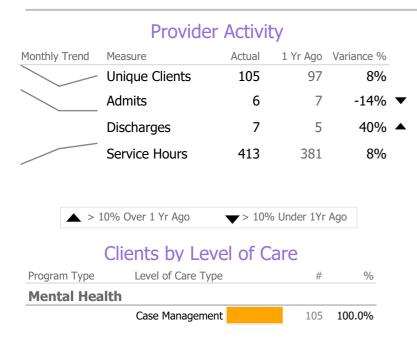

Reporting Period: July 2022 - September 2022 (Data as of Dec 16, 2022)





Client Demographics



Crescent Apts. -290

Central CT Coast YMCA

Mental Health - Case Management - Supportive Housing - Development

Connecticut Dept of Mental Health and Addiction Services Program Quality Dashboard

Reporting Period: July 2022 - September 2022 (Data as of Dec 16, 2022)

Program Activity

Measure	Actual	1 Yr Ago	Variance %	
Unique Clients	19	20	-5%	
Admits	2	1	100%	•
Discharges	1	2	-50%	•
Service Hours	86	97	-12%	•

Recovery

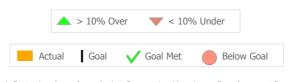
	National Recovery Measures (NOMS)	Actual % vs Goal %	Actual	Actual %	Goal %	State Avg	Actual vs Goal
/	Stable Living Situation		19	100%	85%	95%	15%
	Service Utilization						
		Actual % vs Goal %	Actual	Actual %	Goal %	State Avg	Actual vs Goal
V	Clients Receiving Services		19	100%	90%	89%	10%

Data Submission Quality

Data Entry	Actual	State Avg
✓ Valid NOMS Data	100%	99%
On-Time Periodic	Actua	State Avg
6 Month Updates	100%	84%

Data Submitted to DMHAS by Month Jul Aug Sep Month Months Submitted





* State Avg based on Active Supportive Housing – Development Programs

Reporting Period: July 2022 - September 2022 (Data as of Dec 16, 2022)

Program Activity

Measure	Actual	1 Yr Ago	Variance %
Unique Clients	18	18	0%
Admits	1	1	0%
Discharges	1	1	0%
Service Hours	99	88	13%

Recovery

/	Clients Receiving Services		17	100%	90%	89%	10%	
		Actual % vs Goal %	Actual	Actual %	Goal %	State Avg	Actual vs Goal	
	Service Utilization							
V	Stable Living Situation		18	100%	85%	95%	15%	
	National Recovery Measures (NOMS)	Actual % vs Goal %	Actual	Actual %	Goal %	State Avg	Actual vs Goal	

Data Submission Quality

Data Entry	Actual State Avg
✓ Valid NOMS Data	100% 99%
On-Time Periodic	Actual State Avg
6 Month Updates	100% 84%





^{*} State Avg based on Active Supportive Housing – Development Programs

Franklin Apartments 128292

Central CT Coast YMCA

Mental Health - Case Management - Supportive Housing - Development

Connecticut Dept of Mental Health and Addiction Services Program Quality Dashboard

Reporting Period: July 2022 - September 2022 (Data as of Dec 16, 2022)

Program Activity

Measure	Actual	1 Yr Ago	Variance %	
Unique Clients	24	23	4%	
Admits	1	1	0%	
Discharges	-	1	-100% ▼	
Service Hours	106	62	71% 🔺	

Recovery



Data Submission Quality

Data Entry	Actual State A	vg
✓ Valid NOMS Data	100%	99%
On-Time Periodic	Actual Sta	te Avg
6 Month Updates	95%	84%





^{*} State Avg based on Active Supportive Housing – Development Programs

Harrison Apartments

Central CT Coast YMCA

Mental Health - Case Management - Supportive Housing - Development

Connecticut Dept of Mental Health and Addiction Services
Program Quality Dashboard

Reporting Period: July 2022 - September 2022 (Data as of Dec 16, 2022)

Program Activity

Measure	Actual	1 Yr Ago	Variance %	
Unique Clients	30	28	7%	
Admits	-	1	-100%	•
Discharges	-	1	-100%	•
Service Hours	103	107	-3%	

Recovery

	National Recovery Measures (NOMS)	Actual % vs Goal %	Actual	Actual %	Goal %	State Avg	Actual vs Goal	
V	Stable Living Situation		30	100%	85%	95%	15%	_
	Service Utilization							
		Actual % vs Goal %	Actual	Actual %	Goal %	State Avg	Actual vs Goal	
V	Clients Receiving Services		29	97%	90%	89%	7%	

Data Submission Quality

Data Entry	Actual State Avg
✓ Valid NOMS Data	100% 99%
On-Time Periodic	Actual State Avg
6 Month Updates	100% 84%





^{*} State Avg based on Active Supportive Housing – Development Programs

Connecticut Dept of Mental Health and Addiction Services
Program Quality Dashboard

Mental Health - Case Management - Supportive Housing - Scattered Site

Reporting Period: July 2022 - September 2022 (Data as of Dec 16, 2022)

Program Activity

Measure	Actual	1 Yr Ago	Variance %	
Unique Clients	9	4	125% 🔺	•
Admits	2	2	0%	
Discharges	2	-		
Service Hours	15	11	43% 🔺	

Recovery

,	Clients Receiving Services	Actual 70 V3 Godi 70	7101001	100%	90%	91%	10%	
		Actual % vs Goal %	Actual	Actual %	Goal %	State Ava	Actual vs Goal	
	Service Utilization							
	Stable Living Situation		6	67%	85%	88%	-18%	
	National Recovery Measures (NOMS)	Actual % vs Goal %	Actual	Actual %	Goal %	State Avg	Actual vs Goal	

Data Submission Quality

Data Entry	Actual	State Avg
✓ Valid NOMS Data	100%	% 97%
On-Time Periodic	Actu	al State Avg
6 Month Updates	83%	% 84%

Data Submitted to DMHAS by Month





* State Avg based on Active Supportive Housing – Scattered Site Programs

ODFC 0324

Central CT Coast YMCA

Mental Health - Case Management - Supportive Housing - Scattered Site

Connecticut Dept of Mental Health and Addiction Services Program Quality Dashboard

Goal %

90%

State Avg

91%

Actual vs Goal

N/A 🔻

Reporting Period: July 2022 - September 2022 (Data as of Dec 16, 2022)

Actual %

N/A

N/A

Program Activity

Measure	Actual	1 Yr Ago	Variance %
Unique Clients	0		
Admits	-	-	
Discharges	-	-	
Service Hours	_	_	

Recovery	7
----------	---

Clients Receiving Services

National Recovery Measures (NOMS)	Actual % vs Goal %	Actual	Actual %	Goal %	State Avg	Actual vs Goal	
Stable Living Situation		N/A	N/A	85%	88%	-85%	
Service Utilization							

Actual % vs Goal %

Data Submission Quality

Data Entry	Actual State Avg
Valid NOMS Data	N/A 97%
On-Time Periodic	Actual State Avg
6 Month Updates	N/A 84%





^{*} State Avg based on Active Supportive Housing - Scattered Site Programs

Connecticut Dept of Mental Health and Addiction Services
Program Quality Dashboard

Mental Health - Case Management - Supportive Housing - Scattered Site

Reporting Period: July 2022 - September 2022 (Data as of Dec 16, 2022)

Program Activity

Measure	Actual	1 Yr Ago	Variance %	
Unique Clients	5	5	0%	
Admits	-	1	-100% ~	
Discharges	3	-		
Service Hours	4	18	-76% ▼	

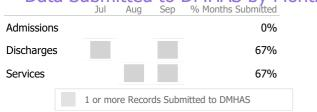
Recovery

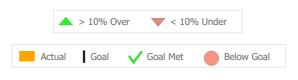
	National Recovery Measures (NOMS)	Actual % vs Goal %	Actual	Actual %	Goal %	State Avg	Actual vs Goal
	Stable Living Situation		4	80%	85%	88%	-5%
	Service Utilization						
		Actual % vs Goal %	Actual	Actual %	Goal %	State Avg	Actual vs Goal
./	Clients Receiving Services		2	100%	90%	91%	10%

Data Submission Quality

Data Entry	Actual State Avg	
✓ Valid NOMS Data	100% 97%	
On-Time Periodic	Actual State Avg	
6 Month Updates	100% 84%	

Data Submitted to DMHAS by Month





* State Avg based on Active Supportive Housing - Scattered Site Programs