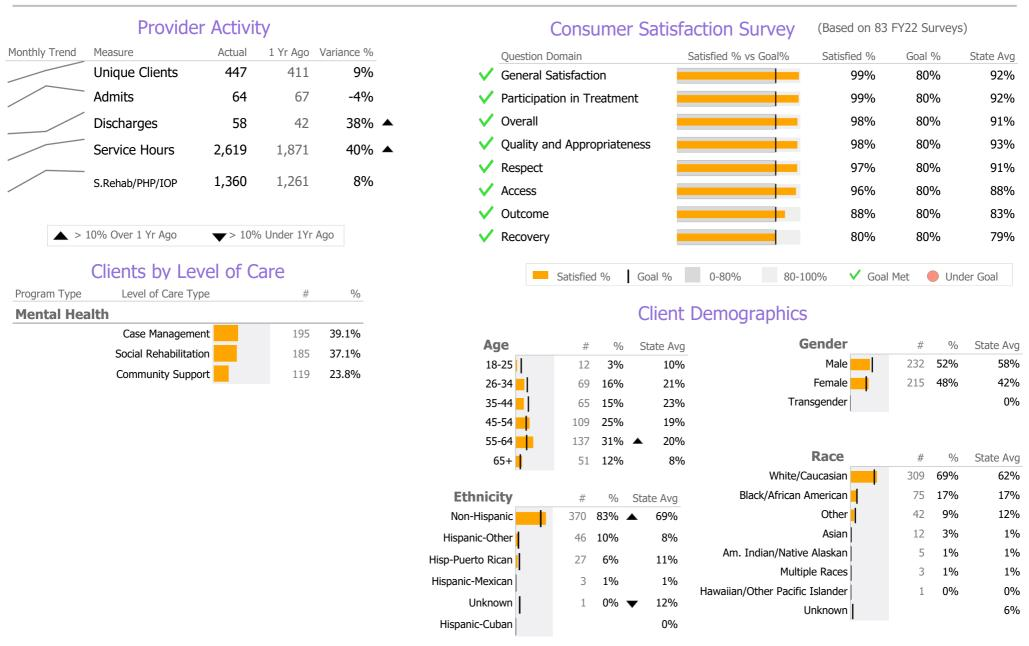
Connecticut Dept of Mental Health and Addiction Services
Provider Quality Dashboard

Reporting Period: July 2022 - September 2022 (Data as of Dec 16, 2022)

▲ > 10% Over State Avg

▼ > 10% Under State Avg



Unique Clients State Avg

CCR/FUSE

Catholic Charities of Fairfield County Inc.

Mental Health - Case Management - Supportive Housing - Development

Connecticut Dept of Mental Health and Addiction Services Program Quality Dashboard

Reporting Period: July 2022 - September 2022 (Data as of Dec 16, 2022)

Program Activity

Measure	Actual	1 Yr Ago	Variance %
Unique Clients	8	8	0%
Admits	1	-	
Discharges	-	-	
Service Hours	137	14	

Recovery

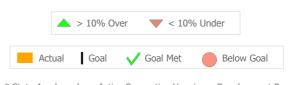
	National Recovery Measures (NOMS)	Actual % vs Goal %	Actual	Actual %	Goal %	State Avg	Actual vs Goal
\	Stable Living Situation		7	88%	85%	95%	3%
	Service Utilization						
		Actual % vs Goal %	Actual	Actual %	Goal %	State Avg	Actual vs Goal
	Clients Receiving Services		8	100%	90%	89%	10%

Data Submission Quality

Data Entry	Actual	State Avg
✓ Valid NOMS Data	100%	99%
On-Time Periodic	Actual	State Avg
√ 6 Month Updates	100%	84%

Data Submitted to DMHAS by Month Jul Aug Sep Month Months Submitted





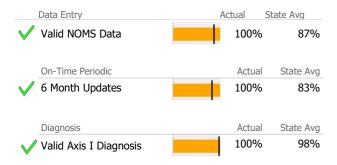
* State Avg based on Active Supportive Housing – Development Programs

Reporting Period: July 2022 - September 2022 (Data as of Dec 16, 2022)

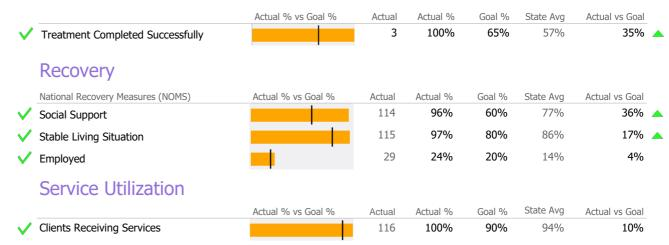
Program Activity

Measure	Actual	1 Yr Ago	Variance %	
Unique Clients	119	122	-2%	
Admits	8	7	14%	•
Discharges	3	7	-57%	•
Service Hours	1,938	1,259	54%	•

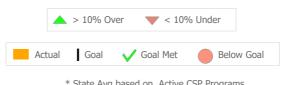
Data Submission Quality



Discharge Outcomes







^{*} State Avg based on Active CSP Programs

Conger Program Next Step502562

Catholic Charities of Fairfield County Inc.

Mental Health - Case Management - Supportive Housing - Scattered Site

Connecticut Dept of Mental Health and Addiction Services Program Quality Dashboard

Reporting Period: July 2022 - September 2022 (Data as of Dec 16, 2022)

Program Activity

Measure	Actual	1 Yr Ago	Variance %	
Unique Clients	9	8	13%	•
Admits	-	-		
Discharges	2	-		
Service Hours	11	48	-77%	•

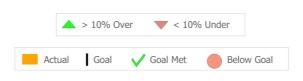
Recovery

	National Recovery Measures (NOMS)	Actual % vs Goal %	Actual	Actual %	Goal %	State Avg	Actual vs Goal
V	Stable Living Situation		8	89%	85%	88%	4%
	Service Utilization						
		Actual % vs Goal %	Actual	Actual %	Goal %	State Avg	Actual vs Goal
/	Clients Receiving Services		7	100%	90%	91%	10%

Data Submission Quality

Data Entry	Actual State Avg
✓ Valid NOMS Data	100% 97%
On-Time Periodic	Actual State Avg
6 Month Updates	100% 84%





^{*} State Avg based on Active Supportive Housing - Scattered Site Programs

DRA-2

Catholic Charities of Fairfield County Inc.

Mental Health - Case Management - Supportive Housing - Scattered Site

Connecticut Dept of Mental Health and Addiction Services Program Quality Dashboard

Reporting Period: July 2022 - September 2022 (Data as of Dec 16, 2022)

Program Activity

Measure	Actual	1 Yr Ago	Variance %	
Unique Clients	8	8	0%	
Admits	-	1	-100%	•
Discharges	1	-		
Service Hours	98	124	-21%	•

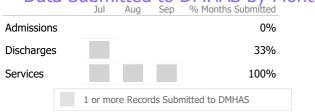
Recovery

	National Recovery Measures (NOMS)	Actual % vs Goal %	Actual	Actual %	Goal %	State Avg	Actual vs Goal
\	Stable Living Situation		8	100%	85%	88%	15%
	Service Utilization						
		Actual % vs Goal %	Actual	Actual %	Goal %	State Avg	Actual vs Goal
/	Clients Receiving Services		7	100%	90%	91%	10%

Data Submission Quality

Data Entry	Actual State Avg
✓ Valid NOMS Data	100% 97%
On-Time Periodic	Actual State Avg
6 Month Updates	100% 84%

Data Submitted to DMHAS by Month





* State Avg based on Active Supportive Housing - Scattered Site Programs

FUSE 502557

Catholic Charities of Fairfield County Inc.

Mental Health - Case Management - Supportive Housing - Scattered Site

Connecticut Dept of Mental Health and Addiction Services Program Quality Dashboard

Reporting Period: July 2022 - September 2022 (Data as of Dec 16, 2022)

Program Activity

Measure	Actual	1 Yr Ago	Variance %	
Unique Clients	35	35	0%	
Admits	-	1	-100%	•
Discharges	2	1	100%	•
Service Hours	153	133	15%	•

Recovery

	National Recovery Measures (NOMS)	Actual % vs Goal %	Actual	Actual %	Goal %	State Avg	Actual vs Goal
/	Stable Living Situation		32	91%	85%	88%	6%
	Service Utilization						
		Actual % vs Goal %	Actual	Actual %	Goal %	State Avg	Actual vs Goal
	Clients Receiving Services		32	97%	90%	91%	7%

Data Submission Quality

Data Entry	Actual	State Avg
✓ Valid NOMS Data	100%	97%
On-Time Periodic	Actua	l State Avg
6 Month Updates	94%	84%

Data Submitted to DMHAS by Month





* State Avg based on Active Supportive Housing – Scattered Site Programs

Mental Health - Case Management - Outreach & Engagement

Connecticut Dept of Mental Health and Addiction Services Program Quality Dashboard

Reporting Period: July 2022 - September 2022 (Data as of Dec 16, 2022)

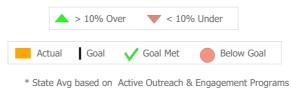
Program Activity

Measure	Actual	1 Yr Ago	Variance %	
Unique Clients	27	20	35% 🔺	
Admits	11	10	10%	
Discharges	8	3	167% 🔺	
Service Hours	52	21	150% 🔺	

Service Engagement







New Heights Soc Re 502-280

Catholic Charities of Fairfield County Inc.

Mental Health - Social Rehabilitation - Social Rehabilitation

Connecticut Dept of Mental Health and Addiction Services Program Quality Dashboard

Reporting Period: July 2022 - September 2022 (Data as of Dec 16, 2022)

Program Activity

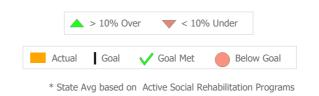
Measure	Actual	1 Yr Ago	Variance %
Unique Clients	185	166	11% 🔺
Admits	11	22	-50% ▼
Discharges	21	17	24% 🔺
Service Hours	4	27	-85% ▼
Social Rehab/PHP/IOP Days	1,360	1,261	8%

Service Utilization



Data Submitted to DMHAS by Month Jul Aug Sep Month Months Submitted





Next Steps Supportive Hsg, Bridgeport

Catholic Charities of Fairfield County Inc.

Mental Health - Case Management - Supportive Housing - Development

Connecticut Dept of Mental Health and Addiction Services Program Quality Dashboard

N/A 🔻

Reporting Period: July 2022 - September 2022 (Data as of Dec 16, 2022)

Program Activity

Measure	Actual	1 Yr Ago	Variance %	
Unique Clients	13	15	-13%	lacktriangle
Admits	-	5	-100%	•
Discharges	1	-		
Service Hours	-	81	-100%	•

F	Re	C)\	/e	ry	



Data Submission Quality

Data Entry	Actual	l State Avg	
✓ Valid NOMS Data	10	00% 99%	
On-Time Periodic	Ad	ctual State Avg	
6 Month Updates	4	42% 84%	





^{*} State Avg based on Active Supportive Housing - Development Programs

Connecticut Dept of Mental Health and Addiction Services
Program Quality Dashboard

Reporting Period: July 2022 - September 2022 (Data as of Dec 16, 2022)

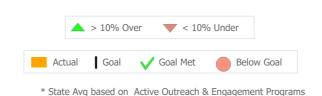
Program Activity

Measure	Actual	1 Yr Ago	Variance %
Unique Clients	86	81	6%
Admits	30	21	43% 🔺
Discharges	19	14	36% ▲
Service Hours	176	153	15% 🔺

Service Engagement



	Jul Aug	Sep % Months Submitted	Oritir
Admissions		100%	
Discharges		100%	
Services		100%	
	1 or more Recor	rds Submitted to DMHAS	



PILOTS Scattered Site 502-553

Catholic Charities of Fairfield County Inc.

Mental Health - Case Management - Supportive Housing - Scattered Site

Connecticut Dept of Mental Health and Addiction Services
Program Quality Dashboard

Reporting Period: July 2022 - September 2022 (Data as of Dec 16, 2022)

Program Activity

Measure	Actual	1 Yr Ago	Variance %	
Unique Clients	7	2	250% 🔺	
Admits	-	-		
Discharges	1	-		
Service Hours	32	11		

	\/
Recover	У

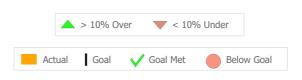
	National Recovery Measures (NOMS)	Actual % vs Goal %	Actual	Actual %	Goal %	State Avg	Actual vs Goal	
V	Stable Living Situation		7	100%	85%	88%	15%	_
	Service Utilization							
		Actual % vs Goal %	Actual	Actual %	Goal %	State Avg	Actual vs Goal	
/	Clients Receiving Services		6	100%	90%	91%	10%	

Data Submission Quality

Data Entry	Actual	State Avg
✓ Valid NOMS Data	100%	6 97%
On-Time Periodic	Actua	al State Avg
6 Month Updates	67%	6 84%

Data Submitted to DMHAS by Month





* State Avg based on Active Supportive Housing - Scattered Site Programs

Mental Health - Case Management - Outreach & Engagement

Connecticut Dept of Mental Health and Addiction Services Program Quality Dashboard

Reporting Period: July 2022 - September 2022 (Data as of Dec 16, 2022)

Program Activity

Measure	Actual	1 Yr Ago	Variance %
Unique Clients	4		
Admits	3	-	
Discharges	-	-	
Service Hours	18	-	

Service Engagement





