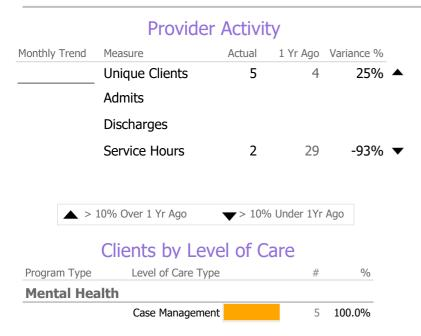
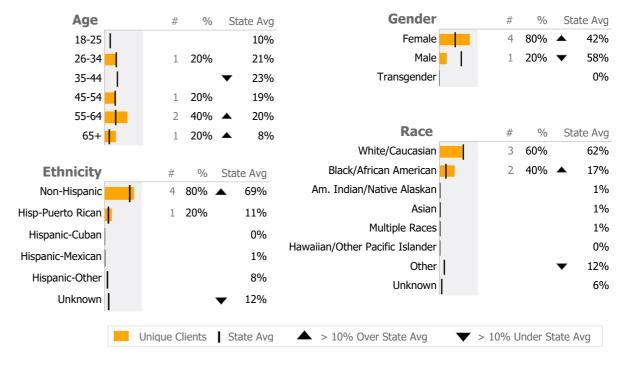
Reporting Period: July 2022 - September 2022 (Data as of Dec 16, 2022)





Client Demographics



Next Steps Supportive Housing - Pilots

Beth El Center Inc.

Mental Health - Case Management - Supportive Housing - Development

Connecticut Dept of Mental Health and Addiction Services Program Quality Dashboard

Goal %

90%

State Avg

89%

Actual vs Goal

10%

Reporting Period: July 2022 - September 2022 (Data as of Dec 16, 2022)

Actual %

100%

Program Activity

Measure	Actual	1 Yr Ago	Variance %	
Unique Clients	5	4	25% 🔺	•
Admits	-	-		
Discharges	-	-		
Service Hours	2	29	-93% ▼	7

Recovery

Clients Receiving Services

	National Recovery Measures (NOMS)	Actual % vs Goal %	Actual	Actual %	Goal %	State Avg	Actual vs Goal	
✓	Stable Living Situation		5	100%	85%	95%	15%	_
	Service Utilization							

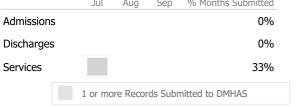
Actual

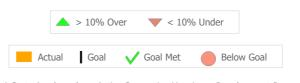
Actual % vs Goal %

Data Submission Quality

Data Entry	Actual State Avg
Valid NOMS Data	N/A 99%
On-Time Periodic	Actual State Avg
6 Month Updates	80% 84%

Data Submitted to DMHAS by Month Jul Aug Sep Month Months Submitted





* State Avg based on Active Supportive Housing – Development Programs