### **Yale University-Behavioral Health**

New Haven, CT

Connecticut Dept of Mental Health and Addiction Services Provider Quality Dashboard

Reporting Period: July 2021 - June 2022 (Data as of Oct 03, 2022)

#### **Provider Activity** Monthly Trend Actual 1 Yr Ago Variance % Measure **Unique Clients** 303 315 -4% Admits 43 72 **-40%** ▼ Discharges 67 56 20% Service Hours 2,279 **-14%** ▼ 2,655 ▲ > 10% Over 1 Yr Ago > 10% Under 1Yr Ago Clients by Level of Care Program Type Level of Care Type % **Mental Health**

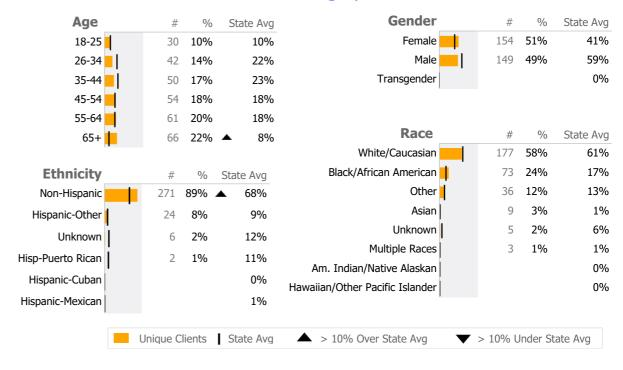
Outpatient

303

100.0%



# **Client Demographics**



#### **Outpatient Services 917-210**

Yale University-Behavioral Health

Mental Health - Outpatient - Standard Outpatient

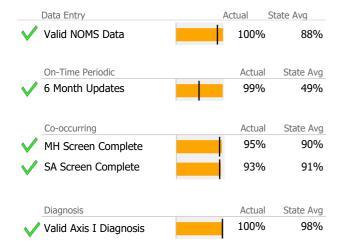
Connecticut Dept of Mental Health and Addiction Services Program Quality Dashboard

Reporting Period: July 2021 - June 2022 (Data as of Oct 03, 2022)

### **Program Activity**

Measure	Actual	1 Yr Ago	Variance %	
Unique Clients	303	315	-4%	
Admits	43	72	-40%	•
Discharges	67	56	20%	•
Service Hours	2,279	2,655	-14%	•

## **Data Submission Quality**

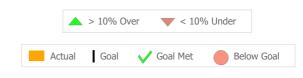


### **Discharge Outcomes**

	Actual % vs Goal %	Actual	Actual %	Goal %	State Avg	Actual vs Goal	
Treatment Completed Successfully		31	46%	50%	41%	-4%	
Recovery							
National Recovery Measures (NOMS)	Actual % vs Goal %	Actual	Actual %	Goal %	State Avg	Actual vs Goal	
✓ Social Support		287	94%	60%	62%	34%	4
✓ Stable Living Situation		301	99%	95%	73%	4%	
✓ Employed		97	32%	30%	26%	2%	
Service Utilization							
	Actual % vs Goal %	Actual	Actual %	Goal %	State Avg	Actual vs Goal	
✓ Clients Receiving Services		237	100%	90%	84%	10%	
Service Engagement							
Outpatient	Actual % vs Goal %	Actual	Actual %	Goal %	State Avg	Actual vs Goal	
✓ 2 or more Services within 30 days		38	88%	75%	79%	13%	4

Data Submitted to DMHAS by Month

Date	u	Jul	Aug	Sep	Oct	Nov	Dec	Jan	Feb	Mar	Apr	May	Jun	% Months Submitted
Admissions	5													100%
Discharges	6													100%
Services														100%
	1 or more Records Submitted to DMHAS													



<sup>\*</sup> State Avg based on 74 Active Standard Outpatient Programs