### **United Community and Family Services**

Norwich, CT

Connecticut Dept of Mental Health and Addiction Services
Provider Quality Dashboard

Reporting Period: July 2021 - June 2022 (Data as of Oct 03, 2022)

#### **Provider Activity** Monthly Trend Actual 1 Yr Ago Variance % Measure **Unique Clients** 86 86 0% Admits 36 28 29% 🔺 49 33 48% Discharges Service Hours **-17%** ▼ 1,072 1,286 ▲ > 10% Over 1 Yr Ago > 10% Under 1Yr Ago Clients by Level of Care Program Type Level of Care Type % Addiction

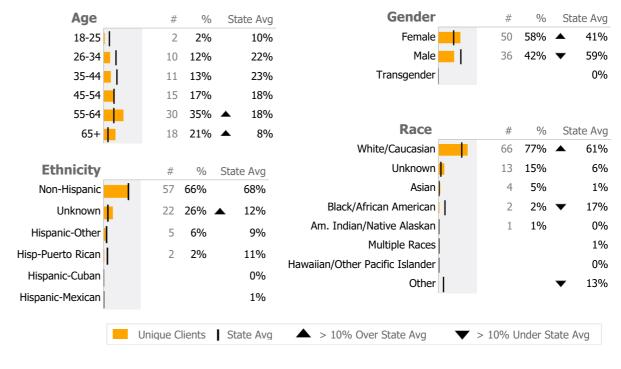
Outpatient

86

100.0%



# Client Demographics



#### **Bettors Choice OP Gam 423740**

United Community and Family Services

Addiction - Outpatient - Gambling Outpatient

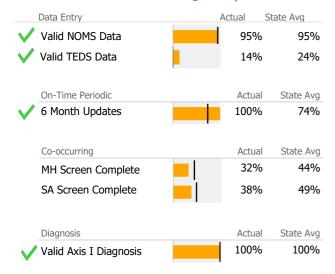
Connecticut Dept of Mental Health and Addiction Services Program Quality Dashboard

Reporting Period: July 2021 - June 2022 (Data as of Oct 03, 2022)

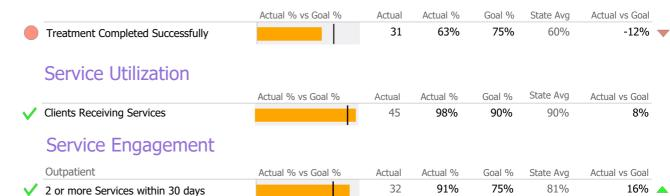
# **Program Activity**

Measure	Actual	1 Yr Ago	Variance %	
Unique Clients	86	86	0%	
Admits	36	28	29%	•
Discharges	49	33	48%	•
Service Hours	1,072	1,286	-17%	•

# **Data Submission Quality**

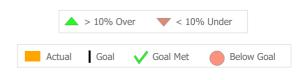


### **Discharge Outcomes**



Data Submitted to DMHAS by Month





<sup>\*</sup> State Avg based on 7 Active Gambling Outpatient Programs