### **Thames Valley Council for Comm Action Inc**

Jewett City, CT


Connecticut Dept of Mental Health and Addiction Services
Provider Quality Dashboard

Reporting Period: July 2021 - June 2022 (Data as of Oct 03, 2022)

#### **Provider Activity** Monthly Trend Actual 1 Yr Ago Variance % Measure **Unique Clients** 17 17 0% Admits 1 1 0% Discharges 3 1 200% Service Hours 362 612 **-41%** ▼ ▲ > 10% Over 1 Yr Ago > 10% Under 1Yr Ago Clients by Level of Care Program Type Level of Care Type % **Mental Health** Case Management 17 100.0%



# **Client Demographics**



### **Next Steps Supportive Housing**

Thames Valley Council for Comm Action Inc

Mental Health - Case Management - Supportive Housing - Scattered Site

Connecticut Dept of Mental Health and Addiction Services Program Quality Dashboard

Reporting Period: July 2021 - June 2022 (Data as of Oct 03, 2022)

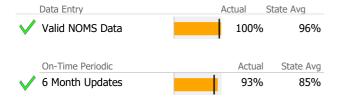
# Program Activity

Measure	Actual	1 Yr Ago	Variance %
Unique Clients	17	17	0%
Admits	1	1	0%
Discharges	3	1	200% 🔺
Service Hours	362	612	-41% <b>▼</b>

# Recovery

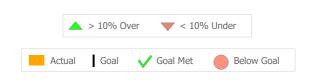
	National Recovery Measures (NOMS)	Actual % vs Goal %	Actual	Actual %	Goal %	State Avg	Actual vs Goal
<b>V</b>	Stable Living Situation		16	94%	85%	87%	9%
	Service Utilization						
		Actual % vs Goal %	Actual	Actual %	Goal %	State Avg	Actual vs Goal
<b>V</b>	Clients Receiving Services		14	100%	90%	97%	10%

# **Data Submission Quality**



### Data Submitted to DMHAS by Month





<sup>\*</sup> State Avg based on 110 Active Supportive Housing – Scattered Site Programs