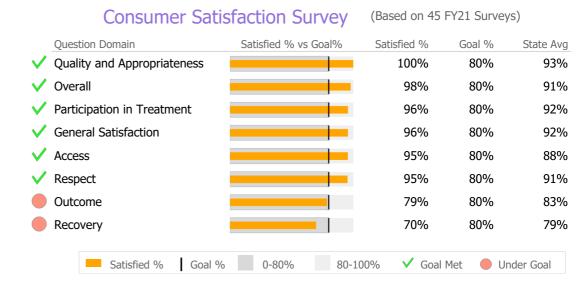
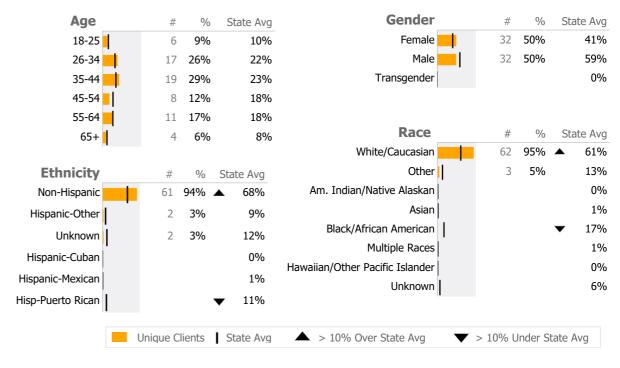
Connecticut Dept of Mental Health and Addiction Services
Provider Quality Dashboard

Reporting Period: July 2021 - June 2022 (Data as of Oct 03, 2022)

Provider Activity 1 Yr Ago Variance % Monthly Trend Actual Measure **Unique Clients** 65 **-17%** ▼ Admits 25 -4% 32 **-18%** ▼ Discharges Service Hours 701 798 **-12%** ▼ ▲ > 10% Over 1 Yr Ago > 10% Under 1Yr Ago Clients by Level of Care Program Type Level of Care Type % Addiction 65 100.0% Outpatient



Client Demographics



Substance Abuse Outpt. 947200

Stafford Family Services

Addiction - Outpatient - Standard Outpatient

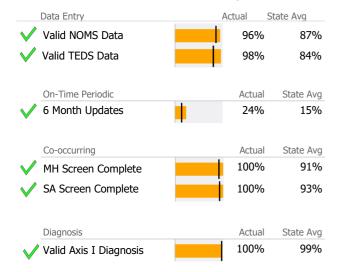
Connecticut Dept of Mental Health and Addiction Services Program Quality Dashboard

Reporting Period: July 2021 - June 2022 (Data as of Oct 03, 2022)

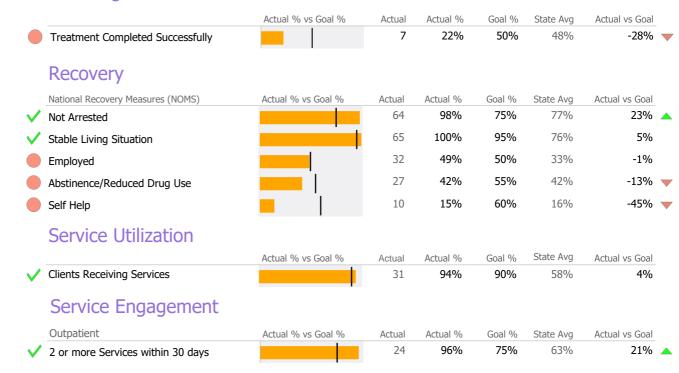
Program Activity

Measure	Actual	1 Yr Ago	Variance %	
Unique Clients	65	78	-17%	•
Admits	25	26	-4%	
Discharges	32	39	-18%	•
Service Hours	701	798	-12%	•

Data Submission Quality

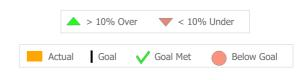


Discharge Outcomes



Data Submitted to DMHAS by Month

Data	Jul	Aug	Sep	Oct	Nov	Dec	Jan	Feb	Mar	Apr	May	Jun	% Months Submitted
Admissions													92%
Discharges													100%
Services													100%
	1 or more Records Submitted to DMHAS												



^{*} State Avg based on 117 Active Standard Outpatient Programs