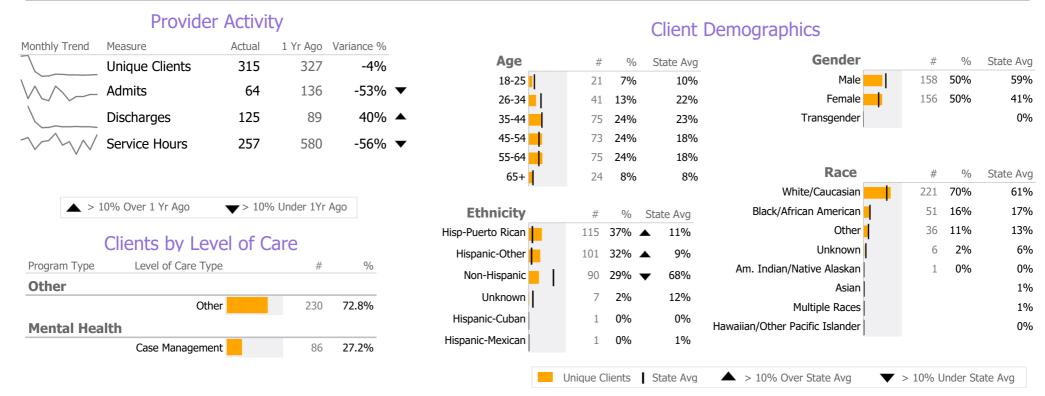
Connecticut Dept of Mental Health and Addiction Services
Provider Quality Dashboard

Reporting Period: July 2021 - June 2022 (Data as of Oct 11, 2022)



Survey Data Not Available

#### **Integrated Primary & BH Care - PIC**

Optimus Health Care-Bennett Behavioral Health

Other - Other - Integrated Primary Care

Connecticut Dept of Mental Health and Addiction Services

Program Quality Dashboard

Program Quality Dashboard

Reporting Period: July 2021 - June 2022 (Data as of Oct 11, 2022)

# **Program Activity**

Measure	Actual	1 Yr Ago	Variance %	
Unique Clients	230	183	26%	•
Admits	61	85	-28%	•
Discharges	40	14	186%	•
Service Hours	246	192	28%	•

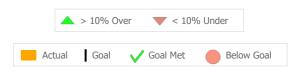
### **Data Submission Quality**

Data Entry	Actual	State Ava
Dala Cilly	ACLUAI	State Avg



Data Submitted to DMHAS by Month

						$\sim$ ,							
	Ju	l Aug	Sep	Oct	Nov	Dec	Jan	Feb	Mar	Apr	May	Jun	% Months Submitted
Admissions													100%
Discharges													92%
Services													100%
	1 or	more Reco	rds Subr	mitted to	DMHAS	5							



<sup>\*</sup> State Avg based on 6 Active Integrated Primary Care Programs

### **Outreach and Engagement Program Inactive**

Optimus Health Care-Bennett Behavioral Health

Mental Health - Case Management - Outreach & Engagement

Connecticut Dept of Mental Health and Addiction Services Program Quality Dashboard

Reporting Period: July 2021 - June 2022 (Data as of Oct 11, 2022)

# **Program Activity**

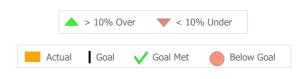
Measure	Actual	1 Yr Ago	Variance %	
Unique Clients	86	144	-40%	•
Admits	3	51	-94%	•
Discharges	85	75	13%	•
Service Hours	11	388	-97%	•

## Service Engagement



Data Submitted to DMHAS by Month





<sup>\*</sup> State Avg based on 50 Active Outreach & Engagement Programs