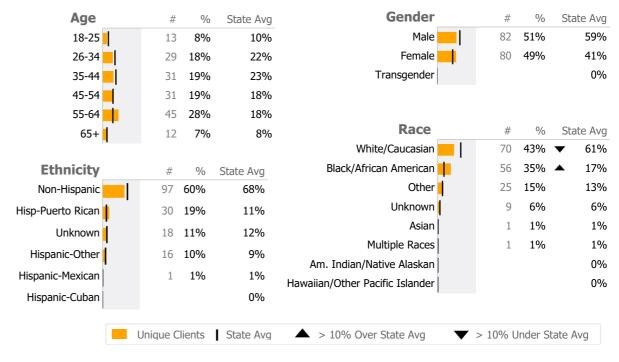
Connecticut Dept of Mental Health and Addiction Services Provider Quality Dashboard

Reporting Period: July 2021 - June 2022 (Data as of Oct 03, 2022)

Provider Activity Actual 1 Yr Ago Variance % Monthly Trend Measure **Unique Clients** 162 133 22% 🔺 Admits 61 26 135% 67 26 158% Discharges Service Hours **-19%** ▼ 2,283 2,828 ▲ > 10% Over 1 Yr Ago > 10% Under 1Yr Ago Clients by Level of Care Program Type Level of Care Type % **Mental Health** Community Support 141 86.5% Addiction 22 Outpatient 13.5%



Client Demographics



370 Beach Road OP -100210

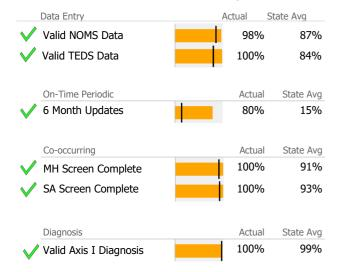
LifeBridge Community Services (formerly FSW Inc) Addiction - Outpatient - Standard Outpatient Connecticut Dept of Mental Health and Addiction Services Program Quality Dashboard

Reporting Period: July 2021 - June 2022 (Data as of Oct 03, 2022)

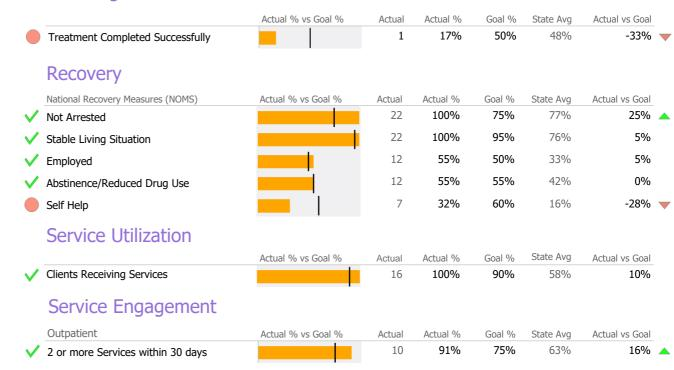
Program Activity

Measure	Actual	1 Yr Ago	Variance %	
Unique Clients	22	17	29%	•
Admits	11	6	83%	•
Discharges	6	6	0%	
Service Hours	333	246	36%	_


Data Submission Quality

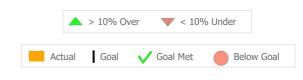


Discharge Outcomes



Data Submitted to DMHAS by Month





^{*} State Avg based on 117 Active Standard Outpatient Programs

Community Supp Prog107280

LifeBridge Community Services (formerly FSW Inc)

Mental Health - Community Support - CSP

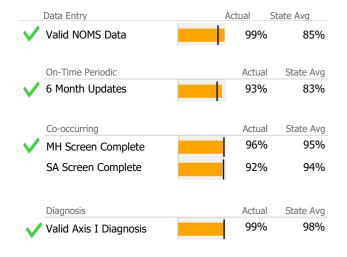
Connecticut Dept of Mental Health and Addiction Services Program Quality Dashboard

Reporting Period: July 2021 - June 2022 (Data as of Oct 03, 2022)

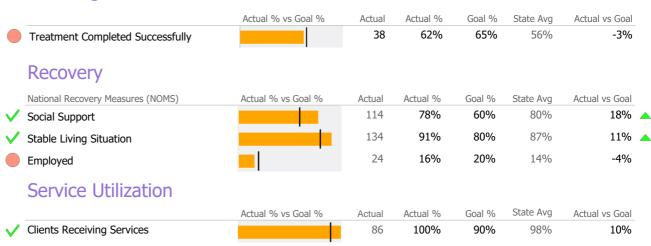
Program Activity

Measure	Actual	1 Yr Ago	Variance %	
Unique Clients	141	116	22%	•
Admits	50	20	150%	•
Discharges	61	20	205%	•
Service Hours	1,950	2,582	-24%	•

Data Submission Quality

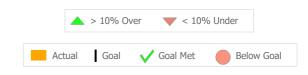


Discharge Outcomes



Data Submitted to DMHAS by Month





^{*} State Avg based on 38 Active CSP Programs