
Connecticut Dept of Mental Health and Addiction Services
Provider Quality Dashboard

Reporting Period: July 2021 - June 2022 (Data as of Oct 03, 2022)



Survey Data Not Available

#### **Riverview Ctr Voc Reh 863270**

John J. Driscoll United Labor Agency Inc.

Addiction - Employment Services - Employment Services

Connecticut Dept of Mental Health and Addiction Services Program Quality Dashboard

Reporting Period: July 2021 - June 2022 (Data as of Oct 03, 2022)

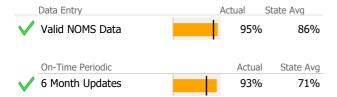
## **Program Activity**

Measure	Actual	1 Yr Ago	Variance %	
Unique Clients	53	87	-39%	•
Admits	26	27	-4%	
Discharges	26	63	-59%	•
Service Hours	149	283	-47%	•

### Recovery

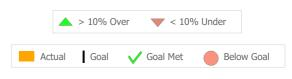
	•							
	National Recovery Measures (NOMS)	Actual % vs Goal %	Actual	Actual %	Goal %	State Avg	Actual vs Goal	
<b>V</b>	Employed		25	47%	35%	35%	12%	<u> </u>
	Service Utilization							
		Actual % vs Goal %	Actual	Actual %	Goal %	State Avg	Actual vs Goal	
	Clients Receiving Services		21	78%	90%	96%	-12%	

#### **Data Submission Quality**



# Data Submitted to DMHAS by Month

	Jı	ıl Aug	Sep	Oct	Nov	Dec	Jan	Feb	Mar	Apr	May	Jun	% Months Submitted
Admissions	s												100%
Discharges	5												17%
Services													67%
	1 or	more Rec	ords Subi	mitted to [	DMHAS								



<sup>\*</sup> State Avg based on 10 Active Employment Services Programs