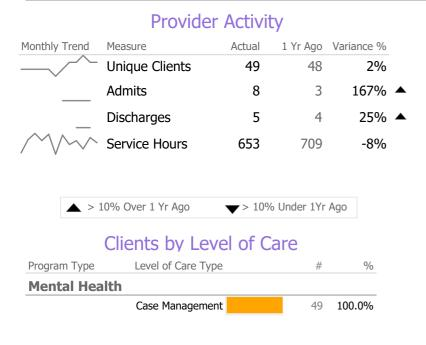
Homes with Hope (formerly Interfaith Housing) Unknown, NA

Connecticut Dept of Mental Health and Addiction Services Provider Quality Dashboard

Reporting Period: July 2021 - June 2022 (Data as of Oct 03, 2022)



Client Demographics

Age	#	%	State Avg	Gender	#	%	State Avg
18-25			10%	Male 🗾	26	53%	59%
26-34	5	10%	▼ 22%	Female	23	47%	41%
35-44 📕	7	14%	23%	Transgender			0%
45-54	15	31%	▲ 18%				
55-64	18	37%	▲ 18%				
65+	4	8%	8%	Race	#	%	State Avg
				White/Caucasian	31	63%	61%
Ethnicity	#	%	State Avg	Black/African American 📕	13	27%	17%
Non-Hispanic	36	73%	68%	Hawaiian/Other Pacific Islander	2	4%	0%
Hisp-Puerto Rican	7	14%	11%	Multiple Races	1	2%	1%
Hispanic-Other	3	6%	9%	Other	1	2%	▼ 13%
Unknown	3	6%	12%	Unknown	1	2%	6%
	5	070		Am. Indian/Native Alaskan			0%
Hispanic-Cuban			0%	Asian			1%
Hispanic-Mexican			1%				
	Unique (Clients	State Avg	▲ > 10% Over State Avg	> 10% L	Inder St	tate Avg

Survey Data Not Available

Next Step Dev Fair St126550

Homes with Hope (formerly Interfaith Housing) Mental Health - Case Management - Supportive Housing – Development Connecticut Dept of Mental Health and Addiction Services

Program Quality Dashboard

Reporting Period: July 2021 - June 2022 (Data as of Oct 03, 2022)

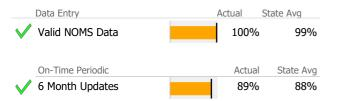
Program Activity

Measure	Actual	1 Yr Ago	Variance %
Unique Clients	12	11	9%
Admits	3	1	200% 🔺
Discharges	1	2	-50% 🔻
Service Hours	73	187	-61% 🔻

Recovery



Data Submission Quality



Data Submitted to DMHAS by Month



	> 10% 0	ver 🔻 < 10	% Under	
Actua	Goal	V Goal Met	Below	Goal

* State Avg based on 65 Active Supportive Housing - Development Programs

Next Step Dev. Hales Court, Westport

Homes with Hope (formerly Interfaith Housing)

Mental Health - Case Management - Supportive Housing - Development

Connecticut Dept of Mental Health and Addiction Services

Program Quality Dashboard

Reporting Period: July 2021 - June 2022 (Data as of Oct 03, 2022)

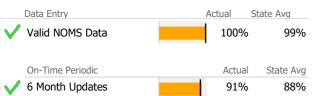
Program Activity

Measure	Actual	1 Yr Ago	Variance %
Unique Clients	11	11	0%
Admits	-	-	
Discharges	-	-	
Service Hours	194	158	23%

Recovery

	/							
	National Recovery Measures (NOMS)	Actual % vs Goal %	Actual	Actual %	Goal %	State Avg	Actual vs Goal	
\checkmark	Stable Living Situation		11	100%	85%	95%	15%	
	Service Utilization							
		Actual % vs Goal %	Actual	Actual %	Goal %	State Avg	Actual vs Goal	
\checkmark	Clients Receiving Services		11	100%	90%	98%	10%	

Data Submission Quality



Data Submitted to DMHAS by Month



		> 10% 0	ver	V < 10 ⁰	% Under	
Act	ual	Goal	\checkmark	Goal Met	Belo	w Goal

* State Avg based on 65 Active Supportive Housing – Development Programs

Next Steps SupportiveHsg126551

Homes with Hope (formerly Interfaith Housing)

Connecticut Dept of Mental Health and Addiction Services

Program Quality Dashboard

Mental Health - Case Management - Supportive Housing – Development

Reporting Period: July 2021 - June 2022 (Data as of Oct 03, 2022)

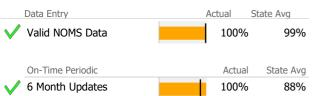
Program Activity

Measure	Actual	1 Yr Ago	Variance %
Unique Clients	6	6	0%
Admits	-	-	
Discharges	1	-	
Service Hours	70	59	18%

Recovery

	,							
	National Recovery Measures (NOMS)	Actual % vs Goal %	Actual	Actual %	Goal %	State Avg	Actual vs Goal	
\checkmark	Stable Living Situation		6	100%	85%	95%	15%	
	Service Utilization							
		Actual % vs Goal %	Actual	Actual %	Goal %	State Avg	Actual vs Goal	
\checkmark	Clients Receiving Services		5	100%	90%	98%	10%	

Data Submission Quality



Data Submitted to DMHAS by Month



	> 10% 0	ver v < 10	% Under	
Actual	Goal	V Goal Met	Belov	v Goal

* State Avg based on 65 Active Supportive Housing – Development Programs

ODFC 0285

Homes with Hope (formerly Interfaith Housing)

Mental Health - Case Management - Supportive Housing – Scattered Site

Connecticut Dept of Mental Health and Addiction Services

Program Quality Dashboard

Reporting Period: July 2021 - June 2022 (Data as of Oct 03, 2022)

Program Activity

Measure	Actual	1 Yr Ago	Variance %
Unique Clients	0		
Admits	-	-	
Discharges	-	-	
Service Hours	-	-	

Recovery

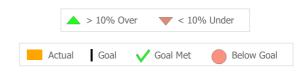
National Recovery Measures (NOMS) Stable Living Situation	Actual % vs Goal %	Actual N/A	Actual % N/A	Goal % 85%	State Avg 87%	Actual vs Goal -85%	•
Service Utilization							
	Actual % vs Goal %	Actual	Actual %	Goal %	State Avg	Actual vs Goal	
Clients Receiving Services		N/A	N/A	90%	97%	N/A	

Data Submission Quality

Data Entry	Actual S	tate Avg
Valid NOMS Data	N/A	96%
On-Time Periodic	Actual	State Avg
6 Month Updates	N/A	85%

Data Submitted to DMHAS by Month

	Jul	Aug	Sep	Oct	Nov	Dec	Jan	Feb	Mar	Apr	May	Jun	% Months Submitted
Admissions													0%
Discharges													0%
1 or more Records Submitted to DMHAS													



* State Avg based on 110 Active Supportive Housing – Scattered Site Programs

Permanent Supportive Housing

Homes with Hope (formerly Interfaith Housing) Mental Health - Case Management - Supportive Housing – Scattered Site Connecticut Dept of Mental Health and Addiction Services

Program Quality Dashboard

Reporting Period: July 2021 - June 2022 (Data as of Oct 03, 2022)

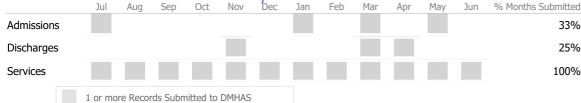
Program Activity

Measure	Actual	1 Yr Ago	Variance %	
Unique Clients	22	20	10%	
Admits	5	2	150% 🔺	
Discharges	3	2	50% 🔺	•
Service Hours	316	305	4%	

Data Submission Quality



Data Submitted to DMHAS by Month



	▲ > 10	% Over	▼ < 10%	Under	
Actu	ial G	oal 🗸	Goal Met	Belo	w Goal

* State Avg based on 110 Active Supportive Housing – Scattered Site Programs

Recovery National Recovery Measures

	National Recovery Measures (NOMS)	Actual % vs Goal %	Actual	Actual %	Goal %	State Avg	Actual vs Goal	
\checkmark	Stable Living Situation		22	96%	85%	87%	11%	
	Service Utilization							
		Actual % vs Goal %	Actual	Actual %	Goal %	State Avg	Actual vs Goal	
\checkmark	Clients Receiving Services		20	100%	90%	97%	10%	

Variances in data may be indicative of operational adjustments related to the pandemic.