74%

✓ Goal Met

80-100%

80%


Under Goal

79%

Reporting Period: July 2021 - June 2022 (Data as of Oct 03, 2022)

Provider Activity





Clients by Level of Care

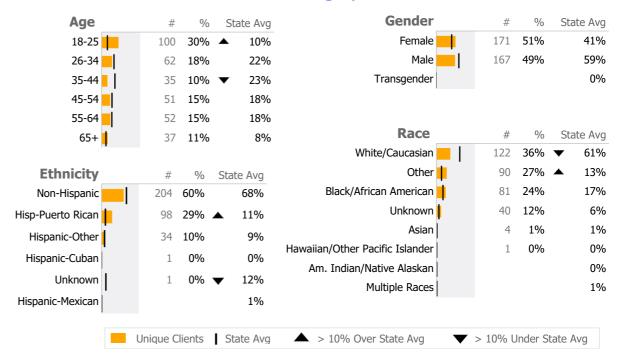
Program Type	Level of Care Type	#	%
Mental Health			
	Outpatient	162	47.1%
	Case Management	88	25.6%
	Other	50	14.5%
	Residential Services	44	12.8%

Consumer Satisfaction Survey (Based on 20 FY21 Surveys) **Ouestion Domain** Satisfied % vs Goal% Satisfied % Goal % State Avg Quality and Appropriateness 100% 80% 93% Respect 100% 80% 91% Access 100% 80% 88% Participation in Treatment 92% 95% 80% General Satisfaction 92% 95% 80% Overall 95% 80% 91% Outcome 95% 80% 83%

Client Demographics

0-80%

Goal %



Recovery

Satisfied %

Eli's Retreat 610242

Hartford Hospital

Mental Health - Residential Services - MH Intensive Res. Rehabilitation

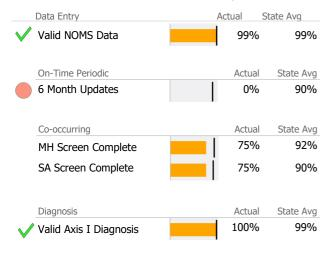
Connecticut Dept of Mental Health and Addiction Services Program Quality Dashboard

Reporting Period: July 2021 - June 2022 (Data as of Oct 03, 2022)

Program Activity

Measure	Actual	1 Yr Ago	Variance %	
Unique Clients	19	15	27%	•
Admits	12	10	20%	•
Discharges	12	8	50%	•
Bed Days	2,024	2,100	-4%	

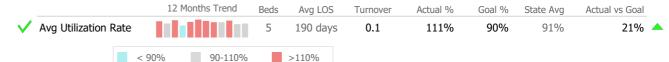
Data Submission Quality



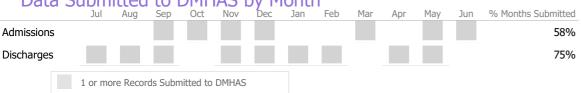
Discharge Outcomes



Bed Utilization



Data Submitted to DMHAS by Month





^{*} State Avg based on 30 Active MH Intensive Res. Rehabilitation Programs

Reporting Period: July 2021 - June 2022 (Data as of Oct 03, 2022)

Program Activity Discharge Outcomes Variance % Actual % Measure Actual 1 Yr Ago Actual % vs Goal % Actual Goal % State Ava Actual vs Goal **Unique Clients** 162 180 -10% Treatment Completed Successfully 8 42% 50% 41% -8% 9 43 Admits **-79% ▼** Recovery Discharges 19 27 -30% National Recovery Measures (NOMS) Actual % vs Goal % Actual Actual % Goal % State Avg Actual vs Goal Service Hours 158 98% 60% 62% 38% 🔺 Social Support 159 98% 95% 73% 3% Stable Living Situation **Data Submission Quality** 33 -10% **Employed** 20% 30% 26% Data Entry Actual State Avg Service Utilization Valid NOMS Data 100% 88% State Avg Actual % vs Goal % Actual Actual % Goal % Actual vs Goal Clients Receiving Services 0 0% 90% 84% N/A 🔻 On-Time Periodic Actual State Avg 6 Month Updates 98% 49% Service Engagement Outpatient Actual % vs Goal % Actual Actual % Goal % State Ava Actual vs Goal Actual State Avg Co-occurring -75% -0% 0 0% 75% 79% 90% 2 or more Services within 30 days MH Screen Complete SA Screen Complete 10% 91% State Avg Diagnosis Actual 100% 98% ✓ Valid Axis I Diagnosis Data Submitted to DMHAS by Month Mar Jun % Months Submitted > 10% Over < 10% Under</p> Admissions 50% Discharges 83% Goal Actual ✓ Goal Met Below Goal 0% Services * State Avg based on 74 Active Standard Outpatient Programs 1 or more Records Submitted to DMHAS

Reporting Period: July 2021 - June 2022 (Data as of Oct 03, 2022)

Program Activity Discharge Outcomes State Avg Actual vs Goal Measure 1 Yr Ago Variance % Actual % vs Goal % Actual Actual % Goal % **Unique Clients** N/A N/A 50% 41% N/A Treatment Completed Successfully Admits Recovery Discharges National Recovery Measures (NOMS) Actual % vs Goal % Actual Actual % Goal % State Avg Actual vs Goal Service Hours N/A N/A 30% 26% -30% **Employed** 60% 62% -60% -N/A N/A Social Support **Data Submission Quality** 95% -95% -Stable Living Situation N/A N/A 73% Data Entry Actual State Avg Service Utilization Valid NOMS Data 88% State Avg Actual % vs Goal % Actual Actual % Goal % Actual vs Goal Clients Receiving Services N/A N/A 90% 84% N/A 🔻 On-Time Periodic Actual State Avg 6 Month Updates N/A 49% Actual State Avg Co-occurring 90% N/A MH Screen Complete SA Screen Complete N/A 91% Data Submitted to DMHAS by Month Nov Mar May % Months Submitted Apr Jun > 10% Over < 10% Under</p> Admissions 0% Discharges 0% ✓ Goal Met Below Goal Goal 1 or more Records Submitted to DMHAS * State Avg based on 74 Active Standard Outpatient Programs

Schizophrenia Rehab. Program

Hartford Hospital

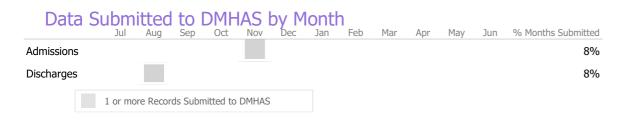
Mental Health - Other - Other

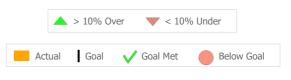
Connecticut Dept of Mental Health and Addiction Services Program Quality Dashboard

Reporting Period: July 2021 - June 2022 (Data as of Oct 03, 2022)

Program Activity

Measure	Actual	1 Yr Ago	Variance %	
Unique Clients	50	49	2%	
Admits	1	3	-67%	•
Discharges	2	-		





1 or more Records Submitted to DMHAS

* State Avg based on 30 Active MH Intensive Res. Rehabilitation Programs

Reporting Period: July 2021 - June 2022 (Data as of Oct 03, 2022)

Program Activity Discharge Outcomes Measure Actual 1 Yr Ago Variance % Actual % vs Goal % Actual Actual % Goal % State Ava Actual vs Goal **Unique Clients** 26 22 18% Treatment Completed Successfully 88% 75% 64% 13% 🔺 9 6 50% 🔺 Admits Actual % vs Goal % Goal % State Avg Actual Actual % Actual vs Goal 8 5 7 Discharges 60% No Re-admit within 30 Days of Discharge 88% 85% 81% 3% **Bed Days** 6.103 5,656 8% Actual % vs Goal % Actual % Goal % State Avg Actual vs Goal Actual Follow-up within 30 Days of Discharge 100% 90% 81% 10% **Data Submission Quality Bed Utilization** Data Entry Actual State Avg Valid NOMS Data 100% 99% 12 Months Trend Avg LOS Turnover Actual % Goal % State Avg Actual vs Goal Avg Utilization Rate 90% 20 798 days 0.3 84% 91% -6% On-Time Periodic Actual State Avg 90-110% >110% 6 Month Updates 92% 90% Co-occurring Actual State Avg 100% 92% MH Screen Complete SA Screen Complete 100% 90% Diagnosis State Avg Actual 100% 99% ✓ Valid Axis I Diagnosis Data Submitted to DMHAS by Month Mar % Months Submitted > 10% Over < 10% Under</p> Admissions 50% Discharges 50% Actual Goal ✓ Goal Met Below Goal

Young Adult Case Management

Hartford Hospital

Mental Health - Case Management - Standard Case Management

Connecticut Dept of Mental Health and Addiction Services Program Quality Dashboard

Reporting Period: July 2021 - June 2022 (Data as of Oct 03, 2022)

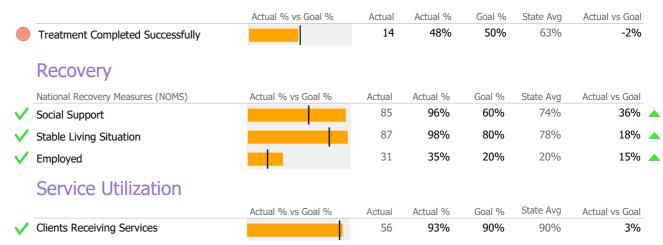
Program Activity

Measure	Actual	1 Yr Ago	Variance %	
Unique Clients	88	67	31%	•
Admits	50	47	6%	
Discharges	29	30	-3%	
Service Hours	148	120	23%	•

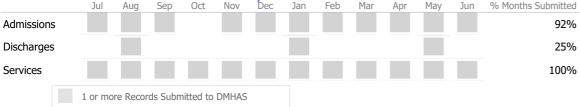
Data Submission Quality

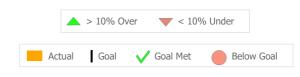
Data Entry	Actual	State Avg
✓ Valid NOMS Data	100%	95%
On-Time Periodic	Actua	State Avg
6 Month Updates	0%	69%

Discharge Outcomes



Data Submitted to DMHAS by Month





^{*} State Avg based on 31 Active Standard Case Management Programs