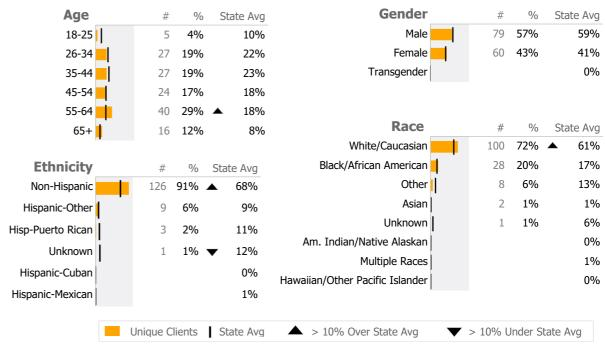
Reporting Period: July 2021 - June 2022 (Data as of Oct 03, 2022)

#### **Provider Activity** Monthly Trend Measure Actual 1 Yr Ago Variance % **Unique Clients** 139 144 -3% Admits 16 28 **-43%** ▼ Discharges 20 22 -9% Service Hours 7% 4,301 4,030 ▲ > 10% Over 1 Yr Ago > 10% Under 1Yr Ago Clients by Level of Care Program Type Level of Care Type % **Mental Health** Case Management 139 100.0%



# Client Demographics



#### Melissa's Project - Region 2 - 524301

Guardian Ad Litem

Mental Health - Case Management - Standard Case Management

Connecticut Dept of Mental Health and Addiction Services Program Quality Dashboard

Reporting Period: July 2021 - June 2022 (Data as of Oct 03, 2022)

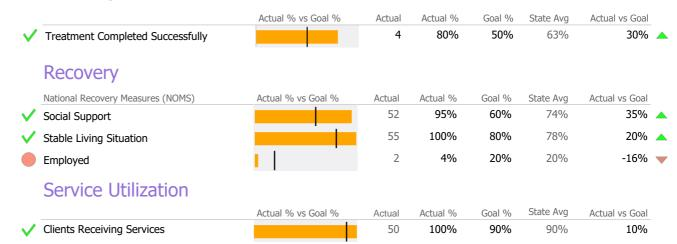
# **Program Activity**

Measure	Actual	1 Yr Ago	Variance %	
Unique Clients	55	58	-5%	
Admits	6	9	-33%	•
Discharges	5	9	-44%	•
Service Hours	1,490	1,712	-13%	•

# **Data Submission Quality**

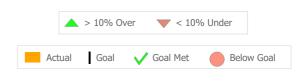


### Discharge Outcomes



#### Data Submitted to DMHAS by Month





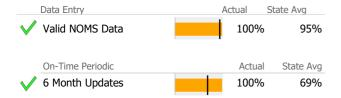
<sup>\*</sup> State Avg based on 31 Active Standard Case Management Programs

Reporting Period: July 2021 - June 2022 (Data as of Oct 03, 2022)

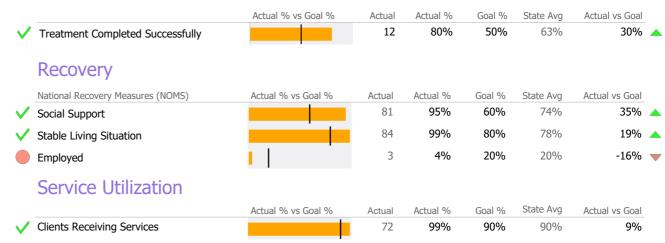
## **Program Activity**

Measure	Actual	1 Yr Ago	Variance %	
Unique Clients	85	87	-2%	
Admits	10	19	-47%	•
Discharges	15	13	15%	•
Service Hours	2,811	2,318	21%	•

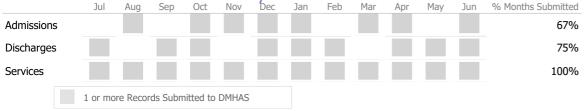
## **Data Submission Quality**



### Discharge Outcomes



Data Submitted to DMHAS by Month





<sup>\*</sup> State Avg based on 31 Active Standard Case Management Programs