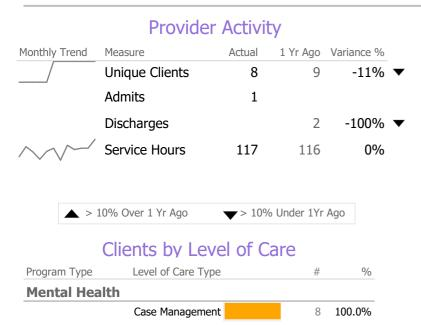
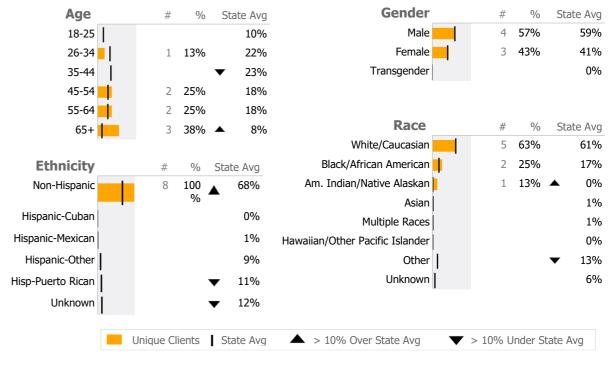
Connecticut Dept of Mental Health and Addiction Services
Provider Quality Dashboard

Reporting Period: July 2021 - June 2022 (Data as of Oct 03, 2022)





# **Client Demographics**



### **BOS 193 Units New London**

Alliance For Living

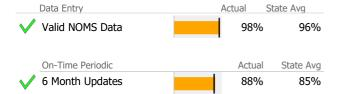
Mental Health - Case Management - Supportive Housing - Scattered Site

Connecticut Dept of Mental Health and Addiction Services Program Quality Dashboard

Reporting Period: July 2021 - June 2022 (Data as of Oct 03, 2022)

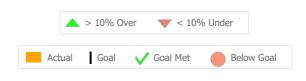
### **Program Activity** Recovery National Recovery Measures (NOMS) Actual % vs Goal % Actual Actual % Goal % State Ava Actual vs Goal Measure 1 Yr Ago Variance % Actual 8 100% 85% 87% 15% Stable Living Situation **Unique Clients** 9 -11% Service Utilization Admits 1 Discharges 2 -100% Actual % vs Goal % Goal % State Avg Actual vs Goal Actual Actual % Clients Receiving Services 8 10% 100% 90% 97% 117 Service Hours 116 0%

## **Data Submission Quality**



### Data Submitted to DMHAS by Month





<sup>\*</sup> State Avg based on 110 Active Supportive Housing – Scattered Site Programs