United Community and Family Services

Norwich, CT

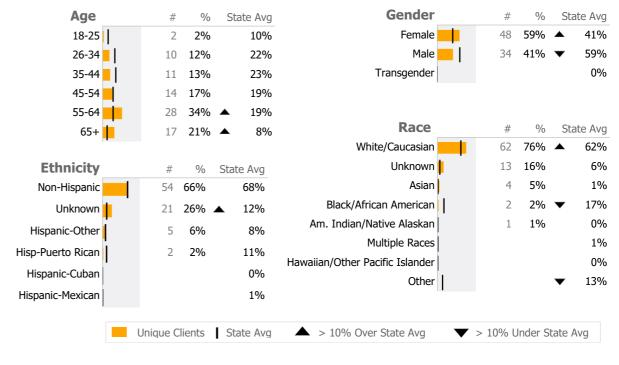
Connecticut Dept of Mental Health and Addiction Services
Provider Quality Dashboard

Reporting Period: July 2021 - March 2022 (Data as of Jun 27, 2022)

Provider Activity Monthly Trend Actual 1 Yr Ago Variance % Measure **Unique Clients** 82 81 1% Admits 27 19 42% Discharges 39 30 30% Service Hours **-12%** ▼ 845 955 ▲ > 10% Over 1 Yr Ago > 10% Under 1Yr Ago Clients by Level of Care Program Type Level of Care Type % Addiction 82 100.0% Outpatient



Client Demographics



Bettors Choice OP Gam 423740

United Community and Family Services

Addiction - Outpatient - Gambling Outpatient

Connecticut Dept of Mental Health and Addiction Services Program Quality Dashboard

Reporting Period: July 2021 - March 2022 (Data as of Jun 27, 2022)

Program Activity

Measure	Actual	1 Yr Ago	Variance %	
Unique Clients	82	81	1%	
Admits	27	19	42%	•
Discharges	39	30	30% 🗸	•
Service Hours	845	955	-12%	•


Data Submission Quality

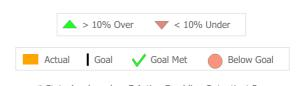
Data Entry		Actual	State Avg
Valid NOMS Data		92%	93%
✓ Valid TEDS Data		13%	24%
On-Time Periodic		Actual	State Avg
6 Month Updates		100%	74%
	•		
Co-occurring		Actua	State Avg
MH Screen Complete		29%	44%
SA Screen Complete		36%	50%
	•		
Diagnosis		Actual	State Avg
✓ Valid Axis I Diagnosis		100%	100%

Discharge Outcomes



Data Submitted to DMHAS by Month





^{*} State Avg based on 7 Active Gambling Outpatient Programs