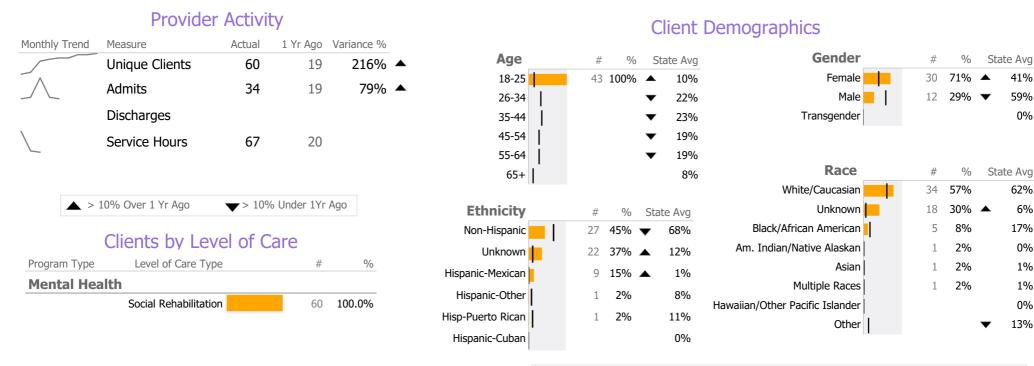
Triangle Community Center Norwalk, CT

Connecticut Dept of Mental Health and Addiction Services Provider Quality Dashboard

Reporting Period: July 2021 - March 2022 (Data as of Jun 27, 2022)



Survey Data Not Available

▲ > 10% Over State Avg

> 10% Under State Avg

Unique Clients State Avg

Variances in data may be indicative of operational adjustments related to the pandemic.

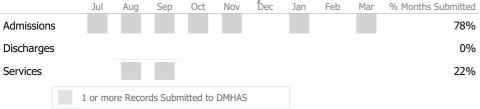
Program Activity

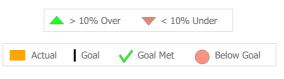
Measure	Actual	1 Yr Ago	Variance %	
Unique Clients	60	19	216%	
Admits	34	19	79%	
Discharges	-	-		
Service Hours	67	20		
Social Rehab/PHP/IOP Days	0	0		

Service Utilization

	Actual % vs Goal %	Actual	Actual %	Goal %	State Avg	Actual vs Goal	
Clients Receiving Services		6	10%	90%	72%	-80%	

Data Submitted to DMHAS by Month





* State Avg based on 34 Active Social Rehabilitation Programs