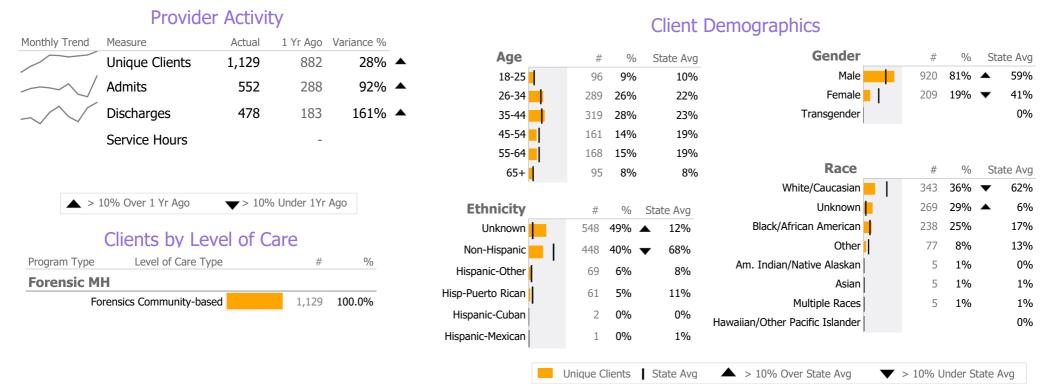
Reporting Period: July 2021 - March 2022 (Data as of Jun 27, 2022)



Survey Data Not Available

OFE - Bridgeport

Office of Forensic Evaluation

Forensic MH - Forensics Community-based - Office of Forensic Evaluation

Connecticut Dept of Mental Health and Addiction Services Program Quality Dashboard

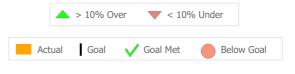
Reporting Period: July 2021 - March 2022 (Data as of Jun 27, 2022)

Program Activity

Measure	Actual	1 Yr Ago	Variance %	
Unique Clients	196	141	39%	•
Admits	172	84	105%	•
Discharges	126	78	62%	•

Data Submitted to DMHAS by Month


Data	Jul	Aug	Sep	Oct	Nov	Dec	Jan	Feb	Mar	% Months Submitted
Admissions										100%
Discharges										100%
	1 or mo	ore Record	ds Sub	mitted t	o DMHAS	5				

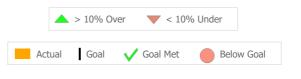


^{*} State Avg based on 10 Active Office of Forensic Evaluation Programs

Reporting Period: July 2021 - March 2022 (Data as of Jun 27, 2022)

Measure	Actual	1 Yr Ago	Variance %	
Unique Clients	10	6	67%	•
Admits	10	3	233%	•
Discharges	9	3	200%	•





^{*} State Avg based on 10 Active Office of Forensic Evaluation Programs

OFE - Bridgeport3

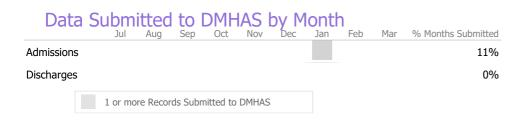
Office of Forensic Evaluation

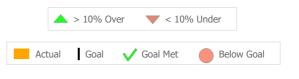
Forensic MH - Forensics Community-based - Office of Forensic Evaluation

Connecticut Dept of Mental Health and Addiction Services Program Quality Dashboard

Reporting Period: July 2021 - March 2022 (Data as of Jun 27, 2022)

Measure	Actual	1 Yr Ago	Variance %
Unique Clients	1		
Admits	1	-	
Discharges	-	-	





^{*} State Avg based on 10 Active Office of Forensic Evaluation Programs

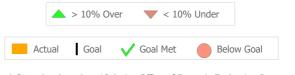
Reporting Period: July 2021 - March 2022 (Data as of Jun 27, 2022)

Program Activity

Measure	Actual	1 Yr Ago	Variance %	
Unique Clients	309	218	42%	•
Admits	121	78	55%	•
Discharges	116	39	197%	•

Data Submitted to DMHAS by Month

Data	Jubi	IIICCCG				$\boldsymbol{\omega}$	10110			
	Ju	Aug	Sep	Oct	Nov	Dec	Jan	Feb	Mar	% Months Submitted
Admissions										100%
Discharges										89%
	1 or	more Recor	ds Sub	mitted t	o DMHA	S				



^{*} State Avg based on 10 Active Office of Forensic Evaluation Programs

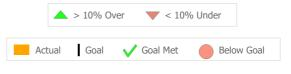
Reporting Period: July 2021 - March 2022 (Data as of Jun 27, 2022)

Program Activity

Measure	Actual	1 Yr Ago	Variance %	
Unique Clients	15	7	114%	•
Admits	10	2	400%	•
Discharges	5	2	150%	•

Data Submitted to DMHAS by Month Feb Mar

% Months Submitted Admissions 56% Discharges 33% 1 or more Records Submitted to DMHAS



^{*} State Avg based on 10 Active Office of Forensic Evaluation Programs

OFE - Hartford3

Office of Forensic Evaluation

Forensic MH - Forensics Community-based - Office of Forensic Evaluation

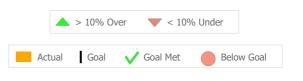
Connecticut Dept of Mental Health and Addiction Services Program Quality Dashboard

Reporting Period: July 2021 - March 2022 (Data as of Jun 27, 2022)

Program Activity

Measure	Actual	1 Yr Ago	Variance %
Unique Clients	2	2	0%
Admits	-	-	
Discharges	-	-	

Data Submitted to DMHAS by Month Jul Aug Sep Oct Nov Dec Jan Feb Mar % Months Submitted Admissions Discharges 1 or more Records Submitted to DMHAS



^{*} State Avg based on 10 Active Office of Forensic Evaluation Programs

Reporting Period: July 2021 - March 2022 (Data as of Jun 27, 2022)

Program Activity

Measure	Actual	1 Yr Ago	Variance %	
Unique Clients	502	453	11%	•
Admits	107	61	75%	•
Discharges	107	54	98%	•


Data Submitted to DMHAS by Month

Jul Aug Sep Oct Nov Dec Jan Feb Mar % Months Submitted

Admissions

Discharges

1 or more Records Submitted to DMHAS



^{*} State Avg based on 10 Active Office of Forensic Evaluation Programs

OFE - New Haven2

Office of Forensic Evaluation

Forensic MH - Forensics Community-based - Office of Forensic Evaluation

Connecticut Dept of Mental Health and Addiction Services Program Quality Dashboard

Reporting Period: July 2021 - March 2022 (Data as of Jun 27, 2022)

Measure	Actual	1 Yr Ago	Variance %
Unique Clients	0		
Admits	-	-	
Discharges	-	-	



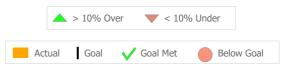


^{*} State Avg based on 10 Active Office of Forensic Evaluation Programs

Reporting Period: July 2021 - March 2022 (Data as of Jun 27, 2022)

Measure	Actual	1 Yr Ago	Variance %	
Unique Clients	145	79	84%	•
Admits	128	57	125%	•
Discharges	111	6	1750%	•

Data	Subm	itted	to I	DMH	AS I	оу М	onth	1		
	Jul	Aug	Sep	Oct	Nov	Dec	Jan	Feb	Mar	% Months Submitted
Admissions										100%
Discharges										100%
	1 or mo	re Recor	ds Subn	nitted to	DMHAS					




^{*} State Avg based on 10 Active Office of Forensic Evaluation Programs

Reporting Period: July 2021 - March 2022 (Data as of Jun 27, 2022)

Measure	Actual	1 Yr Ago	Variance %
Unique Clients	2	2	0%
Admits	2	2	0%
Discharges	2	-	





^{*} State Avg based on 10 Active Office of Forensic Evaluation Programs

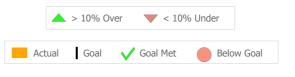
Forensic MH - Forensics Community-based - Office of Forensic Evaluation

Connecticut Dept of Mental Health and Addiction Services Program Quality Dashboard

Reporting Period: July 2021 - March 2022 (Data as of Jun 27, 2022)

Measure	Actual	1 Yr Ago	Variance %
Unique Clients	1		
Admits	1	-	
Discharges	1	-	





^{*} State Avg based on 10 Active Office of Forensic Evaluation Programs