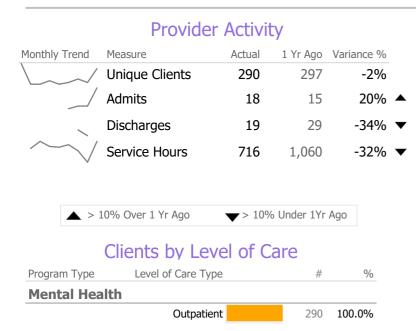
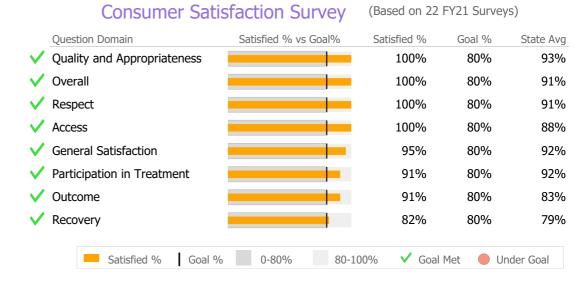
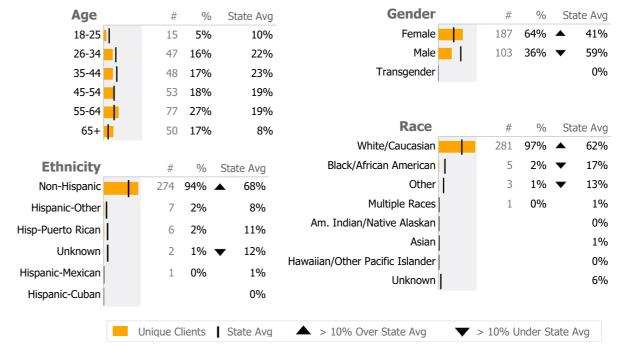
Reporting Period: July 2021 - March 2022 (Data as of Jun 27, 2022)





Client Demographics



23 Poplar St. OP Clin 515-210

New Milford Hospital

Mental Health - Outpatient - Standard Outpatient

1 or more Records Submitted to DMHAS

Connecticut Dept of Mental Health and Addiction Services Program Quality Dashboard

Reporting Period: July 2021 - March 2022 (Data as of Jun 27, 2022)

Program Activity Discharge Outcomes Measure Actual % vs Goal % Actual % Goal % Actual vs Goal Actual 1 Yr Ago Variance % Actual State Avg **Unique Clients** 290 297 -2% 3 16% 50% 41% -34% Treatment Completed Successfully Admits 18 15 20% Recovery Discharges 19 29 -34% **T** National Recovery Measures (NOMS) Actual % vs Goal % Actual % Goal % State Avg Actual vs Goal Actual Service Hours 716 1,060 -32% 283 98% 60% 61% 38% 🔺 Social Support **Employed** 139 48% 30% 25% 18% **Data Submission Quality** 285 98% 95% 72% 3% Stable Living Situation Data Entry State Avg Actual Service Utilization Valid NOMS Data 100% 88% State Avg Actual % vs Goal % Actual % Actual vs Goal Actual Goal % Clients Receiving Services 198 73% 90% 82% -17% On-Time Periodic State Avg Actual 0% 6 Month Updates 53% Service Engagement Outpatient Actual % vs Goal % Actual % Goal % State Avg Actual vs Goal Co-occurring State Avg Actual Actual 5 28% 75% 78% -47% MH Screen Complete 100% 90% 2 or more Services within 30 days SA Screen Complete 100% 90% Diagnosis Actual State Avg 100% 98% Valid Axis I Diagnosis Data Submitted to DMHAS by Month Sep Nov % Months Submitted Mar Feb > 10% Over < 10% Under</p> Admissions 67% Discharges 44% ✓ Goal Met Goal Below Goal Services 89% * State Avg based on 74 Active Standard Outpatient Programs